1st GRADE T20 CHAMPIONS



BANKSTOWN DISTRICT CRICKET CLUB INCORPORATED

SEVENTIETH ANNUAL REPORT 2020/21





BankstownSports



CONTENTS

Bankstown District Cricket Club Incorporated Premiership Teams Service Roll / 1st Grade Scorers **Annual General Meeting President's Report** ••• **Secretary's Report Uganda Community Project** ••• **All Abilities Cricket Program** 16 **Obituaries** ••• **Club Grounds and Facilities** 20 Bankstown Sports Club Player of the Year 1st Grade 28 2nd Grade 34 **3rd Grade** 38 4th Grade ••• **5th Grade** 46 **Poidevin-Gray** ••• 50 **Green Shield** 54 Women's Cricket 62 1st Grade caps **Player's Statistics** 64 **Honour Board** 66 **Annual Reports** ••• 67 **Representative Players** 69 Club statistics and records ••• **Premiership Positions** 86

Media Coverage

<< CLICK ON THE PAGE NUMBER TO GO TO THAT PAGE

BDCC images throughout this Annual Report taken by:

- David Clifton
- Mike Simpson
- Gamini Perera
- Marty Klumpp
 - Ian Bird

BANKSTOWN DISTRICT CRICKET CLUB INCORPORATED

OFFICE BEARERS

Patrons

John Murray OAM Daryl Melham AM

President

Scott Grant

Senior Vice Presidents

Reza Bilimoria and Darryn Bull

Vice Presidents

The Directors of Bankstown District Sports Club

Life Members

J H Fitzpatrick OAM (dec.), H Toohey (dec.), J L Lewis (dec.), S F Boddy (dec.), M Lilienthal OAM (dec.), L Theobald (dec.), J Theobald, N Murray (dec.), A Taylor (dec.), R Amson (dec.), A Amson (dec.), B Urry (dec.), Mrs M Boddy (dec.), W Silas (dec.), D Bourne (dec.), J Bull, I Gorman (dec.), L Pascoe, MC Stephenson, J Dunn, R J (Bob) Bower (dec.), K Ferris, K Scully, J Scully (dec.), G Crowfoot, M Klumpp OAM, S Small, B Freedman OAM, E Dignam, D Freedman, W Holdsworth, S Waugh AM, M Waugh OAM, I Gill, M Grant PSM, S Thompson, G Spotswood, M Dignam, R Freedman (dec.), D Bull, D Magee, S Grant, K Hall, L Roworth, P Kelly, D Clifton

Honorary Secretary

M H Klumpp OAM

Assistant Secretary

B Freedman OAM

Treasurer

M Smith-Grant

Assistant Treasurers

E Dignam and M Dignam

Delegate to the New South Wales Cricket Association

B Freedman OAM

Delegates to the Sydney Cricket Association

B Freedman OAM and R Bilimoria

Management Committee

Scott Grant, Meegan Smith-Grant, Linsey Roworth, Mark Grant, Martin Klumpp OAM, Eris Dignam, Brian Freedman, David Clifton, Rob Smith (BSWCC), Phil Kelly, Geoff Price, Reza Bilimoria, Darryn Bull, Suresh Weerasingham, Kash Patel, Gus Fernando (BSWCC), Andrew Divan (BDCA), Iain Ridley, Chris Ridley, Jehan Bilimoria, Troy Freeman

Cricket Operations Committee

M Grant PSM, P Kelly, G Crowfoot, L Roworth, C Ridley, I Ridley, J Bilimoria

Selection Committee

Dean Magee (Chair) D Solway, T Clark, A Kouventaris, J Bilimoria, T Ramage

Publicity Officer

M Stephenson (with support from P Kelly and D Clifton)

Webmaster D Clifton

Instagram and social media R Patel

Honorary Solicitor

K J Scully of Scully Lawyers

Auditors

Bentleys NSW Audit Pty Ltd

SUCCESSFUL CLUBS Club Championship

"Sydney Smith" Cup
Northern District
Spirit of Cricket
Northern District

PREMIERS

First Grade - Belvidere Cup
Sydney
First Grade - Limited Overs
Randwick Petersham
First Grade - Twenty20 Cup
Bankstown
Second Grade Manly Warringah
Third Grade Northern District
Fourth Grade Sutherland
Fifth Grade Northern District
Poidevin-Gray Gordon
AW Green Northern District

CAPTAINS

To the following gentlemen, your Committee extends the Club's appreciation for the sincere and dedicated manner in which you handled your respective teams.

First Grade Daniel Solway and Nathan McAndrew Second Grade Tony Clark Third Grade Alex Kouventaris Fourth Grade Jehan Bilimoria Fifth Grade Tom Ramage Poidevin-Gray Liam Marshall AW Green Manoj Weerasingham

PREMIERSHIP TEAMS



_				
	Twenty20 Kingsgrove Sports Cup Winners	2020-2021	Third Grade Premiers	1989–1990
	Club Championship Winners	2019-2020	Poidevin Gray Premiers	1989–1990
	Second Grade Premiers	2019-2020	AW Green Shield Premiers	1988–1989
	First Grade Premiers - Belvidere Cup	2015-2016	Club Championship Winners	1987–1988
	First Grade Premiers - Limited Overs	2015-2016	First Grade Premiers	1987–1988
	First Grade Premiers - Limited Overs	2014-2015	AW Green Shield Premiers	1982–1983
	AW Green Shield Premiers and State Champions	2014-2015	Third Grade Premiers	1978–1979
	AW Green Shield Premiers	2013-2014	Fifth Grade Premiers	1976–1977
	and State Champions	2013-2014	Second Grade Premiers	1974–1975
	Poidevin-Gray Premiers		Fourth Grade Premiers	1971–1972
	AW Green Shield Premiers	2010–2011	AW Green Shield (Joint Premiers)	1969–1970
	AW Green Shield Premiers	2009–2010	Club Championship Winners	1966-1967
	Poidevin Gray Premiers	2008-2009	Third Grade Premiers	1966–1967
	First Grade Premiers - Belvidere Cup	2006-2007	Shires 'C' Division Premiers	1966–1967
	First Grade Premiers - Limited Overs	2006-2007	AW Green Shield	1965–1966
	Club Champions	2003–2004	AW Green Shield	1964–1965
	AW Green Shield Premiers	2003-2004	AW Green Shield	1962–1963
	AW Green Shield Premiers	2002-2003	Second Grade Premiers	1961–1962
	First Grade Premiers	1999–2000	Fourth Grade Premiers	1961–1962
	AW Green Shield Premiers	1999–2000	Second Grade Premiers	1960–1961
	AW Green Shield Premiers	1998–1999	Poidevin Gray Premiers	1960–1961
	Second Grade Premiers	1997–1998	Club Championship Winners	1958–1959
	Foster's Light Ice Cup Premiers	1997–1998	First Grade Premiers	1958–1959
	Diamond Draft Cup - Limited Overs	1995–1996	Second Grade Premiers	1957–1958
	First Grade Premiers	1994–1995	Poidevin Gray Premiers	1953–1954
	First Grade Premiers	1993-1994	Third Grade Premiers	1952–1953
	AW Green Shield Premiers	1990–1991	mind Grade Fremers	1/34-1/33

SERVICE ROLL

YEAR	PRESIDENT	HONORARY SECRETARY	HONORARY TREASURER
1951-1955	H Toohey	J H Fitzpatrick	S Swane
1955-1956	R Sloane (resigned 8/12/55) J L Lewis (elected 13/12/55)	A C McKeon (resigned 6/12/55) S F Boddy (elected 9/12/55)	N W Wright
1956-1961	J L Lewis	S F Boddy	N W Wright
1961-1970	J L Lewis	S F Boddy	N L Murray
1970-1972	J L Lewis	S F Boddy	D P Bourne
1972-1973	J L Lewis	TT Radanovic	D P Bourne
1973-1975	S F Boddy	F G Cicutto	D P Bourne
1975-1977	S F Boddy	J F Mackinnon	D P Bourne
1977-1979	S F Boddy	R J Bower	D P Bourne
1979-1982	J Bull	R J Bower	D P Bourne
1982-1986	B F Freedman	R J Bower	D P Bourne
1986-1989	B F Freedman	M H Klumpp	D P Bourne
1989-2006	B F Freedman	M H Klumpp	E Dignam
2006-2017	S A Grant	M H Klumpp	E Dignam
2017-2020	S A Grant	M H Klumpp	M Smith-Grant (E & M Dignam Assnt.)
2020-2021	S A Grant	M H Klumpp	M Smith-Grant

1ST GRADE SCORERS

SEASON/S	SCORER		YEARS
1951/52	Muriel Graham		1
1952/53-1955/56	Ralph Sloane		4
1956/57-1958/59	John Smith		3
1959/60-1965/66	Laurel Boddy (Kirton)		7
1966/67-1974/75	James Doherty		9
1975/76-2003/04	Arthur Couper		29
2004/05-2010/11	Sherrol Gane		7
2011/12-	Geoff Price		10
		TOTAL	70



ANNUAL GENERAL MEETING

Notice is hereby given that the 70th Annual General Meeting of the Bankstown District Cricket Club Inc. will be held in the Stephen and Mark Waugh Pavilion, Bankstown Memorial Oval, Chapel Road South, Bankstown, on Saturday 31st July 2020 at 10.30am. You are most cordially invited to attend.

BUSINESS

- 1. Confirmation of the minutes of the 69th Annual General Meeting.
- 2. To consider the 70th Annual Report and Financial Statement from the Management Committee.
- 3. Presentations
- 4. To consider any recommendations tabled by the Management Committee.
- 5. Election of Office Bearers for Season 2021/2022
 - Patrons
 - President
 - Honorary Secretary
 - Honorary Assistant Secretary
 - Honorary Treasurer
 - Delegate to SCA
 - Delegate to NSWCA
 - Honorary Auditor
 - Management Committee (up to 12 members)
- 6. General Business and to transact any other business brought forward in conformity with the Rules and By-Laws of the Club.

Nominations for Office Bearers must be in writing and received by the Secretary seven days before the Annual General Meeting.

M H Klumpp - Honorary Secretary

67 Thomas Street Picnic Point 2213

Phone 0417 257 984

Email: mklumpp@bigpond.net.au



PRESIDENT'S REPORT



Scott Grant

For our club, the 2020/21 season promised a lot with a playing group consisting of a strong mix of young exciting talent and experienced players all supported by a well-established coaching program that we know delivers opportunity for success. When the season wrapped up we had an outstanding win in the Kingsgrove Sports T20 Cup and we finished in the top half of the table in 1's, 2's and 3s.

There is much to be celebrated at Bankstown and it isn't always a trophy but rather a consistent sense of purpose and belonging for all that pass through the gates. One of the highlights for the year was the ongoing enthusiasm at training and the spirit in which games were played. The Bulldog fighting spirit, the community involvement, the extensive network of volunteers and the authenticity in which we open our arms and welcome everyone are all great examples of our "community spirit".

The 2020/21 season was a season like no other as we collectively grappled with the impact of the global Pandemic. Whilst we staggered the start of the season, varied fixtures and implemented a range of COVID safe measures, the cricket continued throughout the summer without incident and that's a credit to all players, officials and the SCA and CNSW for their strong leadership and guidance in managing the competition.

I would like to thank Canterbury Bankstown City Council for their enduring support and indeed we are fortunate to have access to incredible grounds that are always superbly presented. In fact our grounds are the standard by which others are measured, of which we are all exceedingly proud.

I would like to thank the Bankstown Sports Club, long term sponsors and great friends of cricket and the broader community. In my view the Sports Club is the best of the best, an organisation of great drive, integrity and compassion. I feel our partnership has endured for so many years because of common values and a "can do" attitude that just finds a way.

Further work was completed in 2020/21 to garner support and funding for our latest building project and we thank everyone involved across the club for their backing and effort in developing the vision. With the necessary financial planning comprising grants,

donations, general fundraising, sponsorships and the support of council and key Cricket stakeholders I hope the facility enhancements can be realised soon.

I would also like to give thanks to all that contributed to the successful running of the club – the various committee members, selectors, captains, in fact all volunteers who contributed in so many ways – we couldn't exist without your support & involvement.

I hope you enjoy the Annual Report - another outstanding production by the genius of David Clifton and Marty Klumpp.

Cheers,

Scott Grant – President BDCC

HONORARY SECRETARY'S REPORT

I have pleasure in presenting the Club's 70th Annual Report. Highlights of our 2020/21 season were:

 Maintaining a sense of humour, personal and group resilience as we managed our way through a Coronavirus affected 2020 offseason and pre-season. The challenges included delayed A W Green Shield trials, split grade trials timetables and delayed competition start dates and changed match formats for 3rd, 4th and 5th grades.



Marty Klumpp

- Winning the 'Kingsgrove Sports T20 Trophy' following several near misses in recent seasons.
- 2nd Grade (5th) and 3rd Grade (4th) reaching the finals qualifying series.
- Hosting Sheffield Shield and Marsh Cup (Final) matches at Memorial Oval.
- Hosting the NSW Women's Premier Cricket final at Memorial Oval.
- Securing a major financial commitment from Bankstown Sports Club for the Memorial Oval Masterplan project. This will see BSC match other project funding \$ for \$ to a maximum of \$1.5m over three years. We also secured Cricket NSW's support via an application for a Cricket Australia Infrastructure Grant (April 2021) and CB City Council's support to lodge a Greater Cities Sports Facility Fund submission (July 2021).

The Club's coaching team was led by former 1st Grade Captain and Life Member Gary Crowfoot. Gary was supported by James Bourne, Michael Polson and Aaron Bird. Nic Carruthers and Chris Ridley coached the Poidevin Gray Shield and AW Green Shield sides respectively. Gary's enthusiasm for his role and the Club in general is amazing. He literally lives and breathes this Club 24/7; there is no more committed and passionate Bulldog than Gary Crowfoot. Gary has orchestrated a major change to the Coaching Team for 2021/22. One of our favourite sons, former Australia A, NSW and Bankstown batsman Corey Richards, is taking on the Head Coach role. In Gary's own words "I felt the time was right for a new face in the sheds; someone to

inject new ideas and give the boys different perspectives". In truth, Gary has been lobbying Corey to "come home" for a few years. Gary will remain part of the coaching team, providing specialist batting coaching and supporting our Junior Bulldogs Academy and Women's cricket needs. James Bourne announced at our end of season function that family and work pressures will mean he needs to take a back step from coaching for a few years; the resulting standing ovation said it all; James is much admired and appreciated and we can't wait for him to be back in the kennel in any capacity.

Life Member Dean Magee again performed the role of Chairman of Selectors with 100% commitment amid the uncertainty (chaos) caused by COVID. With split trials timetables, lower grades only playing LO formats until Christmas, challenges with player availability, sudden lockdowns (e.g., Northern Beaches cluster), the challenges seemed to compound every week. But Dean always remained focussed and levelheaded to ensure we got the best 11 on the paddock in every grade, every match. Huge thanks Deano; a great effort under trying circumstances that would have left many flailing.

Whether scoring, lifting wicket covers or providing afternoon teas, we value every contribution from our volunteers. There are however some people who go way 'above and beyond', making exceptional contributions to ensure our club continues to function as efficiently as possible...

Scott Grant

Scott will hand over the reins at our AGM in July following a highly successful 15-year stint as President. During this time Scott has developed us into a more professional club, establishing strategies, policies and procedures that are recognised as a benchmark for Premier Clubs nationally. This work was recognised when BDCC won the inaugural Cricket Australia 'Premier Cricket Club of the Year Award' in 2016-17. Scott isn't just a big picture person; he has a great capacity for hard work, never walks past a broom without picking it up and putting it to work and through that example, encourages others to do the same.

Perhaps Scott's biggest legacy will be the enduring relationships he's established with our major sponsors. Whether it's Canterbury Bankstown City Council, Bankstown Sports Club, Revesby Worker's Club or the different levels of cricket administration, these relationships have been crucial to past successes and will underpin our future development as a club.

To steal a line that's popular at present "how good is it to..."

- have played your junior cricket in the BDCA (with the South Bankstown Club)
- have played AW Green Shield for Bankstown DCC and captained the winning side in 1982-83
- have captained NSW Under 16 in 1983-84
- have represented NSW Schoolboys at Cricket, Soccer and Rugby Union in the same year
- have won a 1st Grade Premiership with the Bulldogs, scoring a match winning century in the final
- be awarded the Benaud Medal as 'Player of the Belvidere Cup Final'
- serve as a Committeeman for over two decades
- lead the club as President for one and a half decades
- drive change in a way that unites not divides your fellow volunteers
- enjoy a successful business career including earning an MBA and...

Thanks Shrub.

A SPORT FOR ALL TO BRALL TO BRALL

Meegan Grant

Meegan was a huge support in ensuring we provided lunches and afternoon teas in a COVIDSAFE manner. She designed a process to provide individual meals; bought the food, packed the food and served the food. Pretty much every match day during season 2020–21. In between times, she worked a full-time job and acted as Club Treasurer! A gem.

Eris and Margaret Dignam

Margaret and Eris continued their tradition of selfless support for the Club from canteen duty, practice co-ordination, club uniforms and assisting with banking. Eris was his usual busy self, always doublechecking details to ensure things don't are done right and on time. Margaret was a tower of strength during the representative matches when her calm manner and capacity for hard work kept the hungry and thirsty customers moving at the front of the canteen queue.

Brian Freedman

Brian finalised another successful Uganda container load of equipment in January; this project literally has a life of its own these days but it's also fair to say Brian remains the inspiration for its success. Brian was a huge help during the COVID affected pre-season, always on hand to open the indoor centre when training sessions had to be split across different timetables due to number restrictions. He singlehandily managed the set-up of the 4-day Sheffield Shield match in March and pretty much slept at the ground for a week to enable the bumpin for the Marsh Cup final that was staged at short notice in the 'unusual' April timeslot. Admired from the upper echelons of the game's administration to local junior associations, women's cricket, umpires etc, Brian remains our moral compass, our keeper of traditions, our hardest worker... the best of the best.

David Clifton

David is an amazing volunteer. His photography, social media posts and live streaming are of themselves a huge effort but, just for good measure, David also manages our successful Disability Cricket program. This is our 70th Annual Report; it is the 16th in succession that David has produced and there's no doubt it remains the gold standard across premier cricket clubs and indeed amateur sporting clubs nationally.

Geoff Price

Pricey completed his 10th season as 1st Grade scorer, helped Eris with practice co-ordination and Brian with Uganda collections and packing. Thanks Geoff, we appreciate everything you do to support the Club. Thanks also to Michelle Price for helping in the canteen, especially for major matches when things can get 'crazy busy'.

SPONSORS and SUPPORTERS

Bankstown Sports Club suffered a severe hit to trade in 2020 caused by COVID related closures but through the tireless efforts of staff all levels, operations have rebounded well. We thank Chairman John Murray and CEO Mark Condi and his management team for their on-going support. BSC continues to support local charities and its 46 sporting clubs. We are always grateful for the guidance we get from Marie Kanaan and Shannon Harley from the Community and Sport team.

APPRECIATIONS

BDCC Patrons Daryl Melham AM and John Murray OAM

Mayor Khal Asfour and all Councillors at CB City Council

Jason Clare MP, Member for Blaxland

Tania Mihailuk MP,
Member for Bankstown for
your enthusiastic support for
our club and our community.
Tania's recommendation
helped BDCC to secure two
NSW Government Local
Sports Grants - \$14k for a
shade shelter at Grahame
Thomas Oval and \$5k for a
FLICX portable wicket; much
appreciated.

President Daryl Melham and the Directors of Revesby Workers' Club; thank you for your on-going support. We look forward to working together to do good things for our community.

Matthew Stewart General Manager Canterbury Bankstown City Council

Graeme Beattie, Director Community Services, CB City for advice on operational matters and future planning

Andrew Smithwick, Manager City Plan, James Coorey Manager Customer Experience and Recreation and Sean Mooney Team Leader Urban Policy and Planning at CB City for your valuable guidance and support for the Memorial Oval Masterplan project.

Ryan Borg, Jessica Atoui and Madison Mooney from CB City for your support and assistance with facilities bookings and general recreation and sports administration matters.

Pat Towle and the team of electricians who maintain the digital screen at Memorial Oval. Your prompt and courteous support is always appreciated.

Dean Magee our hardworking Chairman of Selectors.

New South Wales Cricket Umpires and Scorers Association headed by Darren Goodger and Troy Penman and Bede Sajowitz

Bankstown District Cricket Association. Sincere thanks to President Peter O'Shea and Secretary Dianne Ford and all executive members.

Andrew Divan, BDCA
Junior President is working
tirelessly to grow the number of
kids playing the game through
better social media, co-operation
between clubs and take up of
CNSW Master Blaster type
programs. Andrew is also a
strong advocate of the Bulldogs
Pups Program that develops
representative level players and
is working closely with Gary
Crowfoot to add a professional
edge to the work we do in the

area. **Darren McLean** also works tirelessly in this area and is a big support for Andrew. Darren is also one of the key coaches in our Disability Cricket program.

Nick Carruthers for your support of our Poidevin-Gray Shield team.

Chris Ridley our AW Green Shield coach.

Suresh Weerasingham, our AW Green Shield Manager.

PG Manager Shane Cormack for a cracking job with the young lads.

Mike Simpson for snapping great photos and match videos that we used in the TORCH newspaper, our social media platforms and in this report.

Kash Patel for your enthusiastic support across a range of areas including My Cricket administration, scoring of matches, co-ordinating training sessions etc.

David Debono, Gamini Perera, Ron Heward and Suresh Weerasinngham for your efforts with E-scoring and general help to Team Captains.

Cassidy Brady for regular help with canteen and at social events.

Kirstie Cordingly for assistance with canteen during representative duties (and of course the fantastic work you do supporting administration and fundraising for the Bankstown Sports Junior CC). **Troy Freeman f**or jumping in and sorting odd jobs as they crop up; 'Mr Fix It' and his toolbox of tricks is much appreciated.

Rohin Patel for your efforts to lift the quality of our Instagram account; the quantity and quality of content last season was a huge leap forward; thanks heaps for this. Thanks also to Niran Wijewardene for the assistance you provided with developing special content for the Team of the Decade Instagram series.

Lee Germon CEO of Cricket NSW.

Teale Blessington, State
Infrastructure Manager
Cricket NSW for your
assistance with the development
of grant applications for the
Memorial Oval Masterplan
project.

Roy Formica, Premier Cricket Manager, CNSW

Daryl Shortland
Development Officer
Canterbury Bankstown at
CNSW with whom we have a
great relationship. Thanks for
organising the trial of a FLICX
wicket as assisting Kash Patel
with setting up our registration
products in My Cricket.

Mark Eschbank, Graham Coulton and Lindsay Heaven from Blind Cricket NSW.

Always a pleasure to work with you on the development of Blind Cricket in NSW.





UGANDA COMMUNITY PROJECT

BRIAN FREEDMAN



Because of the uncertainties due to the COVID-19 pandemic, we originally planned not to make a shipment to the Uganda Cricket Association in 2020 but undertake a strong collection period. However, the remarkable support of this program by Bankstown Sports Club enabled us to dispatch a container late in 2020.

As well as the normal contents this shipment contained a slightly unusual donation of school uniforms. When the Marton School at Engadine offered us approximately 400 of each summer, winter and sports uniforms we enquired of the UCA if they could use them and were delighted with their immediate response that they would be pleased to receive them and distribute them to

underprivileged schools and orphanages.

For a scheme that started in 2005 with the intention of shipping one container, the fact that we will ship container number 15 later this year is truly remarkable. The only publicity we use is word of mouth and some of our donors are contributing multiple times. Cricket clothing now makes up a significant part of our shipments and it is not unusual to see teams all over Uganda decked out in uniforms once regularly seen around Sydney.

It is very gratifying to see the difference this project is making to the development of cricket in Uganda with a 600% increase in participation credited to having the available equipment. Even

more importantly it is gratifying to see the difference it is making to peoples lives, described by past chairman of the Ugandan Cricket Association Bashir Badu as life changing.

It is very expensive to ship containers to land locked Uganda and we could not run this scheme without the fabulous support of the Bankstown Sports Club.
Costing as much as \$14,000 for a 40 foot container the Sporties have met the shipping cost of every consignment and we owe a huge thank you to their board and management. We are fortunate to have the Sports Club as part of our community.



"This program has seen a 600% increase in player participation in Uganda"











ALL ABILITIES CRICKET PROGRAM

DAVID CLIFTON AND DARREN MCLEAN



At our first session back in over a year, Matt Brown sends his pace attack down to Gareth Donohue, while Matt Beer prepares to bowl.

Unfortunately, COVID-19 really savaged our All Abilities program (as it did with all aspects of life world-wide)... with play suspended from January 2020 until 1st May, 2021. After 14 months away from the game, our players returned with passion and commitment - there was such a fun atmosphere as they got into stride very quickly indeed.

It was as if we'd had just a two-week break for many players - they were that good so quickly.

The players appreciated the addition of a new volunteer coach - local grade women's cricketer Angie Genford - who would have completed her Level 2 accreditation by the time this report is printed.

The All Abilities Cricket
Program is a partnership
between Recreation, Sports and
Aquatics Club (RSAC) and
BDCC. It provides cricketers
with a disability - of any ability
- the opportunity to train for
and play cricket to the highest
elite level (Special Olympics
or NSW Intellectual Disability
Cricket) or solely for fun and
especially for socialising with
other sportspeople.

Since its inception, Bankstown Sports Club has always supported this program and continues to demonstrate its dedication to helping those in need in our communities.

Running all year round - every second Sunday from 9am to

11am - our program provides a continuity not possible in other cricket programs.

We are always grateful for the great coaching support we get from the parents and carers such as Ian Russell, Bruce Andrews, Michael Katzakis and Manjit

Dhupar. Without you all, this program simply could not function to the standard it does - the players and the club thank you sincerely.



Amanda Sivier about to bowl after Brianna Russell, while Ed Smith sends his wily spin down to Brian Finacato.



Coach Ian Russell (centre) keeps the action flowing, as Mark Bekir comes in to bowl.

OBITUARIES

WE OFFER OUR SINCERE CONDOLENCES TO ALL MEMBERS WHO HAVE LOST LOVED ONES IN THE PAST YEAR

Peter Power (1932 - 2021)



It is with great sadness that we pass on the news that Peter Power, a stalwart of the Club's early years, has passed away aged 89 years. Peter Power played with the Club in our inaugural season, 1951/52, and continued to play lower grades until 1959/60. Outside of cricket, Peter built a meritorious career with NSW Police. Peter's crowning achievement for the Bulldogs was as our first ever Premiership winning Captain, leading the 1953/54 Poidevin Gray Shield side that included former NSW and Australia representative Grahame Thomas.

Peter was known as a talented all-rounder who gave his all every time he donned the Royal Blue and White. In 1951/52 the Annual Report records the following profile "Peter's attacking Captaincy was instrumental in the sides success; he led by example whether batting, bowling or through his brilliant fielding". Underlining Peter's ability with bat and ball was the fact he represented NSW in Baseball.

Peter continued his engagement with the club throughout his life and was a familiar face at Annual General Meetings until ill health prevented him from attending.

Lisa Freedman



Lisa Freedman with Life Member Brian Freedman and husband Mark Freedman (1st grade cap #170)

It was with enormous sadness that the Bulldog Family shared the news that Lisa Freedman, wife of Bulldog 1st Grade Cap number 170 Mark Freedman, passed away in December 2020.

A dedicated public educator, Lisa became Principal of Tathra Public School in 2014 and was a well-known and highly respected member of the close-knit South Coast community.

Lisa's legacy will live through her amazing daughters Allara and Lia and the positive influence she had on so many students, teachers, and families during her thirty years as a public educator. Her positive approach to life was never more evident than in recent years following her cancer diagnosis as she zestfully went about enjoying life to the full.

Lisa was a Vice President and patrolling member of the Tathra Surf Lifesaving Club and a driving force behind the highly successful 'Tathra Wharf to Waves' swimming carnival. Many Bulldog players, volunteers and supporters will remember Lisa's friendly face and vivacious personality, certain to brighten up any room.

The Club places on record its deepest condolences to Husband Mark, Daughters Allara and Lia, Mother Helen and Brother Geoff along with BDCC Life Members Brian Freedman OAM and David Freedman.

John Burns

The Club was deeply saddened with the passing in November 2020 of John Burns, father of Bulldog 1st Grade players Daniel Burns (Cap 231) and Tim Burns (Cap 254) following a long battle with cancer.

Along with wife Maryann, John was a keen supporter of Daniel and Tim at the Bankstown District Junior Association and during their careers at BDCC. John always busied himself preparing drinks for players and running covers on and off when rain affected play, as well as providing plenty of vocal support when the Dogs needed encouragement. Daniel's current 2nd grade skipper Tony Clark paid a heartfelt tribute to John and led a minute silence for both sides prior to play at Raby Oval. The Club offers its heartfelt condolences to Maryann, Hannah, Daniel, Tim and the extended Burns family.





CLUB GROUNDS AND FACILITIES





The Club was again lucky to have access to high quality on field and off field facilities that are the envy of all Premier Grade Clubs.

Memorial Oval supported representative matches Sheffield Shield and Marsh Cup LO and hosted the Kingsgrove Sports T20 Cup Final and the NSW Women's Premier Grade Final as well as a full season of Men's and Women's Premier Grade matches.

Warwick Starr headed the team until his retirement in March following a hand operation. Warwick took over at Memorial Oval from Tom Parker in 1996. During that time Warwick has prepared wickets for visiting international teams, Sheffield Shield, Limited Overs and T20 matches not to mention over 10 Belvidere Cup finals. He has won the coveted Ground of the Year Award on numerous occasions and consistently received the highest accolades from professional match officials and team captains. As a Club we are indebted to Warwick for the diligence he has shown towards preparing Memorial Oval no matter whether it was a highprofile representative match or a grade fixture. We wish Warwick and Colleen all the best in retirement and look forward to catching up when they venture back down to the big smoke!

Following Warwick's retirement, Nick Mamolis stepped into the role at short notice and performed admirably, gaining very positive feedback from match officials and players following the Sheffield Shield and Marsh Cup matches. Warwick has been instrumental in Nick's career development and the changeover has been seamless. We are hopeful Nick will be appointed permanently to the role as we have a gold class working relationship and believe strongly that Nick has the capacity to perform in the top echelon of curators.

Grahame Thomas Oval is a not an enclosed ground and its location within a high-density housing area means it gets a huge amount of recreational use. Despite this constraint, Warwick and Nick and the team always ensure that grade training facilities and match wickets at GT Oval are of the highest order. Nick has taken on board the challenge of getting more

consistent quality practice wickets at GT Oval in 2021-22 and has already commenced repair work to ensure he has good grass coverage to work with when spring arrives.

The Kelso Park North square has only been in place for two seasons and experienced some issues with soil levels. Former Memorial Oval and SCG Curator Tom Parker kindly provided Nick with some feedback on how to remediate the issues and we are very hopeful Kelso North will start to hit its straps in 2021-22.

The Club formally places on record its genuine thanks to Senior Curators Warwick Starr and Nick Mamolis, and team members Mitch Gardner, Darryl Thatcher and Neville Rae. We appreciate the efforts of this group very much and enjoy the friendly working relationship we've established over many years. Special thanks also to senior managers Nathan Watson and Brett Luth for their guidance and support, especially with the hastily organised Sheffield Shield and Marsh Cup representative matches.



BANKSTOWN SPORTS CLUB PLAYER OF THE YEAR

HONOUR ROLL

1982-83	I McRae	2002-03	P Moy
1983-84	G Patterson		P Maraziotis
	P Kelly	2003-04	A Bird
1984-85	P Talbot	2004-05	C Richards
1985-86	R Bilimoria		M Beaven
1986-87	G Spotswood	2005-06	D Freedman
1987-88	D Freedman	2006-07	B Van Deinsen
1988-89	P Talbot		D Ettridge
1989-90	S Moss	2007-08	A Bird
1990-91	D Freedman	2008-09	S Keen
1991-92	S Thompson	2009-10	J Burke
1992-93	K Ferris	2010-11	E Leten
1993-94	K Roberts	2011-12	J Burke
1994-95	G Trevena	2012-13	P Wells
1995-96	DP Waugh	2013-14	J Burke
1996-97	D Magee	2014-15	P Wells
	S Deitz	2015-16	M Kelly
1997-98	S Thompson	2016-17	M Kelly
1998-99	S Thompson	2017 10	M Brown
1999-00	G Spotswood	2017-18 2018-19	A Kouventaris
	M Betsey	2010-19	D Solway N Carruthers
2000-01	G Roden	2013-20	N Carrulliois
2001-02	M Bright		
	U C C C C C C C C C C C C C C C C C C C		

This year marked the 39th year of this great competition. The winner is decided by each of the five grades awarding 3, 2 and 1 point(s) to the best contributors in each grade where all grades play.

A batting bonus point can be earnt for scoring 50 with a further point for every 25 thereafter. Bowlers and wicketkeepers earn a bonus point for taking three wickets or dismissals with an additional point awarded for each further wicket and each team decides a fielding point for each match.

After15 rounds the top five were...





Equal 5th place on 22 points Nathan McAndrew

Macca missed a third of our season due to his commitments to Sydney Thunder but still finished in the top five. An absolute leader and a champion on and off the field, his move to Adelaide next season will give him the opportunity to play a lot more first class cricket and he can be assured we will all be cheering for him from afar.



Jake Cormack

Jake returned this season after some time off and was in terrific form from ball one.

737 runs @43.35 with two centuries is a season of which he should be very satisfied.



4th place on 23 points Basit Ali

In his second season with the club Basit had a cracker season with 27 wickets at the miserly average of 11.07



3rd place on 24 points Brady Polkinghorne

Using his height to advantage together with the ability to bowl straight and a good work ethic was the mix for Brady to achieve the excellent season figures of 26 wickets @ 9.53

BankstownSports



BankstownSports 8 Greenfield Parade, Bankstown | 🖪 🧿 | 9722 9888



BANKSTOWN SPORTS CLUB JOINT WINNERS ON 29 POINTS PLAYERS OF THE YEAR 2020/2021

Ben Taylor and Niran Wijewardene


Ben Taylor

Pipped on the post by Dan Solway and Alex Kouventaris over the last two seasons BT had another battle on his hands this year with Niran but his 49 wickets at 19.71 and 316 runs @ 24.31 could not be denied. It is pleasing to note that this most prestigious award is shared by two of the most popular and respected members of the club. Heartiest congratulations Ben for another great season.

Niran Wijewardene

What a story, 4th grade last season, 3rd grade for the early part of this season and promoted to 2nd grade for the last 7 matches where he scored 329 runs @ 65.8 to go with his 551 runs in all grades @ 50.9. Will undoubtedly be pushing for 1st grade next season and there is no reason why he will not achieve this goal. Extremely well done, Wije.





Cormack 74

Firstly, I want to say a huge thank you to everyone that has been involved in getting this season up and running. The committee, the volunteers, the SCA have all done an outstanding job of allowing so much cricket to be played given the challenging circumstances that were faced. While training and games may have been played in a different way this year, the players and coaches got on with the job and we saw some fantastic results on the park.

This year saw the club claim its inaugural First Grade T20 championship – which was a huge achievement. As far as campaigns go, to win a premiership, we simply could not have asked for a better performance. The season was faced with challenges right from the start with modified training and with CAMPBELLTOWN -CAMDEN players unavailable throughout the season, yet the team adapted so well. Everyone performed their different DRAW roles to such high standards throughout the season and it truly was a team effort. In the no play

batting group, Nick and Zeeshaan were getting us off to such fast starts then Jake and Brownie used their experience through the middle overs, before Noddy would close out the innings with such a high strike rate.

Then the bowling group as a collective was impeccable. BT led the way, with his ability to shut the board down while taking wickets, and often worked in tandem with Ben Le Bas. There truly were not many teams who were able to handle our spin through the middle overs. The quicks also did a great job with Macca showing his class when available, as well as the young quicks in adjusting to their roles each and every game and doing a great job. Also, a special mention must go to Birdy - while not playing as much cricket as he has done



1ST GRADE BATTING 2020-21

player	mat	inn	no	100s	50s	4s	6s	hs	runs	avg
Carruthers, Nick	15	18	1	1	2	64	13	112	551	32.41
Cormack, Jake	13	13	0	2	2	46	9	102	525	40.38
Ahmed, Zeeshaan	15	18	0	0	1	40	5	97	394	21.89
McAndrew, Nathan	9	9	2	0	2	36	6	92	344	49.14
Nicotra, Daniel	12	15	5	0	1	34	7	83	332	33.20
Taylor, Ben J	15	14	3	0	2	22	6	80	274	24.91
Solway, Daniel	10	10	1	0	1	12	0	95	164	18.22
Brown, Mitch	4	4	0	0	1	9	2	59	150	37.50
Hinds, Mitchell	7	7	1	0	0	9	4	48	121	20.17
Simpson, Matthew	15	12	2	0	0	12	0	26	113	11.30
Marshall, Liam	15	11	9	0	0	9	0	25*	104	52.00
Le Bas, Ben	12	9	1	0	0	8	0	35	82	10.25
Singh, Mansukh	1	2	0	0	0	2	0	14	24	12.00
Simpson, Bradley	15	8	3	0	0	3	0	12*	24	4.80
Heward, Dayne	5	3	1	0	0	1	0	5*	5	2.50
Bursa, Matthew	4	2	0	0	0	1	0	4	5	2.50

1ST GRADE PARTNERSHIPS BY WICKET 2020-21

wkt	runs	players	round	opposition
1	143	Nick Carruthers - Zeeshaan Ahmed	2	Sutherland
2	114	Nick Carruthers - Zeeshaan Ahmed	13	Gordon
3	96	Daniel Solway - Mitch Brown	9	Parramatta
4	150	Daniel Solway - Jake Cormack	9	Parramatta
5	142	Mitch Brown - Daniel Nicotra	10	Northern District
6	58	Daniel Nicotra - Ben Taylor	2	Sutherland
7	64	Jake Cormack - Ben Taylor	13	Gordon
8	37	Ben Le Bas - Liam Marshall	8	St George
9		No partnerships of 25	runs or greater	
10		No partnerships of 25	runs or greater	

1ST GRADE BOWLING 2020-21

player	mat	overs	m	r	W	5wi	bbi	avg	str	ecn
Taylor, Ben	15	257	49	795	33	2	5/28	24.09	46.73	3.09
Simpson, Bradley	15	169	19	672	24	0	3/42	28.00	42.25	3.98
Marshall, Liam	15	166.1	22	611	22	0	4/73	27.77	45.32	3.68
McAndrew, Nathan	9	70.1	14	243	11	0	3/23	22.09	38.27	3.46
Le Bas, Ben	12	108	18	311	11	0	3/48	28.27	58.91	2.88
Heward, Dayne	5	36.5	3	128	5	0	2/26	25.60	44.20	3.48
Brown, Mitch	4	29	0	140	3	0	2/32	46.67	58.00	4.83
Nicotra, Daniel	12	37.3	1	161	2	0	1/14	80.50	112.50	4.29
Bursa, Matthew	4	48.3	12	161	2	0	1/20	80.50	145.50	3.32

previously - the importance of his role and his execution was first class. His experience around the group and the work he puts in with Brad and Liam at training has been invaluable.

Finally, to Crowy, Bourney and Pols - your effort, commitment, and attitude to the group has been second to none, and it is great to see hard work rewarded with a flag. To Crowy, the group cannot thank you enough for all your years as head coach, your passion for the club and for the group is amazing and has been for a very long time. In your time as head coach to have won every major first grade flag and a club championship, truly reflects and is deserving of your passion – well done!

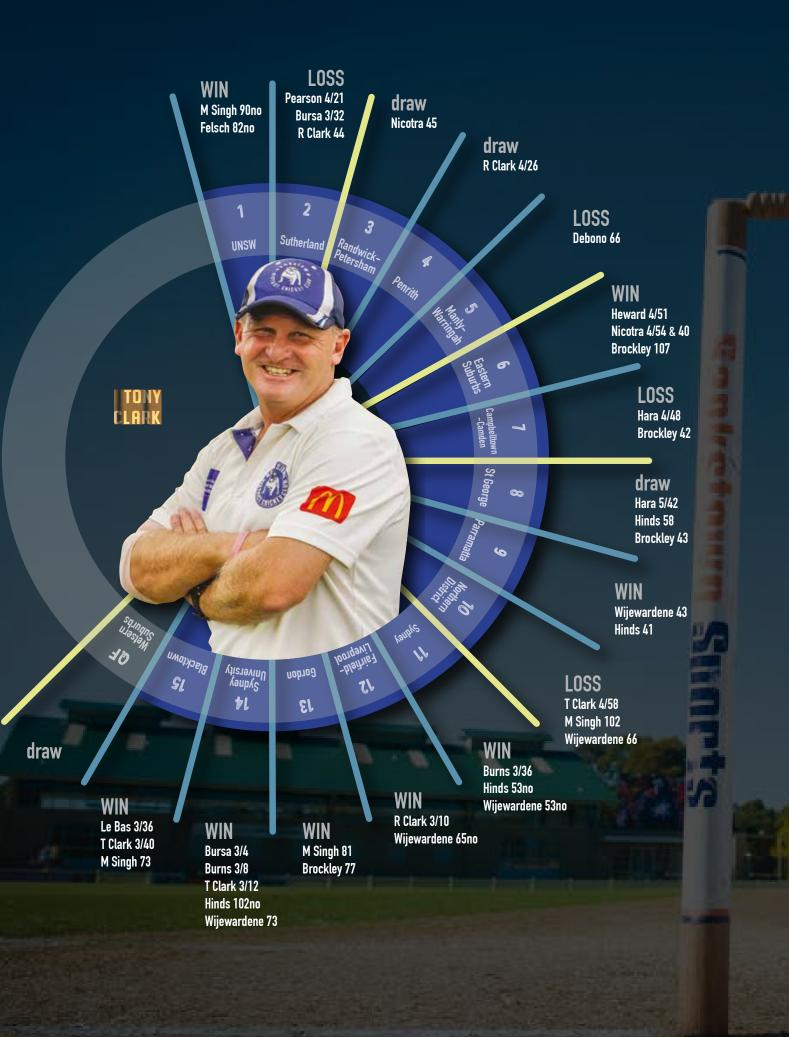
Overall, to win a premiership is extremely hard to do and to do so in what was a challenging year and to do so undefeated sums up what a tight knit and extremely talented group we have at this club. We can be so proud of this achievement for many years to come and thank you again to everyone that has been a part of making this fantastic achievement possible.

1ST GRADE TWENTY 20 BATTING 2020-21

player	mat	inn	no	100s	50s	4s	6s	hs	runs	avg	str
Cormack, Jake	7	6	3	0	1	7	9	74	211	70.33	117.22
Carruthers, Nick	7	7	1	0	1	21	8	69*	175	29.17	173.27
Ahmed, Zeeshaan	7	7	0	0	1	13	5	53	150	21.43	128.21
Solway, Daniel	4	4	0	0	1	9	1	56	109	27.25	101.87
Nicotra, Daniel	7	6	1	0	0	3	4	32	81	16.20	120.90
Hinds, Mitchell	5	3	1	0	0	4	1	37	49	24.50	85.96
Brown, Mitch	3	3	0	0	0	2	0	24	39	13.00	84.78
Taylor, Ben	7	5	3	0	0	1	1	13	30	15.00	125.00
McAndrew, Nathan	3	2	0	0	0	2	1	27	28	14.00	96.55
Bird, Aaron	7	2	Ο	0	0	1	0	14	14	7.00	87.50
Le Bas, Ben	7	2	2	0	0	0	0	6*	7	7.00	116.67
Marshall, Liam	7	1	1	0	0	0	0	2*	2	2.00	100.00

1ST GRADE TWENTY 20 BOWLING 2020-21

player	mat	overs	m	r	W	5wi	bbi	avg	str	ecn
Taylor, Ben	7	26.3	0	131	16	1	5/13	8.19	9.94	4.94
Bird, Aaron	7	21.1	1	88	11	0	3/6	8.00	11.55	4.16
Le Bas, Ben	7	27	0	152	10	0	4/21	15.20	16.20	5.63
McAndrew, Nathan	3	10.3	0	60	7	0	3/22	8.57	9.00	5.71
Marshall, Liam	7	16.4	1	119	7	0	2/15	17.00	14.29	7.14
Simpson, Bradley	7	16.3	0	125	7	0	2/15	17.86	14.14	7.58
Nicotra, Daniel	7	9.1	0	49	1	0	1/20	49.00	55.00	5.35
Brown, Mitch	3	6	0	51	1	0	1/13	51.00	36.00	8.50





First of all I'd like to congratulate the whole club for another successful season as there are many clubs in Sydney who would be very happy with Top 10 in Club Champions, their First Grade side winning a Twenty20 Premiership as well as making finals again in the One Day Competition, 2nd and 3rd Grade playing finals Cricket again and their PG side unluckily missing a chance to play finals due to rain – but most of all, just competing week in week out with so many issues at all levels to overcome due to COVID-19, is an outstanding achievement. Everyone played their part again as best they could from the Committee to the Coaches to the players in achieving another successful Premier Cricket Season. Again, there is a lot to celebrate.

I would like to congratulate Daniel and the 1st grade team on their hugely successful season in white ball cricket – Sols I'm not sure if you remember what I said in last season's report... "that silverware was just around the corner with such a talented group of players and they had now found a leader who can take the team to another level" – well, a huge congratulations and the boys did it. I know the whole club felt part of 1st Grade team throughout the Twenty20-winning journey and I'm sure that the success will be remembered for a long time for those that played and it will motivate everyone at the club for years to come. Also, a special mention to Alex and his 3rd grade team for another outstanding year in again playing finals cricket.

Now about the 2nd Grade 2020/2021 season.

To all of the 22 guys that represented 2nd grade this season congratulations on another fantastic year, we fought hard to play finals cricket again after an indifferent start – but a good win in round 11 against Sydney showed me we were heading in the right direction to finish well and make a run at the finals. But history will show the worst rain seen in years hit Sydney for a week before the Quarter Final weekend and our season was over without a ball being bowled in anger. In my mind we had Wests covered and who knows what could have happened from there. But it was not meant to be and after 2 days watching it rain we finished 5th. From there after an even finals series Minor Premiers Manly - who had an outstanding season finishing on 83 points - won the Albert Cup in a well-fought out final against St George at Manly Oval.

Within 3 seasons this group has gone from 15th in 2018 to 4th in 2019, Premiers in 2020 and 5th in 2021 – which is a great achievement and something to all be proud of. Again we had the luxury of great experience within the group to choose from each week in Dan Nicotra, Matt Bursa, Mitch Hinds, Joel Brockley, Daniel Burns (who was a welcome return to the club from South Australia) and Gurinder Hara who had come across from Blacktown always







2ND GRADE BATTING 2020-21

player	mat	inn	no	100s	50s	4s	6s	hs	runs	avg
Singh, Mansukh	14	15	2	1	3	50	17	102	507	39.00
Brockley, Joel	15	15	2	1	1	71	3	107	437	33.62
Hinds, Mitchell	9	9	2	1	2	35	10	102*	351	50.14
Wijewardene, Niran	7	7	2	0	4	32	9	73	329	65.80
Clark, Ryan	15	12	3	0	0	15	0	44	137	15.22
Felsch, Justin	2	2	1	0	1	16	2	82*	121	121.00
Middleton, Cameron	15	11	3	0	0	11	0	27*	115	14.38
Nicotra, Daniel	3	3	0	0	0	7	1	45	106	35.33
Debono, Ethan	6	4	1	0	1	12	2	66	103	34.33
Clark, Tony	15	8	2	0	0	4	0	24	94	15.67
Hara, Gurinderjeet	15	9	1	0	0	5	1	14	75	9.38
Le Bas, Ben	3	3	2	0	0	2	1	23*	37	37.00
Burns, Daniel	8	2	2	0	0	3	1	29*	37	37.00
Pearson, Blake	4	3	0	0	0	2	0	8	15	5.00
Heward, Dayne	7	3	0	0	0	1	0	8	15	5.00
Bursa, Matthew	10	5	5	0	0	0	0	9*	11	11.00
Dedes, Matthew	4	3	0	0	0	0	0	4	4	1.33
Momandi, Modacer	4	4	1	0	0	0	0	2*	2	0.67
Ali, Basit	3	1	0	0	0	0	0	0	0	0.00
Kouventaris, Alex	1	1	0	0	0	0	0	0	0	0.00

2ND GRADE PARTNERSHIPS BY WICKET 2020-21

wkt	runs	players	round	opposition
1	211	Mansukh Singh - Justin Felsch	1	UNSW
2	77	Joel Brockley - Mitchell Hinds	8	St George
3	162	Mansukh Singh - Niran Wijewardene	10	Northern District
4	29	Mitchell Hinds - Ryan Clark	15	Blacktown Mounties
5		No partnerships of 25 runs or g	greater	
6	46	Ryan Clark - Tony Clark	9	Parramatta
7	38	Ethan Debono - Gurinderjeet Hara	5	Manly-Warringah
8	36	Mitchell Hinds - Daniel Burns	14	Sydney University
9		No partnerships of 25 runs or g	greater	
10	29	Tony Clark - Matthew Bursa	7	Campbelltown-Camden

leading from the front and combine that with the improving class of Mansuk, Justin, Cameron, Ryan, Ethan, Dane and Ben that have been in the team for some time now, we have a playing roster any club would kill for. The improvement of our younger group this season was exciting as they are the future of our club and I would like at this time to congratulate Dane, Mansuk and Ethan for making their 1st Grade Twenty20 debuts - which was well deserved. We also had Blake, Koby and Modacer come from 3rd Grade and showed they are ready for the step-up next season. Alex, Muhammad, Matthew and Basit proved they are 2nd Grade cricketers at any other club in Sydney and I'm sure will be very important to the team moving forward.

Also, a special mention has to go to Niran Wijewardene who with 329 runs @65 was the turning point of our season. Wij came into the team in round 10 scoring 66 in his first game and was a star from that point on as he gave everyone in the team a sense of confidence we were missing. He was a pleasure to have in the team, admired by all his teammates and showed if you put the hard work in, it does pay off in the end. Congratulations Niran on your performances in 2020/2021 and look forward to watching your progress in the coming season.

Some individual statistics to come out of this season that I thought were important to mention:

Our leading batsmen were: Mansuk 507 runs h/s 102 @ 39 was in another class after Christmas, Joel 437 runs h/s 107 @ 33 again got us off to great starts again and we are always a better team when we have Mitch Hinds at No 3 and again, he showed how important he is to us scoring 351 h/s 102 @ 51 well done again Mitch another wonderful season and thanks for all your support throughout a long year. I am also looking forward to seeing Justin and Ethan back after injury and work respectively as they started the season so well with big runs and it looks promising from both.

2ND GRADE BOWLING 2020-21

player	mat	overs	m	r	W	5wi	bbi	avg	str	ecn
Clark, Tony	15	168	43	488	21	0	4/58	23.24	48.00	2.90
Hara, Gurinderjeet	15	147.3	27	507	17	1	5/42	29.82	52.06	3.44
Clark, Ryan	15	176	22	611	17	0	4/26	35.94	62.12	3.47
Bursa, Matthew	10	113	26	334	15	0	3/4	22.27	45.20	2.96
Burns, Daniel	8	88	14	256	11	0	3/8	23.27	48.00	2.91
Heward, Dayne	7	75.4	11	368	11	0	4/51	33.45	41.27	4.86
Salman, Muhammad	6	59.4	11	206	7	0	2/16	29.43	51.14	3.45
Pearson, Blake	4	33.4	3	175	6	0	4/21	29.17	33.67	5.20
Nicotra, Daniel	3	37	7	116	4	0	4/54	29.00	55.50	3.14
Le Bas, Ben	3	28	1	127	3	0	3/36	42.33	56.00	4.54
Ali, Basit	3	15	5	27	2	0	2/4	13.50	45.00	1.80
Momandi, Modacer	4	9	1	31	2	0	2/31	15.50	27.00	3.44
Singh, Mansukh	14	2	1	3	1	0	1/3	3.00	12.00	1.50
Wijewardene, Niran	7	3	0	24	0	0	0/24	-	-	8.00
Layton, Koby	1	6	0	25	0	0	0/25	-	-	4.17













Our bowling was shared around nicely with everyone doing their job week in week out with myself 21, Ryan C 17, Gurinder 17, Matt B 15, Dane and Daniel 11 wickets each our main bowling group but we had Blake, Mahammad, Ben and Basit also contributing in important games. Special mention must go to Basit Ali who supported us both on and off the field. He had a great season with 25 wickets @ 10 in all grades and was my most improved cricketer in the club.

Also, a special mention to Middo on his contribution to the side with 26 dismissals which included some outstanding snares – his keeping after Christmas was of the highest level.

To be successful is not all about the 11 players that take the field each week, it is a collective achievement from some fantastic people and Bankstown DCC has plenty of them. To our Coach Gary Growfoot and his staff James, Aaron, Ray, Alan, Mick Poulson and all the

helpers at training including Geoff, Eris and Kash, it was a long and at times tough season for you all to navigate through – so thank you for your dedication to the cause as there is always a quality session for the players week in week out to help them improve.

Special mention to James, Ron and Gary for being our support staff each week on game day, we could not have been as successful as we have been without you all being involved.













To James Bourne, you know how much I respect you, the whole team thanks you for all you have done for us and you will be missed greatly.

I would like to congratulate Dean and my fellow Captains for a job well done and thank them once again for their friendship and support in 2020/2021.

To all our sponsors thank you for all your ongoing support, without it we do not get to do what we all love doing so much.

To Scott, Brian, Marty and all the committee plus the ground staff at both Bankstown and Kelso Ovals and also the wonderful canteen ladies with the only afternoon teas in Sydney Grade Cricket - thank you so much on behalf of the 2nd Grade team for all your efforts and support over 2020/2021 season and congratulations to you all for an outstanding year.

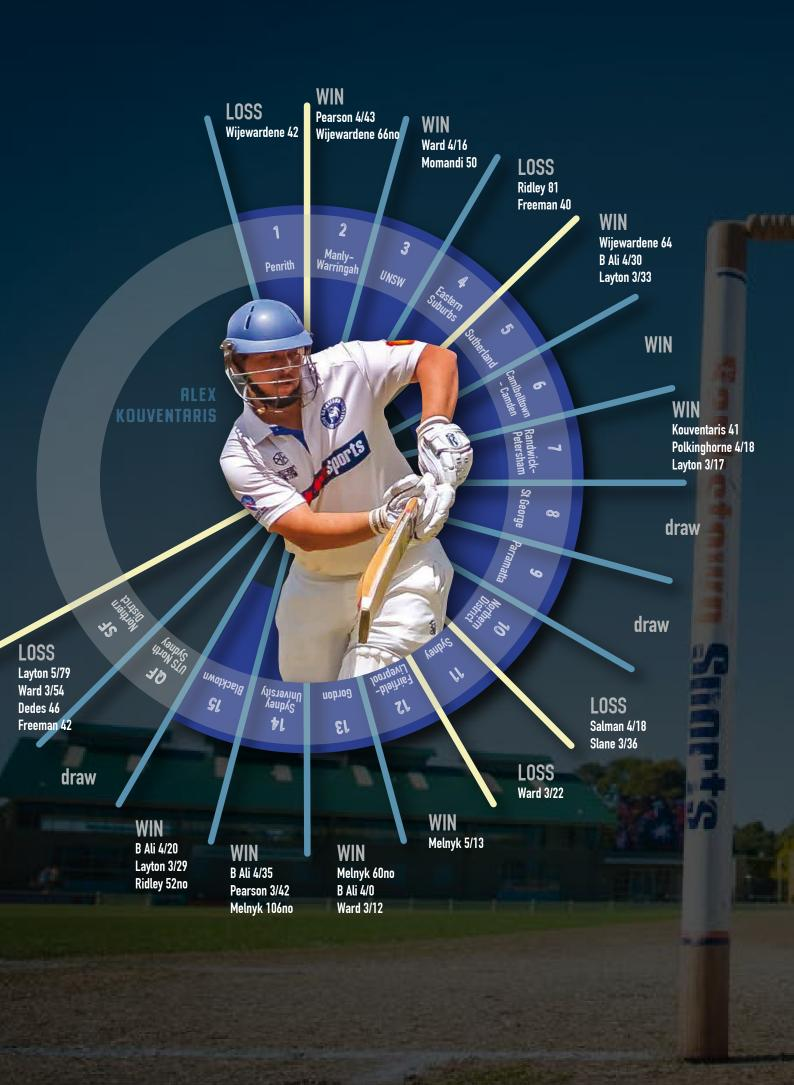
In closing: Most players over the last 3 seasons have bought into the culture I have tried to bring to this team. It may not have suited everyone and for that I'm truly sorry - especially for those where it has affected their love for the game - but ultimately it is your own results on the field that you

will be judged on. It has been a pleasure to be your Captain over that time as you are all such a mature and talented group of young men and I hope we can do it again next season.

Again I would like to thank my wife Jodie and all my family for their support as you have all been part of another wonderful season.

Last but not least I want to wish all involved at Bankstown DCC a safe offseason and look forward to whatever lies ahead for us all.

Regards Tony Clark





The 2020/21 3rd Grade season was a rollercoaster that nobody wanted to end. With an unclear start date, everyone turned up each week during pre-season to ensure we carried on last season's run. After a disappointing end with us not being able to play the quarter final last year due to Covid, we all knew where we wanted to be in March. Special mentions go out to the entire coaching staff, the committee, parents, volunteers and to all the players. Everyone's efforts played a massive role in the success Bankstown had this year.

From round one it was evident that everyone had a very positive attitude to the upcoming season. With a strong 2019/20 season behind us, 3rd grade had a tight and unique bond that gave everyone confidence going forward created by prior success lead by Iain Ridley and Matthew Dedes. I would also like to acknowledge Dean Magee. The effort and commitment Dean puts in each week to not only 3rd grade but towards the whole club is greatly appreciated. I would like to personally thank Dean for the trust and support he has given me over the years, for which I'll be forever grateful.

I would like to extend special mentions to Gary Crowfoot, James Bourne, Brian Freedman and Marty Klumpp for their tireless efforts week in and week out. I would also like to thank Scott Grant and the management committee for all your hard work behind the scenes. To Geoff Price and Eris Dignam, the effort and commitment you two provide every week, every season is nothing short of amazing and for that, the club thanks you both. The 2020/21 season for 3rd Grade showed a determined group of young men had one goal, and that was to play finals cricket. After missing out the season before due to Covid, nothing was getting in our way. This was proven by us making the semi finals in a challenging but very rewarding season.

Every individual who played a game in 3rd Grade should be proud of what they achieved and everyone played a massive role in the success that our team had this year, whether it was Niran Wijewardene and Anthony Melynk scoring runs for fun, making difficult wickets look easy, through to Basit Ali, Koby Layton and Rhys Ward taking bags full of wickets.

Even after a tough loss in the semis, everyone walked away from that game with their heads held high, knowing we did our best. The most pleasing part about the season was the bond built between the boys and regardless of the result, we always walked on and off the field knowing we were playing for each other. That's what made this team so special and successful. I can safely say that this season has been by far one of my most challenging but rewarding seasons. It was an absolute pleasure to lead and play alongside all of you. Many memories were made over the season and I can't wait to do it all again.

As my good friend Matthew Dedes once said, "There will always be more to life than cricket, but spending Saturdays with your best mates will always be hard to beat."

3RD GRADE BATTING 2020-21

player	mat	inn	no	100s	50s	4s	6s	hs	runs	avg
Melnyk, Anthony	7	6	2	1	1	29	2	106*	252	63.00
Wijewardene, Niran	7	7	1	0	2	15	2	66*	222	37.00
Freeman, Ryan	10	10	2	0	0	17	0	40	210	26.25
Kouventaris, Alex	13	13	0	0	0	18	0	41	206	15.85
Momandi, Modacer	8	8	0	0	1	13	0	50	151	18.88
Ridley, Chris	4	4	1	0	2	3	1	81	140	46.67
Dedes, Matthew	6	6	0	0	0	11	0	46	124	20.67
Ali, Basit	11	10	2	0	0	7	2	20	74	9.25
Alam, Rahid	9	7	1	0	0	5	0	20	66	11.00
Weerasingham, Manoj	7	7	1	0	0	2	0	16	62	10.33
Perera, Johann	4	4	0	0	0	5	1	37	60	15.00
Handunneththi, Bryan	1	1	1	0	1	3	0	55*	55	55.00
Layton, Koby	13	9	4	0	0	2	2	21	47	9.40
Ward, Rhys	14	8	6	0	0	4	0	36	46	23.00
Pearson, Blake	3	3	0	0	0	2		19	46	15.33
Prideaux, Ethan	5	5	0	0	0	1	0	18	34	6.80
Freeman, Ryan	2	2	0	0	0	2	0	28	34	17.00
Pearson, Blake	5	4	1	0	0	3	0	14	25	8.33
Ali, Zain	5	4	0	0	0	3	0	14	23	5.75
Bilal, Ali	2	2	0	0	0	1	0	13	14	7.00
Slane, Daniel	1	1	0	0	0	1	0	11	11	11.00
Burns, Daniel	1	1	0	0	0	2	0	9	9	9.00
Malcolm, Ryan	1	1	0	0	0	0	0	8	8	8.00
Salman, Muhammad	6	3	0	0	0	0	0	6	6	2.00
Debono, Ethan	1	1	0	0	0	1	0	6	6	6.00
Barrett, Hayden	2	1	0	0	0	0	0	4	4	4.00
Polkinghorne, Brady	3	3	0	0	0			3	3	3.00
Leten, Ethan	1	1	0	0	0	0	0	3	3	3.00
Low, Travis	1	1	0	0	0			2	2	2.00







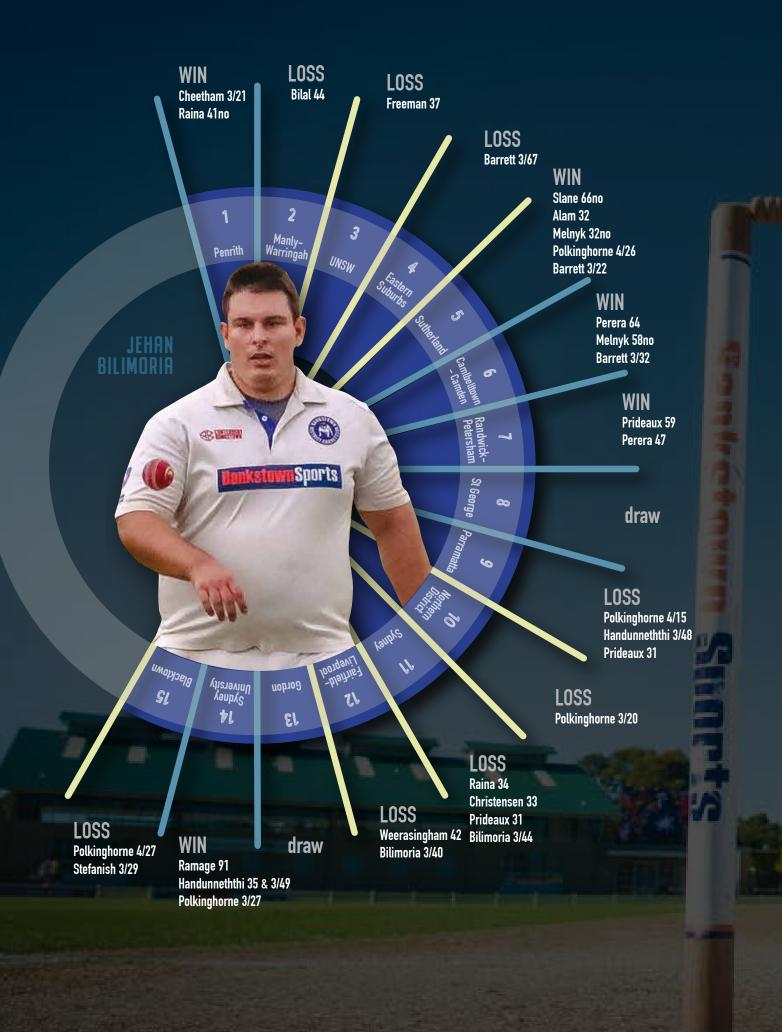


3RD GRADE PARTNERSHIPS BY WICKET 2020-21

wkt	runs	players	round	opposition
1	35	Alex Kouventaris - Daniel Burns	13	Gordon
2	51	Modacer Momandi - Matthew Dedes	SF	Northern District
3	45	Ethan Prideaux - Niran Wijewardene	1	Penrith
4	75	Modacer Momandi - Niran Wijewardene	3	UNSW
5	87	Niran Wijewardene - Alex Kouventaris	2	Manly-Warringah
6	30	Daniel Slane - Johann Perera	10	Northern District
7		No partnerships of 28	5 runs or greater	
8	32	Anthony Melnyk - Bryan Handunneththi	SF	Northern District
9		No partnerships of 28	5 runs or greater	
10	80	Bryan Handunneththi - Rhys Ward	SF	Northern District

3RD GRADE BOWLING 2020-21

player	mat	overs	m	r	W	5wi	bbi	avg	str	ecn
Ali, Basit	11	115.4	29	272	25	0	4/0	10.88	27.76	2.35
Layton, Koby	13	129.4	17	415	24	1	5/79	17.29	32.42	3.20
Ward, Rhys	14	143	41	281	21	0	4/16	13.38	40.86	1.97
Salman, Muhammad	6	47.5	11	111	10	0	4/18	11.10	28.70	2.32
Pearson, Blake	5	62.4	9	212	9	0	3/42	23.56	41.78	3.38
Pearson, Blake	3	24	3	86	7	0	4/43	12.29	20.57	3.58
Melnyk, Anthony	7	22.4	7	47	6	1	5/13	7.83	22.67	2.07
Wijewardene, Niran	7	21.1	0	83	5	0	2/3	16.60	25.40	3.92
Polkinghorne, Brady	1	8	2	18	4	0	4/18	4.50	12.00	2.25
Slane, Daniel	1	10	0	36	3	0	3/36	12.00	20.00	3.60
Ali, Zain	5	17	0	58	3	0	2/22	19.33	34.00	3.41
Freeman, Ryan	2	6	1	29	2	0	2/29	14.50	18.00	4.83
Burns, Daniel	1	2	1	4	1	0	1/4	4.00	12.00	2.00
Polkinghorne, Brady	2	15	5	19	1	0	1/8	19.00	90.00	1.27
Barrett, Hayden	2	11	1	33	1	0	1/18	33.00	66.00	3.00
Leten, Ethan	1	1	0	10	0	0	0/10	-	-	10.00
Handunneththi, Bryan	1	6	2	14	0	0	0/14	-	-	2.33
Clissold, Max	1	5	0	28	0	0	0/28	-	-	5.60
Freeman, Ryan	10	5	1	33	0	0	0/0	-	-	6.60
Momandi, Modacer	8	10	1	57	0	0	0/5	-	-	5.70





To say the 2020/21 season was a frustrating one would be an understatement. After a delayed start to the season, 4th Grade started with a bang, a bonus point win over Penrith promised so much, however as a team we were unable to put this level of performance consistently week in week out.

A devastating loss to Parramatta in round 9 summed up our season, needing 12 runs to win and 5 wickets down, we managed to lose by 1 run, followed up by a loss on the 3rd last ball against Sydney, combined with a 2-day washout, where all but 1 other game was able to get a result. We were left wondering if small results going a different way could have changed the course of the season. When no one scores above 200 runs in the season it makes it very difficult to be a consistently successful side.

There were positives throughout the season, a strong win against eventual champions Sutherland before Christmas, with Brady Polkinghorne and Hayden Barrett leading the way with the ball - as they so often did during the season in bowling us to victory.

We also had some success towards the end of the season, beating then first-placed side Sydney Uni in a match they expected to comfortably win, was a great achievement. Tom Ramage stepping up to 4th grade in style with 91 against the best bowling attack in the competition, and everyone contributing with the ball lead to a memorable victory and showing that on our day we could compete with any team in the competition.

Brady was outstanding this season with 21 wickets in only 8 games of 4th grade, showing that he is easily one of the better bowlers in the competition and had learnt how to get batsmen out in various conditions.

It was also great to see many players who began the season in 4th grade push up through the grades, with Rahid Alam, Ryan Freeman and in particular Anthony Melnyk all playing key parts in 3rd Grades' finals run.

A special thank you to Daniel Slane, driving down from Newcastle throughout the season and consistently performing with the bat and ball, showing that he still has the ability to play much higher grades when soccer allows.

In a difficult season, the efforts of the committee and coaches in getting us on the field was greatly appreciated by all players. Dean Magee doesn't get the credit he deserves, finding 55 fit and available players was very challenging throughout the season, and the efforts and endless phone calls he has each week is greatly appreciated by all captains. Lastly I want to take the opportunity to thank our two coaches Gary Crowfoot and James Bourne. Although their roles are changing in the future, they have been immense assets to the club and to myself. Bourney has been a great mentor from when I started at the club, as some of my best personal performances were in sides that he played in, he always made cricket seem easier and less stressful when he was in the lineup. The support he has provided since joining the coaching staff has been a massive asset. Gary has been the only head coach I've had at Bankstown, and the past decade of success could not have been possible without him and the endless effort he puts in on and off the field 12 months a year. Two Green Shields, One Poidevin-Gray, Two Limited Overs Cups, a T20 Premiership, a 2nd Grade Premiership, a Belvidere Cup and a Club Championship is an enviable legacy. He also helped me become a better cricketer with bat and ball than I ever thought possible, and for that I will be forever thankful.

I look forward to seeing as many players as possible back at the club next year, and pushing for another successful Bulldogs season.

4TH GRADE PARTNERSHIPS BY WICKET 2020-21

wkt	runs	players	round	opposition
1	77	Johann Perera - Ethan Prideaux	7	Randwick Petersham
2	54	Ethan Prideaux - Ali Bilal	7	Randwick Petersham
3	67	Johann Perera - Bryan Handunneththi	6	Campbelltown-Camden
4	37	Manoj Weerasingham - Thomas Ramage	14	Sydney University
5	42	Johann Perera - Anthony Melnyk	6	Campbelltown-Camden
6	99	Daniel Slane - Anthony Melnyk	5	Sutherland
7	42	Ali Bilal - Hayden Barrett	2	Manly-Warringah
8		No partnerships of 25 run	s or greater	
9		No partnerships of 25 run	s or greater	
10		No partnerships of 25 run	s or greater	

4TH GRADE BOWLING 2020-21

player	mat	overs	m	r	W	5wi	bbi	avg	str	ecn
Polkinghorne, Brady	8	69.3	12	185	21	0	4/15	8.81	19.86	2.66
Bilimoria, Jehan	13	96	18	304	14	0	3/40	21.71	41.14	3.17
Barrett, Hayden	10	61.1	4	244	13	0	3/22	18.77	28.23	3.99
Handunneththi, Bryan	9	75	7	284	10	0	3/48	28.40	45.00	3.79
Cheetham, James	8	54.3	7	197	9	0	3/21	21.89	36.33	3.61
Sivapragasam, Prashanthan	7	48	6	163	6	0	2/17	27.17	48.00	3.40
Stefanish, Chris	2	19	2	73	5	0	3/29	14.60	22.80	3.84
Slane, Daniel	3	26	5	67	4	0	2/13	16.75	39.00	2.58
Clissold, Max	6	39	2	174	3	0	2/26	58.00	78.00	4.46
Freeman, Ryan	2	11.3	1	54	2	0	1/22	27.00	34.50	4.70
Weerasingham, Manoj	6	16	2	61	2	0	1/26	30.50	48.00	3.81
Ejaz, Mudassir	2	16	1	69	2	0	1/18	34.50	48.00	4.31
Singh, Harjapan	1	10	0	42	1	0	1/42	42.00	60.00	4.20
Hewitt, Liam	1	10	1	45	1	0	1/45	45.00	60.00	4.50
Ali, Zain	2	1	0	11	0	0	0/11			11.00














4TH GRADE BATTING 2020-21

player	mat	inn	no	100s	50s	4s	6s	hs	runs	avg
Perera, Johann	8	8	0	0	1	25	2	64	187	23.38
Raina, Arnav	11	11	1	0	0	14	2	41*	177	17.70
Prideaux, Ethan	7	7	0	0	1	12	1	59	131	18.71
Handunneththi, Bryan	9	7	0	0	0	5	0	35	125	17.86
Ramage, Thomas	2	2	0	0	1	1	0	91	114	57.00
Weerasingham, Manoj	6	6	0	0	0	5	0	42	104	17.33
Bilal, Ali	6	5	1	0	0	11	1	44	100	25.00
Bilimoria, Jehan	13	11	0	0	0	6	0	29	97	8.82
Melnyk, Anthony	2	2	2	0	1	7	0	58*	90	90.00
Low, Travis	11	10	0	0	0	2	0	28	81	8.10
Alam, Rahid	5	5	1	0	0	11	1	32	79	19.75
Slane, Daniel	3	1	1	0	1	7	2	66*	66	66.00
Malcolm, Ryan	4	4	1	0	0	5	0	24	59	19.67
Freeman, Ryan	2	2	0	0	0	8	0	37	56	28.00
Clissold, Max	6	5	3	0	0	1	0	20	38	19.00
Sivapragasam, Prashanthan	7	5	1	0	0	3	1	18	36	9.00
Polkinghorne, Brady	8	6	1	0	0	2	0	15	34	6.80
Christensen, Brad	1	1	0	0	0	3	1	33	33	33.00
Barrett, Hayden	10	7	3	0	0	1	0	9	29	7.25
Ali, Zain	2	2	0	0	0	1	0	22	27	13.50
Cheetham, James	8	4	1	0	0	2	1	12	16	5.33
Weerasingham, Sanjiv	3	3	0	0	0	2	0	13	14	4.67
Leten, Ethan	1	1	0	0	0	0	0	14	14	14.00
Stefanish, Chris	2	2	1	0	0	0	0	6*	10	10.00
Ejaz, Mudassir	2	1	0	0	0	1	0	7	7	7.00
Singh, Harjapan	1	1	1	0	0	0	0	3*	3	3.00
Shahid, Subtain	2	2	0	0	0	0	0	1	1	0.50
Hewitt, Liam	1	1	0	0	0	0	0	0	0	0.00



With the year that was 2020, we were incredibly fortunate as a club and sport, that the 2020/21 season was able to go ahead. The club excelled in its approach to making sure we had a proper pre-season and season, with as little friction from the pandemic as possible.

5TH GRADE

With a young and ever-changing side, it was difficult to consistently put results on the board. Starting with the season with six debutants from the Green Shield squad against some very good 5th Grade sides proved to be a baptism of fire. The

boys fought valiantly for the first few rounds but were outsmarted by more experienced players. Unfortunately, we did not register a win in the first 5 rounds, although we came extremely close a couple of times. I hope they all learned from the experiences and bring them to situations in the future.

We were able to bring some more experience with the return of players from HSC exams and in higher grades, managing to string together 4 wins out of 5 games either side of Christmas and another Covid breakout. Unfortunately, a couple of losses and a washout to finish the season left us lingering in the bottom half of the table, lower than I believe our performances and efforts warranted.

There were many breakout performances and players this year. Subtain Shahid's two magnificent centuries in a season, a feat rarely achieved in 5th Grade, will surely see him gain the confidence and self-belief to rise through the grades. Subtain's partnership with Lachlan Johnson, who raised his bat with a fifty against Sydney saw us chase down 250 – also rarely seen in 5th Grade. Charlie Fitzjohn, whose efforts week in, week out, saw him lead the wicket-taking tally for the competition for most of the season and also added a fine half century early in the season. Harjapan Singh's five-for at the death saw us beat Randwick-Petersham in a nail-biter. Sanjiv Weerasigham and Rohin Patel's courageous partnership chasing down Fairfield on a difficult wicket in difficult circumstances – which ws paired with Mudassir Ejaz's five wicket haul in the same game.

I want to thank and congratulate Prash, for taking the captaincy reins for the last two games of the season. I am sure there will be more opportunity to lead in the future if he wants it.

I want to thank every parent who helped our side throughout the season. Every little bit was hugely appreciated. With a group of such young players, it sometimes feels like herding cats setting up the field, packing covers, etc. Without the parents, I am not sure if we would have been ready to take the field every week.

I want to thank Kash Patel, who made my life as captain as easy as possible, handling scoring and administration issues I would not have been able to control or fix. Thank you again.

A huge thank you to Dean Magee who, as Chairman of Selectors, took a lot of weight off my shoulders with selections and helping manage my team each week. He kept me level-headed with decisions when I really wanted to pick 15 players every week.

Gary Crowfoot and James Bourne were instrumental in our succes this season. I cannot thank them enough for their efforts and dedication to each individual player. Both have been pivotal in creating our exceptional club culture. As a club and personally, we are going to miss Bourney and wish him the best in future. His positivity, motivation and insight have benefitted every player in the club, and for that I want to say thank you.

Thank you to Eris Dignam and Geoff Price for their efforts at training every week and helping us set up for home games at Grahame Thomas Oval. Also thank you to Marty Klumpp, Brian Freedman and the committee for their selfless work running the club as it is very much appreciated.

I also must congratulate – of the 28 players that we had in 5th Grade – every single player conducted themselves and played within the Spirit of Cricket. Not a game went by without the umpires, opposition or even opposition parents and scorers, approaching me and commending our side's approach to the game. It is a credit to the club and culture that has been built that we consistently bring players who contribute as custodians of the sport.

It has been an absolute pleasure captaining 5th Grade this year. I hope the boys enjoyed it as much as I did. Bring on next season.







5TH GRADE BATTING 2020-21

player	mat	inn	no	100s	50s	4s	6s	hs	runs	avg
Shahid, Subtain	10	11	4	2	0	36	3	106*	328	46.86
Ramage, Thomas	11	11	0	0	2	26	1	78	308	28.00
Johnson, Lachlan	10	12	1	0	1	22	0	52	204	18.55
Patel, Rohin	12	12	4	0	0	9	0	35*	152	19.00
Gotsis, Andrew	7	9	0	0	0	8	1	32	122	13.56
Handunneththi, Bryan	2	2	1	0	1	9	0	85*	105	105.00
Raina, Arnav	1	1	0	0	1	10	2	90	90	90.00
Fitzjohn, Charlie	11	7	1	0	1	7	0	50	85	14.17
Weerasingham, Sanjiv	5	5	1	0	0	7	1	38*	78	19.50
Christensen, Brad	4	4	0	0	0	9	1	40	72	18.00
Melnyk, Anthony	1	1	0	0	0	8	0	46	46	46.00
Condon, Maximilian	3	4	1	0	0	3	0	17*	41	13.67
Ejaz, Mudassir	8	4	1	0	0	4	1	10	34	11.33
Hewitt, Liam	7	3	0	0	0	5	0	15	30	10.00
Hebeston, Nathan	6	5	0	0	0	4	0	22	27	5.40
Sivapragasam, Prashanthan	5	5	0	0	0	5	0	16	26	5.20
Clissold, Max	2	2	0	0	0	0	1	22	24	12.00
Penna, Bailey	5	4	1	0	0	1	0	17*	23	7.67
Perera, Johann	1	1	0	0	0	1	0	14	14	14.00
Cheetham, James	3	3	2	0	0	1	0	7	9	9.00
Louka, Daniel	3	3	1	0	0	1	0	7	7	3.50
Kelly, Mathew	2	2	1	0	0	0	0	5	5	5.00
Carr, Daniel	2	1	1	0	0	0	0	1*	1	1.00
Ali, Zain	1	1	0	0	0	0	0	1	1	1.00
Kulkarni, Ronit	3	2	0	0	0	0	0	1	1	0.50
Polkinghorne, Brady	1	1	0	0	0	0	0	0	0	0.00
Clark, Brendan	1	1	0	0	0	0	0	0	0	0.00
Singh, Harjapan	5	3	1	0	0	0	0	0*	0	0.00

5TH GRADE PARTNERSHIPS BY WICKET 2020-21

wkt	runs	players	round	opposition
1	52	Bryan Handunneththi - Brad Christensen	3	UNSW
2	101	Lachlan Johnson - Subtain Shahid	11	Sydney
3	118	Subtain Shahid - Thomas Ramage	6	Campbelltown-Camden
4	92	Subtain Shahid - Thomas Ramage	11	Sydney
5	53	Thomas Ramage - Brad Christensen	10	Northern District
6		No partnerships of 25 runs o	r greater	
7	60	Sanjiv Weerasingham - Rohin Patel	12	Fairfield-Liverpool
8	66	Anthony Melnyk - Charlie Fitzjohn	4	Eastern Suburbs
9		No partnerships of 25 runs o	r greater	
10		No partnerships of 25 runs o	r greater	





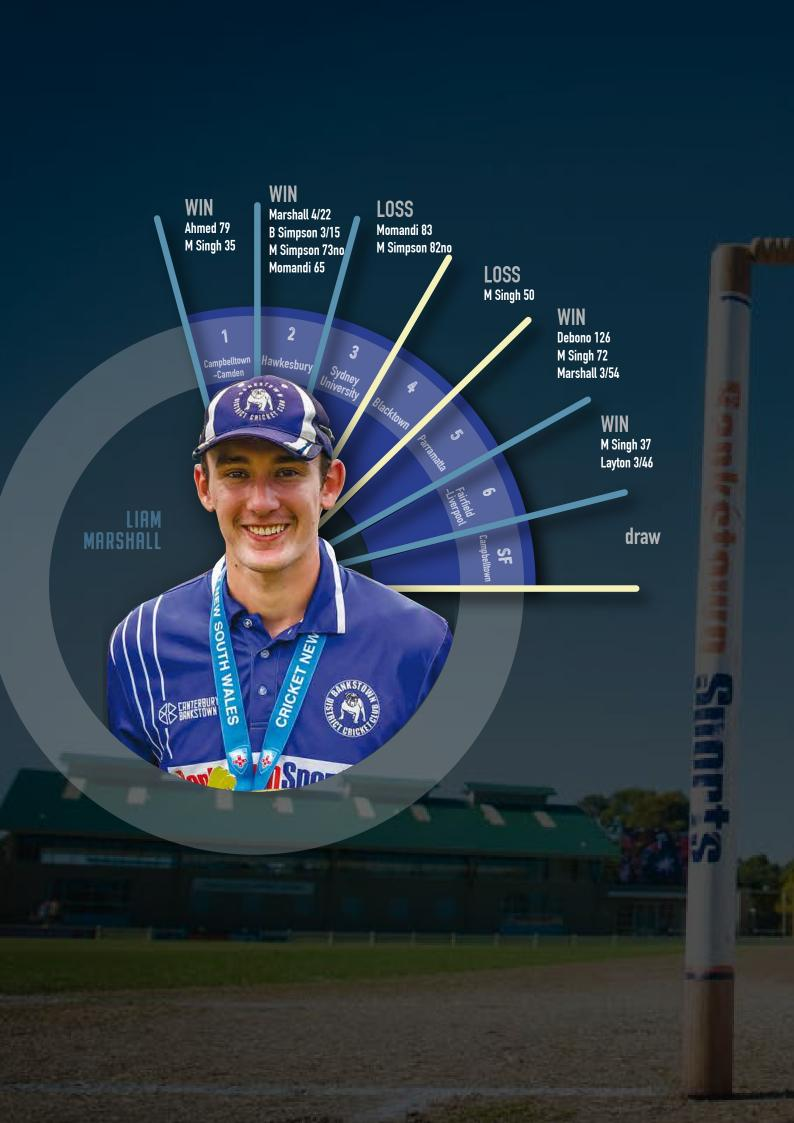


5TH GRADE BOWLING 2020-21

player	mat	overs	m	r	W	5wi	bbi	avg	str	ecn
Fitzjohn, Charlie	11	84	11	356	18	0	3/39	19.78	28.00	4.24
Ejaz, Mudassir	8	77.5	7	347	16	1	5/55	21.69	29.19	4.46
Singh, Harjapan	5	39	3	170	10	1	5/45	17.00	23.40	4.36
Hewitt, Liam	7	62.5	7	263	7	0	2/29	37.57	53.86	4.19
Hebeston, Nathan	6	50	6	177	6	0	2/38	29.50	50.00	3.54
Penna, Bailey	5	43	6	202	6	0	2/39	33.67	43.00	4.70
Sivapragasam, Prashanthan	5	43.1	11	138	4	0	2/25	34.50	64.75	3.20
Carr, Daniel	2	16	3	66	3	0	3/37	22.00	32.00	4.13
Cheetham, James	3	17	1	83	3	0	2/25	27.67	34.00	4.88
Handunneththi, Bryan	2	18	2	51	2	0	2/21	25.50	54.00	2.83
Kelly, Mathew	2	15	2	56	2	0	2/6	28.00	45.00	3.73
Clissold, Max	2	6.2	0	34	1	0	1/25	34.00	38.00	5.37
Weerasingham, Sanjiv	5	21	2	86	1	0	1/6	86.00	126.00	4.10
Kulkarni, Ronit	3	25	2	109	1	0	1/30	109.00	150.00	4.36
Christensen, Brad	4	1.4	0	9	0	0	0/9	-	-	5.40
Gotsis, Andrew	7	1	0	9	0	0	0/9	-	-	9.00
Ramage, Thomas	11	3	0	19	0	0	0/19	-	-	6.33
Polkinghorne, Brady	1	9	1	26	0	Ο	0/26	-	-	2.89



BankstownSports 8 Greenfield Parade, Bankstown | 🛐 💿 | 9722 9888



POIDEVIN-GRAY

Having a less than ideal pre-season due to the Covid-19 outbreak and regulations imposed resulted in the main group of players training separately, that didn't stop the squad being primed and ready for a successful campaign after bowing out last season in the Thunder Conference Semi Finals. The matches in the Thunder Conference always ebbs and flows, tough cricket with nail-biting endings and this season was every bit of it.

We kicked off the season with a 27-run home T20 win against Campbelltown. After winning the toss and electing to bat, we wanted to put the sword to the Ghosts and make our presence felt. Our openers Mansukh Singh 35 from 29 and Zeeshaan Ahmed 79 off 45 did that with an opening stand of 96 from only 10 overs. Ethan Debono's power hitting 23 off just 14 balls laid the platform to set a nice total of 174 after 20 overs. The Ghosts were vanquished for 147 with Blake Pearson 2-30, skipper Liam Marshall 2/18 and Koby Layton 2/22. It was a fine all-round effort from the bowlers.

Round 2 we were on the road to Hawkesbury and losing the toss and bowling first we able to bowl them out for 169 off 42 overs. Liam Marshall lead from the front with figures of 4/22, Brad Simpson claimed two of the top 3 Hawks with sheer pace, Blake Pearson and Ryan Clark were both hard to put away and bowled great together during the middle overs. In reply, we lost 2 wickets in the first over then 4/20 and looked to be in troubled waters but to the rescue came Modacer Momandi 65 and Matt Simpson 73no with grit and determination to steer us to victory with 10 overs remaining.

Next round we suffered our first defeat of the season to Sydney Uni in the tightest of matches. Our openers Zeeshaan Ahmed and Mansukh Singh put on a healthy 56 for the opening stand before Zeeshaan was out for 29, Mansukh was caught for 30 with the score on 70 before Modacer Momandi capped a great weekend with a brilliant 83 in support of Matt Simpson who carried his bat with 82no. Ethan Debono finished our innings off with 24 from just 12 balls to reach a very healthy 4-264 off 50 overs. However, Sydney Uni's Ben Mitchell got in the way with a magnificent 130no off 118 balls which got the students home with 3 balls to spare. The pick of our bowlers were Blake Pearson 2/43 and Brad Simpson 2/55.

The side took on the Parramatta at home and what a thriller it was. We won the toss and elected to bat first in great conditions and posted 304 runs. The confidence was high for a victory, but Parramatta almost proved too slippery with 302. Our top order clicked straight into top gear. Mansukh Singh hammered the ball from the outset and was a delight to behold in full flight with 72 off 82 with nine boundaries and two sensational sixes. Zeeshaan Ahmed scored 29. However, the day belonged to a rampaging Ethan De Bono who was at his dynamic best with a superlative 126 from 101 balls. De Bono batted for 105 minutes in an innings he will always remember. Matt Simpson compiled 36 and ran beautifully between the wickets with Ethan. This was crucial as the game developed. The Bulldogs were very confident with 300 plus in the bank and Liam Marshall added to that with his usual breakthrough claiming 3 wickets along with Blake Pearson chimed in with three poles and Ryan Clark with 2 wickets, however Parramatta fought valiantly, and it came down to the last over as Parramatta needed 28, then 4 off the last ball in a memorable victory!













POIDEVIN-GRAY SHIELD BATTING 2020-21

player	mat	inn	no	100s	50s	4s	6s	hs	runs	avg
Simpson, Matthew	6	6	2	0	2	20	3	82*	228	57.00
Singh, Mansukh	6	6	0	0	2	28	4	72	224	37.33
Debono, Ethan	4	4	1	1	0	9	12	126	195	65.00
Momandi, Modacer	5	5	0	0	2	13	1	83	183	36.60
Ahmed, Zeeshaan	6	6	0	0	1	18	4	79	165	27.50
Marshall, Liam	6	4	4	0	0	3	0	29*	43	43.00
Middleton, Cameron	6	6	0	0	0	0	0	16	35	5.83
Clark, Ryan	6	5	1	0	0	0	0	7	24	6.00
Freeman, Ryan	5	3	2	0	0	0	0	13*	18	18.00
Simpson, Bradley	6	1	1	0	0	0	0	6*	6	6.00
Felsch, Justin	1	1	0	0	0	0	0	1	1	1.00

POIDEVIN-GRAY SHIELD PARTNERSHIPS BY WICKET 2020-21

wkt	runs	players	round	opposition
1	96	Mansukh Singh - Zeeshaan Ahmed	1	Campbelltown-Camden
2	74	Mansukh Singh - Ethan Debono	5	Parramatta
3	95	Ethan Debono - Matthew Simpson	5	Parramatta
4	133	Modacer Momandi - Matthew Simpson	3	Sydney University
5	124	Matthew Simpson - Modacer Momandi	2	Hawkesbury
6	42	Modacer Momandi - Liam Marshall	6	Fairfield-Liverpool
7		No partnerships of 25 ru	uns or greater	
8		No partnerships of 25 ru	uns or greater	
9		No partnerships of 25 ru	uns or greater	
10		No partnerships of 25 ru	uns or greater	

Our last round game we defeated the Fairfield-Liverpool Lions convincingly at home. The Lions never really took the initiative against our fired-up attack. They battled their way to 154, which was well short of a competitive total. Very good early work by Liam Marshall silenced the Lions as he claimed 1/9 from an immaculate 5-over spell. Brad Simpson claimed 2/15, Ryan Clark went wicketless with his extremely accurate offies he conceded a meagre 24 runs to apply the pressure required to stall the Fairfield-Liverpool innings – totally frustrating the Lions and they never really recovered.

Rhys Ward claimed 1/27 from 6 useful overs whilst enthusiastic Koby Layton was in superb form and hunted down the Lions with 3/46 in a productive 9-over spell was a masterly effort. A special mention to Zeeshaan Ahmed who chimed in with 1/6 which excited the crowd. Matt Simpson had a great day behind the stumps with 3 smart catches and 2 lightning-like stumpings. In reply, Mansukh Singh got the Bulldogs off to a flier with a dashing 37 at the top of the order hammering 6 sizzling boundaries. Skipper Liam Marshall is renowned for his bowling but guided his team to victory with the willow. When the team needed him most, he took control and guided them to 155 with a brilliant 29 not out. Matt Simpson completed a wonderful weekend with a very responsible 28 whilst in form Modacer Momandi hammered 25 useful runs.

Making the semi-finals for the 3rd straight year is a nice achievement, however our match against Campbelltown-Camden was washed out and due to us running 4th on the ladder we didn't progress to the Thunder Conference Final. The whole team was extremely disappointed to end our campaign like this as we all felt we were a huge chance of winning the last game of the comp (Grand Final) but it shows how important winning all your 50 over matches are as they are worth 6 points, where T20 wins are only worth 3 points.

The whole group would like to thank Shane Cormack once again for being our manager, Dave Debono for scoring and even at times when Ethan wasn't playing and especially to all the volunteers who help during our home games by setting up the ground and having a canteen available. A special mention to Justin Felsch for your continuing support on game day whilst being injured for the whole season, the team really valued your commitment and energy towards the group.


To Matt Simpson, Ryan Clark, Cameron Middleton and Mansukh Singh who all bow out. Thank you for all your efforts in the past couple of years – it's unfortunate we couldn't collect any silverware during our time, however you all have left a great platform for the next group of players to come into the squad and continue the success that this team I believe really deserves.

See you all again next year!

Nick Carruthers

POIDEVIN-GRAY SHIELD BOWLING 2020-21

player	mat	overs	m	r	W	5wi	bbi	avg	str	ecn
Marshall, Liam	6	38	0	179	12	0	4/22	14.92	19.00	4.71
Simpson, Bradley	6	39.3	2	203	12	0	3/15	16.92	19.75	5.14
Clark, Ryan	6	48	2	193	7	0	2/24	27.57	41.14	4.02
Pearson, Blake	5	32	0	182	6	0	2/30	30.33	32.00	5.69
Layton, Koby	4	27	0	147	5	0	3/46	29.40	32.40	5.44
Ahmed, Zeeshaan	6	2	1	6	1	0	1/6	6.00	12.00	3.00
Ward, Rhys	1	6	1	27	1	0	1/27	27.00	36.00	4.50
Momandi, Modacer	5	10	0	66	1	0	1/13	66.00	60.00	6.60
Freeman, Ryan	5	19	0	118	1	0	1/57	118.00	114.00	6.21
Felsch, Justin	1	1	0	22	0	0	0/22	_	_	22.00



GREEN SHIELD

Firstly, I would like to thank Gary Crowfoot and James Bourne for their incredible help this year co-ordinating everything from Covid-safe numbers at the trials to the training sessions leading up to the start of the competition – it is greatly appreciated to have so much assistance in developing the youth of the club.

For the last 4 years Suresh has undeniably been the backbone of the AW Green Shield set-up at this great club along with his partner in crime, Milani. Their tireless work behind the scenes from corralling the parents to sit together, to the massive effort of setting out individual bagged lunches for the boys throughout the Covid period has not gone unnoticed – so thank you for your wonderful contribution.

A special mention to lain and Nic for the preparation help on match day enabling me to focus on the boys' roles. The 2020/21 campaign didn't quite end up the way it was pictured in the lead up to the first round. With the pre-season sessions cut in half due to the ever-changing landscape of the Covid situation, the boys toiled hard to little prevail. We had a couple very close games against Sydney University and Blacktown and couldn't manage to get over the line – but this was not through lack of hunger. The disappointment on the boys' faces said it all, especially after the closer games. In saying that we came up against some very strong opposition - some of the quickest bowlers I have seen at this level over my time and some of the more disciplined fielding performances that I have witnessed.

I believe the boys will have learnt many valuable lessons throughout the seven games as different situations would have been put in front of them that many would not have had the opportunity to tackle before i.e. the faster bowlers or the disciplined fielding displays. In the end, the boys pulled together and enjoyed the challenges that had been thrown their way.

Finally, I want the thank the Management Committee for the continued support and for providing what is needed to get the boys on the park.

To all the boys who played in this year's Green Shield team, I wish you all the best for the off-season and hope you all continue your cricket careers with this wonderful club. Chris Ridley, Coach











AW GREEN SHIELD BATTING 2020-21

player	mat	inn	no	100s	50s	4s	6s	hs	runs	avg
Raina, Arnav	7	6	0	0	2	20	2	77	189	31.50
Malcolm, Lachlan	4	4	1	0	1	6	0	76*	121	40.33
Louka, Daniel	7	7	0	0	0	4	0	19	81	11.57
Fitzjohn, Charlie	7	7	1	0	0	0	0	25	67	11.17
Weerasingham, Manoj	7	7	0	0	0	1	0	17	64	9.14
Penna, Bailey	6	6	2	0	0	3	0	13	52	13.00
Patel, Rohin	7	6	0	0	0	1	0	15	47	7.83
Jayawardana, Minol	5	5	1	0	0	0	0	17	44	11.00
King, Jordan	6	6	2	0	0	0	0	25*	44	11.00
Condon, Maximilian	6	6	0	0	0	0	0	9	30	5.00
Smith, Jake	2	2	0	0	0	1	0	11	19	9.50
Bhat, Roshan	5	5	0	0	0	0	0	10	14	2.80
Singh, Harjapan	6	2	1	0	0	0	0	9*	11	11.00
Kulkarni, Ronit	4	1	1	0	0	0	0	2*	2	2.00
Raza, Ilyaan	7	2	0	0	0	0	0	1	1	0.50















AW GREEN SHIELD PARTNERSHIPS BY WICKET 2020-21

wkt	runs	players	round	opposition
1	26	Maximilian Condon - Arnav Raina	5	Parramatta
2	111	Arnav Raina - Lachlan Malcolm	4	Blacktown Mounties
3	42	Manoj Weerasingham - Daniel Louka	5	Parramatta
4		No partnerships of 25 r	uns or greater	
5	26	Ilyaan Raza - Daniel Louka	1	Sydney University
6	25	Charlie Fitzjohn - Jordan King	4	Blacktown Mounties
7	32	Charlie Fitzjohn - Minol Jayawardana	2	St George
8		No partnerships of 25 r	uns or greater	
9		No partnerships of 25 r	uns or greater	
10		No partnerships of 25 r	uns or greater	

AW GREEN SHIELD BOWLING 2020-21

player	mat	overs	m	r	W	5wi	bbi	avg	str	ecn
Weerasingham, Manoj	7	41.4	4	134	10	0	3/34	13.40	25.00	3.22
Raza, Ilyaan	7	63	4	183	8	0	3/13	22.88	47.25	2.90
Penna, Bailey	6	40	7	142	7	0	2/22	20.29	34.29	3.55
Singh, Harjapan	6	48.3	5	176	7	0	3/20	25.14	41.57	3.63
Fitzjohn, Charlie	7	46	1	185	6	0	2/25	30.83	46.00	4.02
Kulkarni, Ronit	4	22	4	103	4	0	3/46	25.75	33.00	4.68
Kulkarni, Ronit	1	3	1	9	0	0	0/9	-	-	3.00
Jayawardana, Minol	5	2	0	11	0	0	0/11	-	-	5.50
King, Jordan	6	2	0	11	0	0	0/11	-	-	5.50
Malcolm, Lachlan	4	10	0	53	0	0	0/4	-	-	5.30
Smith, Jake	2	13	0	61	0	0	0/27	-	-	4.69

WOMEN'S CRICKET



The Bankstown Sports Women's Cricket Club 2020-21 season once again proved very successful. However, the club had to cope with COVID-19 global pandemic training and playing requirements although fortunately the season was not materially impacted due to COVID, as well as continuing to focus on player development as the playing strength continued to build. Unfortunately, the weather curtailed 1st Grades season when their elimination final was washed out without a ball being bowled.

The club fielded 4 sides this season being 1st, 3rd Grades and U18 Brewer Shield teams in the Women's Premier Cricket Competition and U15 Sixers Cricket League as well as contributing players in the Youth Championships representative teams. Congratulations to **Ashleigh** Gardner on winning the NSW Women's Premier Cricket First Grade Player of the Year award for this season & also to Ashleigh Gardner & Jannatul **Sumona** for being named in the NSW Women's Premier Cricket First Grade Team of the Year for this season – both outstanding achievements.

There was also a NSW Women's Premier Cricket First Grade Team of the Decade announced this season with Laura Wright (WK), Rhiannon Dick, Sarah Aley and Emma Newman selected in this team. We are grateful to these players for their commitment, support & obviously performances over the past 10 years and congratulate these players for being recognised by being selected in the team.

Unfortunately, due to COVID restrictions, most of the elite and representative teams were either not held this season or had very limited matches – hopefully these will return next season. Towards the end of this season there was a series of under-age matches played where **Tahlia Dunne & Angelina Genford**

represented NSW Metro U16 and U19 in matches against South Australia and Victoria. Also, this season our club had 8 junior players selected in Academy squads from U15 through to the U19 age groups. We continue to be extremely proud to have so many younger players in our club selected in these squads and are very pleased that the talents of so many of our younger players continue to be recognised outside our club.

Our thanks to Emma
Newman & Paul Stathis for
their work in coaching and
managing the junior teams
as well as parents who also
contributed to running these
teams. Our 1st and 3rd Grades,







as well as the Brewer Shield team, were also filled mainly with players who have made their way through our junior ranks over recent seasons which is confirmation that the Player Pathway in place within our club is allowing junior players the opportunity to develop their cricketing skills and giving them opportunities to play at higher levels.

In regard to player development, special acknowledgement to the Club's Coaching team led by dedicated Club Coach Sarah Aley – known to most of us as "Mitsy" – who also continued to play in the 1st Grade team. We have been privileged to have an ex-International, National League & WBBL player as our Club Coach. Coaching assistants including Club Legend Therese Stewart and Laura Wright, Gary Crowfoot and Chris

Ridley from the Bankstown
District Cricket Club also
contributed significantly
throughout the season as did
Chloe Butler who coached
the SCL team in the Spring
competition and parent coaches
including Gus Fernando,
Brendan Dunne, Paul Stathis,
David Gibson, Stephen Peters
and Venkatesh Thirupathy who
shared their expertise at training
or on game day.

The club also acknowledges the contributions of parents and players including Virginia Errington, Alanna Yates, Brianna Fraser and Stephen Peters who managed teams so well and to our brilliant 1st Grade scorer Jennifer Campbell who this season took over from Kerrie Dick.

Volunteers are such an integral part of any club and we are extremely fortunate to have so many committed

volunteers within our club. To this end our thanks to Virginia **Errington** who stepped into the role of Club Secretary this season having taken over from **Justin Newman** who had filled the role for numerous seasons. Virginia was meticulous in all the meetings held (and there were many this season due to both COVID and the number of new committee members) as well as handling all the correspondence and being the primary club contact point. Our appreciation also to **Gus** Fernando who stepped into the Vice-President role this season taking over from Gary **Penman** who had filled this role for even longer than Justin had been Secretary. Gus also assumed the role of Head of the Cricket Operations Committee and Head of Selectors during the season which was much appreciated. Thank You also





to Meegan Smith-Grant who once again filled the role of Club Treasurer handling all our income & expenditure meticulously. Finally, a special call out to Rose Whelan for not just maintaining supply of our current playing and training clothing, however, also researching for a potential full clothing refresh hopefully next season.

Our club's social media covering the club's publicity, website & facebook pages was operated extremely effectively by Emma Newman, Rose and Alice Whelan. Social media continues to be a crucial part in everyone being kept up-to-date on club activities. The publicity not only enhances the brand of our club, it also enhances the positioning of female cricket in our area.

Our thanks to all members of the club's Management Committee for their untiring efforts this season in enabling the club to operate so smoothly once again this season especially given the many uncertainties and additional administration requirements - everyone rolled up their sleeves and got on with it!

Unfortunately this season we had insufficient registrations to be able to field a 2nd Grade team – the club's Management Committee is working hard to recruit additional players for next season with the aim of once again being able to nominate 4 teams in the NSW Women's Premier Cricket Competition being a team in each of 1st, 2nd & 3rd Grade and Brewer Shield.

Once again this season a number of players from our club also achieved selections and WBBL06 competitions.
Congratulations to Sarah
Aley, Ashleigh Gardner, Erin
Burns, Maddie Penna, Katie
Mack and Erica Kershaw
who all played at the 1st Class
level this season with Ashleigh
also being a regular member
of the Australia Women's
Team. Our congratulations and
thanks to Sarah Aley ("Mitsy")
for your service to NSW &
Australia cricket following your
retirement from 1st class cricket
this season.

including playing in the WNCL

Our club also congratulates the Bankstown Men's Cricket Club on another successful season - we are very appreciative of the continued support we receive from the Men's Club – we are extremely fortunate to be associated with such a wonderful Men's Club.







Many people contributed to making this season such a success:

The Management Committee members included:

President: Robert Smith
Registrations: David Gibson
Vice-President: Gus Fernando
Publicity & Website: Emma
Newman

Secretary: Virginia Errington Junior Development: Samantha Devlin

Treasurer: Meegan Smith-Grant Club Coach: Sarah Aley

Committee members:

Marty Klumpp, Brian Freedman, Sharon Cooper, Rose Whelan.

Cricket Operations

Committee: Brendan Dunne / Gus Fernando (Chair), Sarah Aley, Paul Stathis, Roger Errington. Team Managers: 1st Grade: Virginia Errington; 3rd Grade: Brianna Fraser, Alanna Yates; Brewer Shield: Stephen Peters. Scorers: 1st Grade: Jennifer Campbell; 3rd Grade: Denise Martin, Andrew Martin, Belinda Gibson; Brewer Shield: Lyn Stathis, Denise Martin; SCL: David Dancy, Brad Abrook, Jennene Abrook. Coaches: Sarah Aley, Emma Newman, Therese Stewart, Laura Wright, Brendan Dunne, Paul Stathis, Stephen Peters, Chloe Butler, Clint Gaughan, Chris Lauchlan Craig Stevens, Venkatesh Thirupathy, Maeve Martin.

Captains: Club Capt.: Sarah Aley; 1st Grade: Samantha Devlin; 3rd Grade: Brianna Fraser; Brewer Shield: Chrissa Stathis. The club congratulated

Melissa & Gary Penman on
being recognised in 2019-20
with Life Membership. The
club continues to be supported
by all Life Members Sharon
Cooper, Megan Wilson, Therese
MacGregor, Sue Hewitt and
Richard Phillips.

Finally, the club once again acknowledges the ongoing support Bankstown Sports
Club provides including the Sporting section led by Marie Kanaan and Shannon Hartley as well as Marty Klumpp,
Beverley and Richard Phillips. Our club continues to be extremely proud and grateful to be part of Bankstown Sports
Club and appreciates all the support provided to our club in so many ways.



The major award winners for the 2020-21 season included:

Dick Phillips Award (for Outstanding Performance) Maddie Penna (117 runs off 104 balls vs Sydney)

Rookie of the Year (for best 1st year player to the club) Chrissa Stathis

President's Award Emma Newman

Megan Wilson Award (Wicket Keeper of the Year) Maeve Martin (10 wk catches, 4 stumpings, 8 ro)

Max McLeay Memorial Award (U18 Player of the Year) Mridula Thirupathy

Representative Awards:

Australia Ashleigh Gardner, Erin Burns NSW Breakers Ashleigh Gardner, Erin Burns

Sydney Sixers Ashleigh Gardner, Erin Burns, Sarah Aley ACT Meteors Katie Mack, Maddie Penna, Erica Kershaw

Adelaide Strikers Katie Mack, Maddie Penna

Melbourne Renegades Erica Kershaw

NSW U16 Metro XI Tahlia Dunne

Player service awards for 18+ games played during 2020-21 season:

26 Matches: Rosalyn Ou 25 Matches: Maeve Martin

19 Matches: Solonaima Aoina, Litara Aoina



Service Loyalty Awards:

5 Years Felicia Aoina, Solonaima Aoina, Litara Aoina, Tyra Cooper, Rosalyn Ou, Brinly Peters

10 Years Prudence Roebuck, Ashleigh Gardner

15 Years Samantha Devlin, Emma Newman

20 Years Sarah Aley, Melissa Penman

Outstanding Performances:

Batting:

Madeline Penna 1st Grade Rd 15 v Sydney 14/2/21 Bankstown Oval 117 runs off 104 balls (16 x 4s)

Erica Kershaw 1st Grade Rd 17 v Parramatta 28/2/21 Merrylands Oval 99 runs off 100 balls

Bowling:

Jannatul Sumona 1st Grade Rd 13 v Gordon 31/1/21 Bankstown Oval 5 wickets (8.3/1/5/21)

NSW Women's Premier Cricket "Team of the Decade":

Laura Wright (WK) Rhiannon Dick Sarah Aley Emma Newman

Club Contribution Acknowledgement:

Gary Penman Kerrie Dick Rob Mack Justin Newman

Robert Smith, President - May 2021

Awards 2020-21

_	\sim		
lst	Gra	d	e

201 011111	
Batting Award	Ashleigh Gardner 280 runs @ av 56.00
Bowling Award	Jannatul Sumona 20 wickets @ av 17.50
Fielding Award	Tahlia Dunne
Player of Year	Jannatul Sumona

3rd Grade 40 over competition			
Batting Award	Maeve Martin 94 runs @ av 31.33		
Bowling Award	Brianna Fraser 5 wickets @ av 9.40		
Fielding Award	Litara Aoina		
Player of Year	Alanna Yates & Rosalyn Ou (11.40 points each)		

3rd Grade T20 competition			
Batting Award	Maeve Martin 113 runs @ av 18.83		
Bowling Award	Hannah Gibson 9 wickets @ av 8.78		
Fielding Award	Brianna Fraser		
Player of Year	Hannah Gibson		

U15 Sixers Cricket League Spring			
Batting Award	Katie Abrook 102 runs @ av 34.00		
Bowling Award	Katie Abrook 5 wickets @ av 9.60		
Fielding Award	Bismah Choudhry		
Player of Year	Katie Abrook		

U15 Sixers Cricket League Summer			
Batting Award	Jessica Robertson 57 runs @ av 28.50		
Bowling Award	Jessica Robertson 5 wickets @ av 6.80		
Fielding Award	Marium Mahmood		
Player of Year	Jessica Robertson		

Mollie Dive – U13 DCA competition

Batting Award	Syeda Bareen Haider 63 runs @ av 15.75
Bowling Award	Bella Stevens 13 wickets @ av 6.85
Fielding Award	Summer Hession
Player of Year	Rayani Jayawardana

U18 Brewer Shield	
Batting Award	Mridula Thirupathy 375 runs @ av 25.00
Bowling Award	Brinly Peters 17 wickets @ av 12.00
Fielding Award	Maeve Martin
Player of Year	Mridula Thirupathy

BankstownSports

Members Get Benefits!

Enjoy express sign-in with your digital card

Exclusive App only offers

Member / Non Member pricing

Birthday Rewards

New Years Rewards





BirrongSports BaulkhamHillsSports BankstownSportsBowls TheAcresClub AuburnTennisClub

FIRST GRADE PLAYERS AND CAP NUMBERS 1951 to 2019/20

48

47 Jeff Hickey

49 Ken Gray 50 Norm Morrissey 51 Alan McDonald 52 Les White 53 Dion Bourne

Charlie Smithers

	951 TO
1	Fred Johnston
2	Roy Amson
3	Ron Briggs
4	George Connelly
5	Bill Gibson
6	Jack Giffen
7	Herb Harris
8	Ted Miller
9	Ron Nay
10	Jack Theobald
11	Bruce Urry
12	George Allen
13	Ray DeFries
14	Bill Devine
15	Ron Duncan
16	Max Fox
17	Neil Holden
18	Roy McHarg
19	Lloyd Thomas
20	Arthur Asquith
21	Bill Britton
22	Noel Carroll
23	Ern Condran
24	Kevin Lang

25

26 27

28

29

30 31

32

33

34 35

36

37

38

39

40

41

42

43

45

46

54	Don Breeze
55	Roger Ingham
56	Don Jones
57	Barry Bates
58	Dave Cathro
59	Bobby Justice
60	Graham McMillan
61	Paul Scahill
62	Arthur Taylor
63	Bob Pareezer
64	David Paull
65	Kevin Tyson
66	John Dunn
67	Joe French
68	John Corbett
69	Geoff Doyle
70	Ken Ferguson
71	Harry Bunton
72	Wayne Boardman
73	Bob Byrne
74	Ron Erickson
75	Greg Hinks
76	Brian Lewis
77	Bob LeFevre
78	John Convery
79	Les Johns
80	Greg Beisler
81	Mick Stephenson
82	Paul Fitzpatrick
83	lan King
84	Dennis Madden
85	Bill Palmer
86	Ken Thorpe
87	lan Gorman
88	Bob Lamaro
89	Ken Jones
	55 56 57 58 59 60 61 62 63 64 65 66 67 68 69 70 71 72 73 74 75 76 77 78 79 80 81 82 83 84 85 86 87 88 88 88 88 88 88 88 88 88

93	lan Madden
	Garry Heggie
	Ken Scully
96	John Bull
97	Bob Grange
98	Dick McDermott
	Barry Thebridge
	Bob Holland
	Graham Robinso
	Kevin Chevell
	Ken Robinson
	Ken Dixon
	Nev Girardin
	Trevor McDonald
	Laurie D'Costa
	Alan Lamb
	Bob Wyatt
	Les Andrews
	Clayton Jones
	Mark Fisher
	Steve Small
	John Brand
	Graeme Pitty
	Graham Thorpe
	Ken McDonald
	Bob Vidler
	Ross Wheatley
	Mick Maude
	Frank Cicutto
	Chris Heywood
	Greg Irvine
	Rod Bower
	Luke Orlovich
	Ian Davis
	Ken Ferris
128	Geoff Spotswood
	Martin Vaughan
	Paul Talbot
	Alan Hamblen
	Kevin Everson
	Peter Summers
	Gary Crowfoot
	Steve Smith

136 Brett McKirdy

137 Glen Tyndall

138 Lee Sterrey



90 Len Pascoe

Jeff Thomson

Tony Radanovic

Graham Sylvester

Bruce Webster

Bobby Madden



169 Todd Crameri 170 Mark Freedman 171 Brett Patman 172 Brett Hugo 173 Steve Moss 174 Ken Hall 175 Scott Thompson 176 Mick Bartley 177 Glenn Cubitt 178 Scott Philipson 179 Steve Dignam 180 Sean Pope 181 Rob Luc 182 Steve Luc 183 Brett Flliott 184 Chris Madden 185 Darryn Bull 186 Greg Trevena 187 Kevin Roberts 188 Ben Smith 189 Scott Vidler

190 Danny Waugh

192 Nathan Bracken

191 Scott Grant

193 Shane Deitz

196 Sean McKiernan 197 Dean Magee 198 Gary Baldwin 199 Kym Beazleigh 200 Graeme Smith 201 Jason Deitz 202 Anthony Smith 203 Shane Duff 204 Damien Benson 205 Grant Roden 206 David Sidie 207 Paul Clarke 208 Matt Betsev 209 Paul Maraziotis 210 Vaughan Williams 211 Hilal Dannaoui 212 Daniel Moy 213 Troy Brown 214 James Allsopp 215 Chris Gane 216 Scott Jamieson 217 Andrew O'Brien 218 Brad Roworth 219 Aaron Bird 220 Michael Bright

221 Craig Parkinson

222 Clintin Price 223 Peter Dugmore 224 Gian Scuglia 225 Darren Ettridge 226 James Bourne 227 Bevan Van Blerk 228 Pat Darwen 229 Gavin Atkin 230 Simon Keen 231 Daniel Burns 232 Chris Small 233 Chris Ridlev 234 Brett Van Deinsen 235 Scott Truashiem 236 Mick Polson 237 Anthony Sams 238 Dave Ward 239 Jackson Bird 240 Jerry Cassell 241 Byron Hackshall 242 Dean Burke 243 Jarrad Burke 244 Tim Freeburn 245 Daniel McLauchlan 246 Ben Smith 247 Daniel Sams 248 Luke Reece 249 Jake Cormack 250 Brett Collison 251 Philip Wells 252 Nick Carruthers 253 Mitchell Phelps 254 Tim Burns 255 Daniel Solway 256 Daniel Harding 257 Alex Patterson 258 Darryl Tuffey 259 Nathan McAndrew 260 Harry Gurney 261 Ryan Beaven 262 Andrew Jamieson 263 Ashley Paddison 264 Aaron Yabsley 265 Mark Stoneman 266 Matt Smith 267 Ethan Leten

268 Michael Stretton 269 Michael Arblaster 270 Kerrod White 271 Jason Haywarrd 272 Ayden Brown 273 Mitch Farag 274 Rhys Williams 275 Adam Covte 276 Brendan Smith 277 Daniel Hayes 278 David Lozinski 279 Thomas Sowden 280 Mitch Brown 281 Mitch Claydon 282 Luke Docherty 283 Joel Brockley 284 Alistair McDermott 285 KyleBrockley 286 Ben Le Bas 287 Ben Taylor 288 Matt Simpson 289 Wallace Marshall 290 Tushaar Gard 291 Peter Dignam 292 Liam Marshall 293 Brad Simpson 294 Matthew Waite 295 Ryan Clark 296 Jake Fawcett 297 Jarred Lysaught 298 Cameron Middleton 299 Zeeshaan Ahmed 300 Daniel Nicotra 301 Matt Bursa 302 Mitch Hinds 303 Dayne Heward 304 Mansukh Singh

CURRENT PLAYERS' CAREER STATISTICS FOR BANKSTOWN DISTRICT CRICKET CLUB

	RUNS			WICK	ETS			RUNS			WICK	ETS	
	1st	Lower	TOTAL	1st	Lower	TOTAL		1st	Lower	TOTAL	1st	Lower	TOTA
Z Ahmed	718	2688	3406		5	5	R Kulkami		3	3		5	
R Alam		526	526				K Layton		370	370		129	12
B Ali		689	689		44	44	B Le Bas	229	2387	2616	53	99	15
Z Ali		51	51		3	3	E Leten	364	3842	4206		38	3
H Barrett		291	201		33	33	D Louka		88	88			
J Bilimoria		2192	2192		155	155	T Low		83	83			
R Bhat		14	14				N McAndrew	2686	538	3224	269	56	32
A Bird	4144	357	4501	408	31	439	J Malcolm		1012	1012		19	1
J Bourne	26	6838	6864		15	15	R Malcolm		926	926			
J Brockley	73	2281	2354				L Marshall	141	159	300	70	128	19
M Brown	2569		2569	79		79	A Melnyk		520	520		24	2
D Burns	501	519	1020	70	102	172	C Middleton	50	1928	1978			
M Bursa	19	47	66	10	33	43	M Momandi		476	476		2	
D Carr		63	63		57	57	D Nictora	656	386	1042	10	6	1
N Carruthers	3301		3301				R Patel		246	246			
J Cheedham		88	88		29	29	B Pearson		685	685		113	11
B Christensen		3690	3690		50	50	B Penna		75	75		13	1
B Clarke		1524	1524		14	14	J Perera		1235	1235			
R Clark	1	573	574	1	55	56	B Polkinghorne		145	145		71	7
T Clark		345	345		71	71	E Prideaux		571	571		6	
M Clissold		97	97		17	17	A Raina		858	858			
M Condron		71	71				T Ramage		1183	1183		3	
J Cormack	3168	2844	5948		4	4	I Raza		1	1			
E De Bono		1218	1218				C Ridley	1064	5698	6762		1	
M Dedes		1162	1162		6	6	M Salman		6	6		17	1
M Ejaz		41	41		18	18	S Shahid		568	568			
J Felsch		585	585		11	11	B Simpson	62	92	154	49	66	11
C Fitzjohn		152	152		24	24	M Simpson	115	2502	2617			
R Freeman		742	742		32	32	M Singh	14	2452	2466		21	2
A Gotsis		122	122				H Singh		14	14		18	1
B Handunneththi		862	862		67	67	P Sivapragasam		242	242		35	3
G Haka		75	75		17	17	D Slane		696	696		84	8
N Hebeston		167	194		33	33	J Smith		19	19			
D Heward	5	485	490	5	187	192	D Solway	5650	2487	8137		2	
L Hewitt		105	105		25	25	C Stefanish		407	407		149	14
M Hinds	276	1209	1485				B Taylor	985	119	1104	166	8	17
M Jayawardana		44	44				M Weerasingham		878	878		27	2
L Johnson		415	415				S Weerasingham		920	920		25	2
M Kelly		2196	2196		204	204	N Wijewardene		2278	2278		152	15
J King		44	44				,						
A Kouventaris		2426	2426		57	57	Please note: Metropolis	tan Cup (6th	Grade) figu	res are not	included a	bove	





BankstownSports.com 8 Greenfield Parade, Bankstown | 275 | 9722 9888

HONOUR BOARD AND STATISTICS UPDATE

SPECIAL NOTE RE STATISTICS: In order to align with MyCricket reports and the usual practice of a majority of DCA clubs, the career records of current (page to left) and honour board-listed players (below) have now been adjusted to include A.W. Green Shield and Poidevin-Gray Shield performances.

Highlights from this season's performances include...



Daniel Solway

To go with his 5000 runs (5650) in 1sts, Daniel has passed 8000 runs (8137) in all grades.



Aaron Bird

Birdy has now achieved the double of 4000 runs (4144) and 400 wickets (408) in 1st grade.



Nick Carruthers

Nick's great form continued

– passing 3000 runs (3301) in

1st grade meaning he is now

on the honour board.



Jake Cormack

Jake's return coincided with his terrific season with the bat – which sees him passing 3000 runs (3168) in 1st grade and 5000 runs (5948) in all grades.

A double entry on the honour board.



Chris Ridley

Chris's runs in all grades has soared to 6762.

Those nearing personal milestones include:

Dayne Heward

192 wickets in all grades

Liam Marshall

196 wickets in all grades


Cameron Middleton

1978 runs in all grades

Ben Taylor

166 wickets in 1st grade





PLAYERS WHO HAVE REPRESENTED

WHILE PLAYING FOR

BANKSTOWN DISTRICT CRICKET CLUB

The following statistics were added in 2002/03 after extensive work by Michael C. Stephenson and Brian Freedman using available reference sources. Please accept our apologies for any errors or omissions and let us know about them so they can be corrected for future prints.

Player and Year F	-irst Hepresented	Player and Year Firs	st Represented	Player and Year Fi	rst Hepresented
AUSTRALIA		AUSTRALIA UNDER 16		NSW COUNTRY/ACT	
G Thomas	1960-61	B Dickinson	2015-16	M Phelps	2014-15
J Thomson	1972-73	T Sowden	2015-16	N McAndrew	2014-15
L Pascoe	1976-77	B Simpson	2017-18	K White	2015-16
S Smith	1982-83	N. Radhakrishan	2017-18	D Solway	2016-17
S Waugh	1984-85			B Taylor	2018-19
M Waugh	1988-89	NEW SOUTH WALES			
W Holdsworth	1992-93	R Amson	1952-53	NSW 2ND X1/FUTUR	RES LEAGUE
		R Briggs	1952-53	R Briggs	1954-55
USTRALIAN X1		G Thomas	1957-58	R Nay	1955-56
R Briggs	1953-54	R Madden	1959-60	L Pascoe	1973-74
G Thomas	1959-60	J Thomson	1972-73	B Thebridge	1973-74
D Freedman	1992-93	L Pascoe	1974-75	R Bower	1982-83
		R Vidler	1977-78	B McKirdy	1983-84
USTRALIA 'A'		I Davis	1979-80	M Waugh	1984-85
S Waugh	1995-96	S Smith	1981-82	W Holdsworth	1987-88
D Freedman	1995-96	R Bower	1983-84	S Prestwidge	1989-90
S Thompson	1995-96	S Waugh	1984-85	P Talbot	1989-90
C Richards	1998-99	M Waugh	1985-86	D Freedman	1991-92
		S Small	1987-88	S Thompson	1992-93
USTRALIA UNDER 19		W Holdsworth	1988-89	K Roberts	1993-94
S Waugh	1983-84	D Freedman	1991-92	S Pope	1994-95
M Waugh	1983-84	K Roberts	1994-95	DP Waugh	1995-96
S Prestwidge	1986-87	S Thompson	1994-95	M Betsey	2000-01
W Holdsworth	1986-87	DP Waugh	1995-96	P Maraziotis	2000-01
N Bracken	1995-96	C Richards	1995-96	V Williams	2001-02
A Bird	2002-03	N Bracken	1998-99		
M Bright	2002-03	V Williams	2001-02	M Bright	2002-03
S Keen	2005-06	A Bird	2005-06	A Bird	2002-03
D Burns	2006-07	S Keen	2009-10	S Keen	2008-09
B Smith	2015-16	D Solway	2019-20	D Burns	2008-09
L Marshall	2018-19	N McAndrew	2019-20	J Bird	2009-10
B Simpsom	2019-20			C Small	2010-11
				P Wells	2013-14
AUSTRALIA INDIGENOL	JS			D Solway	2014-15
Brendan Smith	2017-18				

Player and Year First Represented		Player and Year Firs	st Represented	Player and Year First Represented		
NSW Twenty20/Sydney	Thunder	NSW UNDER 17		NSW UNDER 19		
S Keen	2008-09	C Hughes	1986-87	S Waugh	1981-82	
N McAndrew	2015-16	B Hugo	1986-87	M Waugh	1982-83	
		S Collins	1990-91	D Freedman	1982-83	
NSW Colts		D J Waugh	1991-92	S Prestwidge	1985-86	
R Nay	1955-56	G Trevena	1991-92	D Mitchell	1985-86	
B Bates	1961-62	S Deitz	1991-92	W Holdsworth	1986-87	
R LeFevre	1965-66	S McKiernan	1995-96	G Lovett	1986-87	
I Gorman	1968-69	L Piper	1995-96	R Luc	1991-92	
T Radanovic	1968-69	B Roworth	1999-00	G Trevena	1992-93	
L Pascoe	1968-69	J Allsopp	2000-01	V Williams	1994-95	
B Thebridge	1971-72	S Jamieson	2001-02	N Bracken	1994-95	
R Vidler	1979-80	S Keen	2002-03	S McKiernan	1996-97	
G Pitty	1979-80	P Darwen	2003-04	K Beazleigh	1997-98	
R Bower	1979-80	R Beaven	2003-04	T Brown	1999-00	
S Smith	1979-80	C Bennett	2004-05	B Roworth	2001-02	
B McKirdy	1979-80	D Burns	2004-05	J Allsopp	2001-02	
G Crowfoot	1983-84	C Ridley	2004-05	M Bright	2002-03	
S Waugh	1984-85	C Small	2004-05	A Bird	2002-03	
M Waugh	1984-85	A Sams	2005-06	S Jamieson	2003-04	
D Freedman	1984-85	B Smith	2009-10	P Darwen	2004-05	
S Prestwidge	1986-87	D Solway	2011-12	S Keen	2005-06	
W Holdsworth	1988-89	A Brown	2012-13	D Burns	2005-06	
S Thompson	1992-93	D Hayes	2014-15	C Ridley	2006-07	
G Trevena	1994-95	B Smith	2014-15	C Small	2006-07	
S Deitz	1995-96	D Lozinski	2014-15	A Sams	2007-08	
N Bracken	1995-96	T Sowden	2016-17	B Smith	2011-12	
J Allsopp	2001-02	L Marshall	2017-18	D Sams	2011-12	
A Bird	2002-03	Z Ahmed	2018-19	J Cormack	2012-13	
M Bright	2003-04			Brendan Smith	2015-16	
		NSW UNDER 16		T Sowden	2016-17	
		S Grant	1983-84	W Marshall	2017-18	
		W Holdsworth	1984-85	L Marshall	2019-20	
		G Lovett	1984-85	B Simpson	2019-20	
		D P Waugh	1984-85	Z Ahmed	2019-20	





PLAYERS WHO HAVE SCORED 3000 RUNS IN 1ST GRADE

NAME	SEASONS	INNINGS	NOT OUTS	RUNS	AVG.
D P Bourne	1960/61- 1979/80	311	24	8149	28.39
C Richards	1996/97 – 2007/08	193	27	7415	44.94
S Thompson	1990/91 – 2009/10	249	35	6793	31.73
B Urry	1951/52 – 1966/67	218	24	6089	31.00
D P Waugh	1987/88 – 1997/98	190	24	5903	35.56
P Wells	2011/12 - 2016/17	128	20	5407	50.06
D Solway	2013/14 - 2019/20	150	17	5363	35.75
S Small	1973/74 – 1995/96	165	29	5297	35.94
G Crowfoot	1979/80 - 1992/93	186	19	4984	29.84
R Bower	1977/78 – 1985/86	140	19	4918	41.15
R Briggs	1951/52 – 1964/65	123	10	4815	42.61
T McDonald	1972/73 – 1984/85	198	20	4739	25.60
K Roberts	1993/94 -1999/2000	123	18	4680	44.57
G Thomas	1954/55 – 1965/66	107	22	4276	50.30
R Vidler	1974/75 – 1986/87	196	27	4204	24.90
A Bird	2002/03 - 2019/20	209	37	4130	24.01
P Maraziotis	1999/00 - 2004/05	110	22	4129	46.92
J Burke	2009/10 - 2016/17	150	18	4127	30.87
M Waugh	1982/83 – 2003/04	110	9	3899	38.60
J Dunn	1963/64 – 1977/78	194	21	3889	22.50
DJ Waugh	1990/91 – 2010/11	136	28	3845	35.60
J Giffen	1951/52 – 1958/59	107	11	3421	35.26
R Madden	1958/59 – 1971/72	148	10	3316	24.00
V Williams	1993/94 – 2004/05	90	4	3093	35.96
J Cormack	2008/09 - 2020/21	119	16	3168	30.75

PLAYERS WHO HAVE SCORED

DOUBLE CENTURIES IN 1ST GRADE

Dean Waugh	226*	Hawkesbury	1991/92
	210	North Sydney	1995/96
C Richards	203*	Western Suburbs	1996/97
	200*	Gordon	2004/05
S Pope	275	Hawkesbury	1993/94
K White	226*	Hawkesbury	2015/16
S Smith	215*	Sydney	1981/82





PLAYERS WHO HAVE SCORED 5000 RUNS IN ALL GRADES

M Grant 1981/82 – 2012/13 387 111 10700 38.76 G Spotswood 1977/78 – 2016/17 466 64 10579 26.31 D P Bourne 1960/61 – 1980/81 346 31 9131 28.98 D Magee 1990/91 – 2016/17 334 33 8838 29.36 K Ferris 1968/69 – 1997/98 442 66 8820 23.45 J Dunn 1960/61 – 1983/84 390 38 8365 23.76 A O'Brien 1995/96 – 2016/17 306 26 8256 29.48 D P Waugh 1982/83 – 1997/98 296 31 8229 31.05 D Solway 2008/09 – 2019/20 251 42 8137 38.93 S Thompson 1987/88 – 2009/10 302 41 8087 30.98 G Crowfoot 1975/76 – 1995/96 330 50 8058 28.77 S Small 1974/75 – 1985/96 240 35 7681 37.46 D Thompson	NAME	SEASONS	INNINGS	NOT OUTS	RUNS	AVG.
D P Bourne 1960/61 - 1980/81 346 31 9131 28.98 D Magee 1990/91 - 2016/17 334 33 8838 29.36 K Ferris 1968/69 - 1997/98 442 66 8820 23.45 J Dunn 1960/61 - 1983/84 390 38 8365 23.76 A O'Brien 1995/96 - 2016/17 306 26 8256 29.48 D P Waugh 1982/83 - 1997/98 296 31 8229 31.05 D Solway 2008/09 - 2019/20 251 42 8137 38.93 S Thompson 1987/88 - 2009/10 302 41 8087 30.98 G Crowfoot 1975/76 - 1995/96 330 50 8058 28.77 S Small 1975/76 - 1995/96 240 35 7681 37.48 D Thompson 1976/77 - 2006/07 350 24 7670 23.52 C Richards 1996/97 2007/08 193 27 7415 44.94 MC Stephenson 1962/63 - 1984/85 334 25 7130 23.07 J Bourne 1996/97 - 2019/20 303 18 6864 24.08 DJ Waugh 1990/91 - 2010/11 253 43 6827 32.50 C Ridley 2003/04 - 2020/21 222 25 6762 34.32 B Urry 1951/52 - 1974/75 244 26 6574 30.15 C Gane 1998/99 - 2010/11 218 24 6554 33.78 A Divall 1990/81 - 1996/97 236 18 6296 28.88 J Theobald 1951/52 - 1970/71 233 36 6281 31.88 S Dignam 1984/85 - 2003/04 254 25 6263 27.34 A Smith 1990/91 - 2004/05 230 14 6132 28.38 R Vidler 1972/73 - 1986/87 274 38 5924 25.10 G Thomas 1953/54 - 1966/66 142 30 5861 52.33 R Vidler 1972/73 - 1986/87 224 25 5448 28.2 P Wells 2011/12 - 2016/17 223 24 5527 28.02 L Recce 2005/6 - 2016/17 223 24 5527 28.02 L Recce 2005/6 - 2016/17 223 24 5527 28.02 L Recce 2005/6 - 2016/17 223 24 5527 28.02 L Recce 2005/6 - 2016/17 18 214 25 5448 28.82 P Wells 2011/12 - 2016/17 128 20 5407 50.00 D Mitchell 1982/83 - 1993/94 195 26 5202 30.84 S Cusick 1981/82 - 2005/06 253 41 5196 24.50	M Grant	1981/82 – 2012/13	387	111	10700	38.76
D Magee 1990/91 - 2016/17 334 33 8838 29.36 K Ferris 1968/69 - 1997/98 442 66 8820 23.45 J Dunn 1960/61 - 1983/84 390 38 8365 23.76 A O'Brien 1995/96 - 2016/17 306 26 8256 29.48 D P Waugh 1982/83 - 1997/98 296 31 8229 31.05 D Solway 2008/09 - 2019/20 251 42 8137 38.93 S Thompson 1987/88 - 2009/10 302 41 8087 30.98 G Crowfoot 1975/76 - 1995/96 330 50 8058 28.77 S Small 1975/76 - 1995/96 240 35 7681 37.46 D Thompson 1974/75 - 1985/86 240 35 7681 37.46 D Thompson 1976/77 - 2006/07 350 24 7670 23.52 C Richards 1996/97 - 2007/08 193 27 7415 44.94 MC Stephenson 1962/63 - 1984/85 334 25 7130 23.07 J Bourne 1996/97 - 2019/20 303 18 6864 24.08 DJ Waugh 1990/91 - 2010/11 253 43 6827 32.50 C Ridley 2003/04 - 2020/21 222 25 6762 34.32 B Urry 1951/52 - 1974/75 244 26 6574 30.15 C Gane 1998/99 - 2010/11 218 24 6554 33.78 A Divall 1980/81 - 1996/97 236 18 6296 28.88 F Vidler 1972/73 - 1986/87 274 38 5924 25.10 G Thomas 1953/54 - 1965/66 142 30 5861 52.33 J Cormack 2008/09 - 2020/21 214 34 5656 30.75 A Smith 1990/91 - 2004/05 230 14 6132 28.38 R Vidler 1972/73 - 1986/87 274 38 5924 25.10 G Thomas 1953/54 - 1965/66 142 30 5861 52.33 J Cormack 2008/09 - 2020/21 214 34 5656 30.75 A Ellis 1953/54 - 1965/66 142 30 5861 52.33 J Cormack 2008/09 - 2020/21 214 34 5656 30.75 A Ellis 1953/54 - 1965/66 142 30 5861 52.33 J Cormack 2008/09 - 2020/21 214 34 5656 30.75 A Ellis 1953/54 - 1965/66 142 55 5448 28.82 P Wells 2011/12 - 2016/17 223 24 5527 28.02 L Reece 2005/6 - 2017/18 214 25 5448 28.82 P Wells 2011/12 - 2016/17 128 20 5407 50.00 D Mitchell 1982/83 - 1993/94 195 26 5202 30.84 S Cusick 1981/82 - 2005/06 253 41 5196 24.50	G Spotswood	1977/78 – 2016/17	466	64	10579	26.31
K Ferris 1968/69 – 1997/98 442 66 8820 23.45 J Dunn 1960/61 – 1983/84 390 38 8365 23.76 A O'Brien 1995/96 – 2016/17 306 26 8256 29.48 D P Waugh 1982/83 – 1997/98 296 31 8229 31.05 D Solway 2008/09 – 2019/20 251 42 8137 38.93 S Thompson 1987/88 – 2009/10 302 41 8087 30.98 G Crowfoot 1975/76 – 1995/96 330 50 8058 28.77 S Small 1976/76 – 1996/97 260 40 7829 35.58 R Bower 1974/75 – 1985/86 240 35 7681 37.46 D Thompson 1976/77 – 2006/07 350 24 7670 23.52 C Richards 1996/97 – 2007/08 193 27 7415 44.94 MC Stephenson 1966/97 – 2007/08 193 27 7415 44.94 MC Stephenson 1966/97 – 2019/20 303 18 6864 24.08 D J Waugh 1990/91 – 2010/11 253 43 6827 32.50 C Ridley 2003/04 – 2020/21 222 25 6762 34.32 B Urry 1951/52 – 1974/75 244 26 6574 30.15 C Gane 1998/99 – 2010/11 218 24 6554 33.78 A Divall 1980/81 – 1996/97 236 18 6296 28.88 S Dignam 1984/85 – 2003/04 254 25 6263 27.34 A Smith 1990/91 – 2004/05 230 14 6132 28.38 R Vidler 1972/73 – 1986/87 274 38 5924 25.10 G Thomas 1953/54 – 1965/66 142 30 5861 52.33 J Cormack 2008/09 – 2020/21 214 34 5656 30.75 A Ellis 1953/54 – 1966/66 142 30 5861 52.33 J Cormack 2008/09 – 2020/21 214 34 5656 30.75 A Ellis 1953/54 – 1966/66 142 30 5861 52.33 J Cormack 2008/09 – 2020/21 214 34 5656 30.75 A Ellis 1953/54 – 1966/66 142 30 5861 52.33 J Cormack 2008/09 – 2020/21 214 34 5656 30.75 A Ellis 1953/54 – 1966/66 142 30 5861 52.33 J Cormack 2008/09 – 2020/21 214 34 5656 30.75 A Ellis 1953/54 – 1966/66 142 55 5448 28.82 P Wells 2011/12 – 2016/17 128 20 5407 50.00 D Mitchell 1982/83 – 1993/94 195 26 5202 30.84 S Cusick 1981/82 – 2005/06 253 41 5196 24.50 T McDonald 1972/73 – 1986/87 213 20 5127 26.56	D P Bourne	1960/61 – 1980/81	346	31	9131	28.98
J Dunn 1960/61 – 1983/84 390 38 8365 23.76 A O'Brien 1995/96 – 2016/17 306 26 8256 29.48 D P Waugh 1982/83 – 1997/98 296 31 8229 31.05 D Solway 2008/09 – 2019/20 251 42 8137 38.93 S Thompson 1987/88 – 2009/10 302 41 8087 30.98 G Crowfoot 1975/76 – 1995/96 330 50 8058 28.77 S Small 1975/76 – 1996/97 260 40 7829 35.58 R Bower 1974/75 – 1985/86 240 35 7681 37.46 D Thompson 1976/77 – 2006/07 350 24 7670 23.52 C Richards 1996/97 – 2007/08 193 27 7415 44.94 MC Stephenson 1962/63 – 1984/85 334 25 7130 23.07 J Bourne 1996/97 – 2019/20 303 18 6864 24.08 DJ Waugh	D Magee	1990/91 – 2016/17	334	33	8838	29.36
A O'Brien 1995/96 - 2016/17 306 26 8256 29.48 D P Waugh 1982/83 - 1997/98 296 31 8229 31.05 D Solway 2008/09 - 2019/20 251 42 8137 38.93 S Thompson 1987/88 - 2009/10 302 41 8087 30.98 G Crowfoot 1975/76 - 1995/96 330 50 8058 28.77 S Small 1975/76 - 1996/97 260 40 7829 35.58 R Bower 1974/75 - 1985/86 240 35 7681 37.46 D Thompson 1976/77 - 2006/07 350 24 7670 23.52 C Richards 1996/97 - 2007/08 193 27 7415 44.94 MC Stephenson 1962/63 - 1984/85 334 25 7130 23.07 J Bourne 1996/97 - 2019/20 303 18 6864 24.08 DJ Waugh 1990/91 - 2010/11 253 43 6827 32.50 C Ridley 2003/04 - 2020/21 222 25 6762 34.32 B Urry 1951/52 - 1974/75 244 26 6574 30.15 C Gane 1998/99 - 2010/11 218 24 6554 33.78 A Divall 1980/81 - 1996/97 236 18 6296 28.88 J Theobald 1951/52 - 1970/71 233 36 6281 31.88 S Dignam 1984/85 - 2003/04 254 25 6263 27.34 A Smith 1990/91 - 2004/05 230 14 6132 28.38 R Vidler 1972/73 - 1986/87 274 38 5924 25.10 G Thomas 1953/54 - 1965/66 142 30 5861 52.33 J Cormack 2008/09 - 2020/21 214 34 5656 30.75 A Eilis 1953/54 - 1968/69 225 35 5605 29.50 D Moy 1995/96 - 2016/17 223 24 5527 28.02 L Reece 2005/6 - 2017/18 214 25 5448 28.82 P Wells 2011/12 - 2016/17 128 20 5407 50.00 D Mitchell 1982/83 - 1993/94 195 26 5202 30.84 S Cusick 1981/82 - 2005/06 253 41 5196 24.50	K Ferris	1968/69 – 1997/98	442	66	8820	23.45
D P Waugh D Solway D	J Dunn	1960/61 – 1983/84	390	38	8365	23.76
D Solway 2008/09 - 2019/20 251 42 8137 38.93 S Thompson 1987/88 - 2009/10 302 41 8087 30.98 G Crowfoot 1975/76 - 1995/96 330 50 8058 28.77 S Small 1975/76 - 1996/97 260 40 7829 35.58 R Bower 1974/75 - 1985/86 240 35 7681 37.46 D Thompson 1976/77 - 2006/07 350 24 7670 23.52 C Richards 1996/97 - 2007/08 193 27 7415 44.94 MC Stephenson 1962/63 - 1984/85 334 25 7130 23.07 J Bourne 1996/97 - 2019/20 303 18 6864 24.08 DJ Waugh 1990/91 - 2010/11 253 43 6827 32.50 C Ridley 2003/04 - 2020/21 222 25 6762 34.32 B Urry 1951/52 - 1974/75 244 26 6574 30.15 C Gane <t< td=""><td>A O'Brien</td><td>1995/96 – 2016/17</td><td>306</td><td>26</td><td>8256</td><td>29.48</td></t<>	A O'Brien	1995/96 – 2016/17	306	26	8256	29.48
S Thompson 1987/88 – 2009/10 302 41 8087 30.98 G Crowfoot 1975/76 – 1995/96 330 50 8058 28.77 S Small 1975/76 – 1996/97 260 40 7829 35.58 R Bower 1974/75 – 1985/86 240 35 7681 37.46 D Thompson 1976/77 – 2006/07 350 24 7670 23.52 C Richards 1996/97 – 2007/08 193 27 7415 44.94 MC Stephenson 1962/63 – 1984/85 334 25 7130 23.07 J Bourne 1996/97 – 2019/20 303 18 6864 24.08 DJ Waugh 1990/91 – 2010/11 253 43 6827 32.50 C Ridley 2003/04 – 2020/21 222 25 6762 34.32 B Urry 1951/52 – 1974/75 244 26 6574 30.15 C Gane 1998/99 – 2010/11 218 24 6554 33.78 A Divall <t< td=""><td>D P Waugh</td><td>1982/83 – 1997/98</td><td>296</td><td>31</td><td>8229</td><td>31.05</td></t<>	D P Waugh	1982/83 – 1997/98	296	31	8229	31.05
G Crowfoot 1975/76 – 1995/96 330 50 8058 28.77 S Small 1975/76 – 1996/97 260 40 7829 35.58 R Bower 1974/75 – 1985/86 240 35 7681 37.46 D Thompson 1976/77 – 2006/07 350 24 7670 23.52 C Richards 1996/97 – 2007/08 193 27 7415 44.94 MC Stephenson 1962/63 – 1984/85 334 25 7130 23.07 J Bourne 1996/97 – 2019/20 303 18 6864 24.08 DJ Waugh 1990/91 – 2010/11 253 43 6827 32.50 C Ridley 2003/04 – 2020/21 222 25 6762 34.32 B Urry 1951/52 – 1974/75 244 26 6574 30.15 C Gane 1998/99 – 2010/11 218 24 6554 33.78 A Divall 1980/81 – 1996/97 236 18 6296 28.88 J Theobald <t< td=""><td>D Solway</td><td>2008/09 - 2019/20</td><td>251</td><td>42</td><td>8137</td><td>38.93</td></t<>	D Solway	2008/09 - 2019/20	251	42	8137	38.93
S Small 1975/76 – 1996/97 260 40 7829 35.58 R Bower 1974/75 – 1985/86 240 35 7681 37.46 D Thompson 1976/77 – 2006/07 350 24 7670 23.52 C Richards 1996/97 – 2007/08 193 27 7415 44.94 MC Stephenson 1962/63 – 1984/85 334 25 7130 23.07 J Bourne 1996/97 – 2019/20 303 18 6864 24.08 DJ Waugh 1990/91 – 2010/11 253 43 6827 32.50 C Ridley 2003/04 – 2020/21 222 25 6762 34.32 B Urry 1951/52 – 1974/75 244 26 6574 30.15 C Gane 1998/99 – 2010/11 218 24 6554 33.78 A Divall 1980/81 – 1996/97 236 18 6296 28.88 J Theobald 1951/52 – 1970/71 233 36 6281 31.88 S Dignam	S Thompson	1987/88 – 2009/10	302	41	8087	30.98
R Bower 1974/75 – 1985/86 240 35 7681 37.46 D Thompson 1976/77 – 2006/07 350 24 7670 23.52 C Richards 1996/97 – 2007/08 193 27 7415 44.94 MC Stephenson 1962/63 – 1984/85 334 25 7130 23.07 J Bourne 1996/97 – 2019/20 303 18 6864 24.08 DJ Waugh 1990/91 – 2010/11 253 43 6827 32.50 C Ridley 2003/04 – 2020/21 222 25 6762 34.32 B Urry 1951/52 – 1974/75 244 26 6574 30.15 C Gane 1998/99 – 2010/11 218 24 6554 33.78 A Divall 1980/81 – 1996/97 236 18 6296 28.88 J Theobald 1951/52 – 1970/71 233 36 6281 31.88 S Dignam 1984/85 – 2003/04 254 25 6263 27.34 A Smith 1990/91 – 2004/05 230 14 6132 28.38 R Vidler 1972/73 – 1986/87 274 38 5924 25.10 G Thomas 1953/54 – 1965/66 142 30 5861 52.33 J Cormack 2008/09 – 2020/21 214 34 5656 30.75 A Ellis 1953/54 – 1968/69 225 35 5605 29.50 D Moy 1995/96 – 2016/17 223 24 5527 28.02 L Reece 2005/6 – 2017/18 214 25 5448 28.82 P Wells 2011/12 – 2016/17 128 20 5407 50.00 D Mitchell 1982/83 – 1993/94 195 26 5202 30.84 S Cusick 1981/82 – 2005/06 253 41 5196 24.50 T McDonald 1972/73 – 1986/87 213 20 5127 26.56	G Crowfoot	1975/76 – 1995/96	330	50	8058	28.77
D Thompson 1976/77 - 2006/07 350 24 7670 23.52 C Richards 1996/97 - 2007/08 193 27 7415 44.94 MC Stephenson 1962/63 - 1984/85 334 25 7130 23.07 J Bourne 1996/97 - 2019/20 303 18 6864 24.08 DJ Waugh 1990/91 - 2010/11 253 43 6827 32.50 C Ridley 2003/04 - 2020/21 222 25 6762 34.32 B Urry 1951/52 - 1974/75 244 26 6574 30.15 C Gane 1998/99 - 2010/11 218 24 6554 33.78 A Divall 1980/81 - 1996/97 236 18 6296 28.88 J Theobald 1951/52 - 1970/71 233 36 6281 31.88 S Dignam 1984/85 - 2003/04 254 25 6263 27.34 A Smith 1990/91 - 2004/05 230 14 6132 28.38 R Vidler 1972/73 - 1986/87 274 38 5924 25.10 G Thomas 1953/54 - 1965/66 142 30 5861 52.33 J Cormack 2008/09 - 2020/21 214 34 5656 30.75 A Ellis 1953/54 - 1965/66 142 30 5861 52.33 J Cormack 2008/09 - 2020/21 214 34 5656 30.75 A Ellis 1953/54 - 1968/69 225 35 5605 29.50 D Moy 1995/96 - 2016/17 223 24 5527 28.02 L Reece 2005/6 - 2017/18 214 25 5448 28.82 P Wells 2011/12 - 2016/17 128 20 5407 50.00 D Mitchell 1982/83 - 1993/94 195 26 5202 30.84 S Cusick 1981/82 - 2005/06 253 41 5196 24.50 T McDonald 1972/73 - 1986/87 213 20 5127 26.56	S Small	1975/76 – 1996/97	260	40	7829	35.58
C Richards 1996/97 - 2007/08 193 27 7415 44.94 MC Stephenson 1962/63 - 1984/85 334 25 7130 23.07 J Bourne 1996/97 - 2019/20 303 18 6864 24.08 DJ Waugh 1990/91 - 2010/11 253 43 6827 32.50 C Ridley 2003/04 - 2020/21 222 25 6762 34.32 B Urry 1951/52 - 1974/75 244 26 6574 30.15 C Gane 1998/99 - 2010/11 218 24 6554 33.78 A Divall 1980/81 - 1996/97 236 18 6296 28.88 J Theobald 1951/52 - 1970/71 233 36 6281 31.88 S Dignam 1984/85 - 2003/04 254 25 6263 27.34 A Smith 1990/91 - 2004/05 230 14 6132 28.38 R Vidler 1972/73 - 1986/87 274 38 5924 25.10 G Thomas 1953/54 - 1965/66 142 30 5861 52.33 J Cormack 2008/09 - 2020/21 214 34 5656 30.75 A Ellis 1953/54 - 1968/69 225 35 5605 29.50 D Moy 1995/96 - 2016/17 223 24 5527 28.02 L Reece 2005/6 - 2017/18 214 25 5448 28.82 P Wells 2011/12 - 2016/17 128 20 5407 50.00 D Mitchell 1982/83 - 1993/94 195 26 5202 30.84 S Cusick 1981/82 - 2005/06 253 41 5196 24.50 T McDonald 1972/73 - 1986/87 213 20 5127 26.56	R Bower	1974/75 – 1985/86	240	35	7681	37.46
MC Stephenson 1962/63 – 1984/85 334 25 7130 23.07 J Bourne 1996/97 – 2019/20 303 18 6864 24.08 DJ Waugh 1990/91 – 2010/11 253 43 6827 32.50 C Ridley 2003/04 – 2020/21 222 25 6762 34.32 B Urry 1951/52 – 1974/75 244 26 6574 30.15 C Gane 1998/99 – 2010/11 218 24 6554 33.78 A Divall 1980/81 – 1996/97 236 18 6296 28.88 J Theobald 1951/52 – 1970/71 233 36 6281 31.88 S Dignam 1984/85 – 2003/04 254 25 6263 27.34 A Smith 1990/91 – 2004/05 230 14 6132 28.38 R Vidler 1972/73 – 1986/87 274 38 5924 25.10 G Thomas 1953/54 – 1965/66 142 30 5861 52.33 J Cormack 20	D Thompson	1976/77 – 2006/07	350	24	7670	23.52
J Bourne 1996/97 - 2019/20 303 18 6864 24.08 DJ Waugh 1990/91 - 2010/11 253 43 6827 32.50 C Ridley 2003/04 - 2020/21 222 25 6762 34.32 B Urry 1951/52 - 1974/75 244 26 6574 30.15 C Gane 1998/99 - 2010/11 218 24 6554 33.78 A Divall 1980/81 - 1996/97 236 18 6296 28.88 J Theobald 1951/52 - 1970/71 233 36 6281 31.88 S Dignam 1984/85 - 2003/04 254 25 6263 27.34 A Smith 1990/91 - 2004/05 230 14 6132 28.38 R Vidler 1972/73 - 1986/87 274 38 5924 25.10 G Thomas 1953/54 - 1965/66 142 30 5861 52.33 J Cormack 2008/09 - 2020/21 214 34 5656 30.75 A Ellis 1953/54 - 1968/69 225 35 5605 29.50 D Moy	C Richards	1996/97 – 2007/08	193	27	7415	44.94
DJ Waugh 1990/91 - 2010/11 253 43 6827 32.50 C Ridley 2003/04 - 2020/21 222 25 6762 34.32 B Urry 1951/52 - 1974/75 244 26 6574 30.15 C Gane 1998/99 - 2010/11 218 24 6554 33.78 A Divall 1980/81 - 1996/97 236 18 6296 28.88 J Theobald 1951/52 - 1970/71 233 36 6281 31.88 S Dignam 1984/85 - 2003/04 254 25 6263 27.34 A Smith 1990/91 - 2004/05 230 14 6132 28.38 R Vidler 1972/73 - 1986/87 274 38 5924 25.10 G Thomas 1953/54 - 1965/66 142 30 5861 52.33 J Cormack 2008/09 - 2020/21 214 34 5656 30.75 A Ellis 1953/54 - 1968/69 225 35 5605 29.50 D Moy 1995/96 - 2016/17 223 24 5527 28.02 L Reece 2005/6 - 2017/18 214 25 5448 28.82 P Wells 2011/12 - 2016/17 128 20 5407 50.00 D Mitchell 1982/83 - 1993/94 195 26 5202 30.84 S Cusick 1981/82 - 2005/06 253 41 5196 24.50 T McDonald 1972/73 - 1986/87 213 20 5127 26.56	MC Stephenson	1962/63 – 1984/85	334	25	7130	23.07
C Ridley 2003/04 - 2020/21 222 25 6762 34.32 B Urry 1951/52 - 1974/75 244 26 6574 30.15 C Gane 1998/99 - 2010/11 218 24 6554 33.78 A Divall 1980/81 - 1996/97 236 18 6296 28.88 J Theobald 1951/52 - 1970/71 233 36 6281 31.88 S Dignam 1984/85 - 2003/04 254 25 6263 27.34 A Smith 1990/91 - 2004/05 230 14 6132 28.38 R Vidler 1972/73 - 1986/87 274 38 5924 25.10 G Thomas 1953/54 - 1965/66 142 30 5861 52.33 J Cormack 2008/09 - 2020/21 214 34 5656 30.75 A Ellis 1953/54 - 1968/69 225 35 5605 29.50 D Moy 1995/96 - 2016/17 223 24 5527 28.02 L Reece 2005/6 - 2017/18 214 25 5448 28.82 P Wells 2011/12 - 2016/17 128 20 5407 50.00 D Mitchell 1982/83 - 1993/94 195 26 5202 30.84 S Cusick 1981/82 - 2005/06 253 41 5196 24.50 T McDonald 1972/73 - 1986/87 213 20 5127 26.56	J Bourne	1996/97 – 2019/20	303	18	6864	24.08
B Urry 1951/52 - 1974/75 244 26 6574 30.15 C Gane 1998/99 - 2010/11 218 24 6554 33.78 A Divall 1980/81 - 1996/97 236 18 6296 28.88 J Theobald 1951/52 - 1970/71 233 36 6281 31.88 S Dignam 1984/85 - 2003/04 254 25 6263 27.34 A Smith 1990/91 - 2004/05 230 14 6132 28.38 R Vidler 1972/73 - 1986/87 274 38 5924 25.10 G Thomas 1953/54 - 1965/66 142 30 5861 52.33 J Cormack 2008/09 - 2020/21 214 34 5656 30.75 A Ellis 1953/54 - 1968/69 225 35 5605 29.50 D Moy 1995/96 - 2016/17 223 24 5527 28.02 L Reece 2005/6 - 2017/18 214 25 5448 28.82 P Wells 2011/12 - 2016/17 128 20 5407 50.00 D Mitchell 1982/83 - 1993/94 195 26 5202 30.84 S Cusick 1981/82 - 2005/06 253 41 5196 24.50 T McDonald 1972/73 - 1986/87 213 20 5127 26.56	DJ Waugh	1990/91 – 2010/11	253	43	6827	32.50
C Gane 1998/99 - 2010/11 218 24 6554 33.78 A Divall 1980/81 - 1996/97 236 18 6296 28.88 J Theobald 1951/52 - 1970/71 233 36 6281 31.88 S Dignam 1984/85 - 2003/04 254 25 6263 27.34 A Smith 1990/91 - 2004/05 230 14 6132 28.38 R Vidler 1972/73 - 1986/87 274 38 5924 25.10 G Thomas 1953/54 - 1965/66 142 30 5861 52.33 J Cormack 2008/09 - 2020/21 214 34 5656 30.75 A Ellis 1953/54 - 1968/69 225 35 5605 29.50 D Moy 1995/96 - 2016/17 223 24 5527 28.02 L Reece 2005/6 - 2017/18 214 25 5448 28.82 P Wells 2011/12 - 2016/17 128 20 5407 50.00 D Mitchell 1982/83 - 1993/94 195 26 5202 30.84 S Cusick 1981/82 - 2005/06 253 41 5196 24.50 T McDonald 1972/73 - 1986/87 213 20 5127 26.56	C Ridley	2003/04 - 2020/21	222	25	6762	34.32
A Divall 1980/81 – 1996/97 236 18 6296 28.88 J Theobald 1951/52 – 1970/71 233 36 6281 31.88 S Dignam 1984/85 – 2003/04 254 25 6263 27.34 A Smith 1990/91 – 2004/05 230 14 6132 28.38 R Vidler 1972/73 – 1986/87 274 38 5924 25.10 G Thomas 1953/54 – 1965/66 142 30 5861 52.33 J Cormack 2008/09 – 2020/21 214 34 5656 30.75 A Ellis 1953/54 – 1968/69 225 35 5605 29.50 D Moy 1995/96 – 2016/17 223 24 5527 28.02 L Reece 2005/6 – 2017/18 214 25 5448 28.82 P Wells 2011/12 – 2016/17 128 20 5407 50.00 D Mitchell 1982/83 – 1993/94 195 26 5202 30.84 S Cusick 1981/82 – 2005/06 253 41 5196 24.50 T McDonald 1972/73 – 1986/87 213 20 5127 26.56	B Urry	1951/52 – 1974/75	244	26	6574	30.15
J Theobald 1951/52 - 1970/71 233 36 6281 31.88 S Dignam 1984/85 - 2003/04 254 25 6263 27.34 A Smith 1990/91 - 2004/05 230 14 6132 28.38 R Vidler 1972/73 - 1986/87 274 38 5924 25.10 G Thomas 1953/54 - 1965/66 142 30 5861 52.33 J Cormack 2008/09 - 2020/21 214 34 5656 30.75 A Ellis 1953/54 - 1968/69 225 35 5605 29.50 D Moy 1995/96 - 2016/17 223 24 5527 28.02 L Reece 2005/6 - 2017/18 214 25 5448 28.82 P Wells 2011/12 - 2016/17 128 20 5407 50.00 D Mitchell 1982/83 - 1993/94 195 26 5202 30.84 S Cusick 1981/82 - 2005/06 253 41 5196 24.50 T McDonald 1972/73 - 1986/87 213 20 5127 26.56	C Gane	1998/99 – 2010/11	218	24	6554	33.78
S Dignam 1984/85 – 2003/04 254 25 6263 27.34 A Smith 1990/91 – 2004/05 230 14 6132 28.38 R Vidler 1972/73 – 1986/87 274 38 5924 25.10 G Thomas 1953/54 – 1965/66 142 30 5861 52.33 J Cormack 2008/09 – 2020/21 214 34 5656 30.75 A Ellis 1953/54 – 1968/69 225 35 5605 29.50 D Moy 1995/96 – 2016/17 223 24 5527 28.02 L Reece 2005/6 – 2017/18 214 25 5448 28.82 P Wells 2011/12 – 2016/17 128 20 5407 50.00 D Mitchell 1982/83 – 1993/94 195 26 5202 30.84 S Cusick 1981/82 – 2005/06 253 41 5196 24.50 T McDonald 1972/73 – 1986/87 213 20 5127 26.56	A Divall	1980/81 – 1996/97	236	18	6296	28.88
A Smith 1990/91 – 2004/05 230 14 6132 28.38 R Vidler 1972/73 – 1986/87 274 38 5924 25.10 G Thomas 1953/54 – 1965/66 142 30 5861 52.33 J Cormack 2008/09 – 2020/21 214 34 5656 30.75 A Ellis 1953/54 – 1968/69 225 35 5605 29.50 D Moy 1995/96 – 2016/17 223 24 5527 28.02 L Reece 2005/6 – 2017/18 214 25 5448 28.82 P Wells 2011/12 – 2016/17 128 20 5407 50.00 D Mitchell 1982/83 – 1993/94 195 26 5202 30.84 S Cusick 1981/82 – 2005/06 253 41 5196 24.50 T McDonald 1972/73 – 1986/87 213 20 5127 26.56	J Theobald	1951/52 – 1970/71	233	36	6281	31.88
R Vidler 1972/73 – 1986/87 274 38 5924 25.10 G Thomas 1953/54 – 1965/66 142 30 5861 52.33 J Cormack 2008/09 – 2020/21 214 34 5656 30.75 A Ellis 1953/54 – 1968/69 225 35 5605 29.50 D Moy 1995/96 – 2016/17 223 24 5527 28.02 L Reece 2005/6 – 2017/18 214 25 5448 28.82 P Wells 2011/12 – 2016/17 128 20 5407 50.00 D Mitchell 1982/83 – 1993/94 195 26 5202 30.84 S Cusick 1981/82 – 2005/06 253 41 5196 24.50 T McDonald 1972/73 – 1986/87 213 20 5127 26.56	S Dignam	1984/85 – 2003/04	254	25	6263	27.34
G Thomas 1953/54 - 1965/66 142 30 5861 52.33 J Cormack 2008/09 - 2020/21 214 34 5656 30.75 A Ellis 1953/54 - 1968/69 225 35 5605 29.50 D Moy 1995/96 - 2016/17 223 24 5527 28.02 L Reece 2005/6 - 2017/18 214 25 5448 28.82 P Wells 2011/12 - 2016/17 128 20 5407 50.00 D Mitchell 1982/83 - 1993/94 195 26 5202 30.84 S Cusick 1981/82 - 2005/06 253 41 5196 24.50 T McDonald 1972/73 - 1986/87 213 20 5127 26.56	A Smith	1990/91 – 2004/05	230	14	6132	28.38
J Cormack 2008/09 - 2020/21 214 34 5656 30.75 A Ellis 1953/54 - 1968/69 225 35 5605 29.50 D Moy 1995/96 - 2016/17 223 24 5527 28.02 L Reece 2005/6 - 2017/18 214 25 5448 28.82 P Wells 2011/12 - 2016/17 128 20 5407 50.00 D Mitchell 1982/83 - 1993/94 195 26 5202 30.84 S Cusick 1981/82 - 2005/06 253 41 5196 24.50 T McDonald 1972/73 - 1986/87 213 20 5127 26.56	R Vidler	1972/73 – 1986/87	274	38	5924	25.10
A Ellis 1953/54 - 1968/69 225 35 5605 29.50 D Moy 1995/96 - 2016/17 223 24 5527 28.02 L Reece 2005/6 - 2017/18 214 25 5448 28.82 P Wells 2011/12 - 2016/17 128 20 5407 50.00 D Mitchell 1982/83 - 1993/94 195 26 5202 30.84 S Cusick 1981/82 - 2005/06 253 41 5196 24.50 T McDonald 1972/73 - 1986/87 213 20 5127 26.56	G Thomas	1953/54 – 1965/66	142	30	5861	52.33
D Moy 1995/96 - 2016/17 223 24 5527 28.02 L Reece 2005/6 - 2017/18 214 25 5448 28.82 P Wells 2011/12 - 2016/17 128 20 5407 50.00 D Mitchell 1982/83 - 1993/94 195 26 5202 30.84 S Cusick 1981/82 - 2005/06 253 41 5196 24.50 T McDonald 1972/73 - 1986/87 213 20 5127 26.56	J Cormack	2008/09 – 2020/21	214	34	5656	30.75
L Reece 2005/6 - 2017/18 214 25 5448 28.82 P Wells 2011/12 - 2016/17 128 20 5407 50.00 D Mitchell 1982/83 - 1993/94 195 26 5202 30.84 S Cusick 1981/82 - 2005/06 253 41 5196 24.50 T McDonald 1972/73 - 1986/87 213 20 5127 26.56	A Ellis	1953/54 – 1968/69	225	35	5605	29.50
P Wells 2011/12 – 2016/17 128 20 5407 50.00 D Mitchell 1982/83 – 1993/94 195 26 5202 30.84 S Cusick 1981/82 – 2005/06 253 41 5196 24.50 T McDonald 1972/73 – 1986/87 213 20 5127 26.56	D Moy	1995/96 – 2016/17	223	24	5527	28.02
D Mitchell 1982/83 – 1993/94 195 26 5202 30.84 S Cusick 1981/82 – 2005/06 253 41 5196 24.50 T McDonald 1972/73 – 1986/87 213 20 5127 26.56	L Reece	2005/6 – 2017/18	214	25	5448	28.82
S Cusick 1981/82 – 2005/06 253 41 5196 24.50 T McDonald 1972/73 – 1986/87 213 20 5127 26.56	P Wells	2011/12 – 2016/17	128	20	5407	50.00
T McDonald 1972/73 – 1986/87 213 20 5127 26.56	D Mitchell	1982/83 – 1993/94	195	26	5202	30.84
	S Cusick	1981/82 – 2005/06	253	41	5196	24.50
K Roberts 1993/94 – 2000/01 135 19 5108 44.03	T McDonald	1972/73 – 1986/87	213	20	5127	26.56
	K Roberts	1993/94 – 2000/01	135	19	5108	44.03

PLAYERS WHO HAVE SCORED CENTURIES IN 1ST GRADE

score/	s opposition	season	score/	s opposition	season	score/s	s opposition	season
	C Richards		107	St George	1996/97	103	University	1955/56
154	Balmain	1997/98	116 *	St George	1997/98	124	Paddington	1955/56
115	St George	1997/98	119	Gordon	1997/98	117	University	1956/57
104	St George	1999/00	102	Hawkesbury	1998/99	118	Northern District	1956/57
108	Fairfield	1999/00	163	Campbelltown	1998/99	109	University	1957/58
117	Balmain	2000/01		P Wells			S Small	
130	Northern District	2000/01	157 *	North Sydney	2012/13	128 *	Waverley	1977/78
112	Uni of NSW	2002/03	107 *	Sydney	2012/13	129 *	Western Suburbs	1987/88
125	Gordon	2002/03	121 *	North Sydney	2013/14	145	Fairfield	1988/89
126	Northern District	2002/03	150	St George	2014/15	105	, ,	1988/89
162*	Randwick Petersham	203/04	138	Manly-Warringah	2014/15	103 *		1990/91
120	St George	2004/05	106 *	Eastern Suburbs	2014/15	116	University	1993/94
101	Balmain	2005/05	109	Manly-Warringah	2014/15	113		1993/94
123	Eastern Suburbs	2005/06	190 *	St George	2014/15	140 *		1994/95
140	St George	2005/06	150 *	Blacktown	2015/16	107	G Crowfoot	1000/01
121	Sydney University	2006/07	146 *	Mosman	2015/16	107		1980/81
111 *	Gordon	2006/07	114 *	North Sydney	2015/16	124		1981/82
100 *	Randwick Petersham	2006/07	103	Sydney	2015/16	100	Petersham	1981/82
113	Sydney University	2006/07	152	Blacktown	2015/16	124	,	1983/84
115 *	Randwick Petersham	2007/08	127 170	St George	2016/17 2016/17	118 * 118 *	Manly	1985/86
	D Solway		100	Eastern Suburbs Sutherland	2016/17	135	*	1985/86 1986/87
154 *	Sutherland	2013/14	100	G Thomas	2016/17	102		1987/88
177	Sutherland	2014/15	139 *	Paddington	1956/57	102	M Waugh	1907/00
184 *	St George	2014/15	110 *	Petersham Marrickville		108	<u> </u>	1983/84
128 *	Western Suburbs	2014/15	125	North Sydney	1958/59	102	Manly	1984/85
101	Hawkesbury	2016/17	113 *	Gordon	1960/61	177	,	1985/86
110	Cambelltown	2016/17	155 *	Northern District	1961/62	113		1985/86
102	Mosman	2017/18	151	Paddington	1962/63	146		1986/87
168	North Sydney	2017/18	147	University	1962/63	119 *		1987/88
177	St George	2017/18	100	Mosman	1962/63	113		1994/95
174	Northern Districts	2017/18	143	Cumberland	1963/64	136		2003/04
125	Sutherland	2017/18	105	Glebe	1963/64		V Williams	
104 *	Central Coast	2017/18	102	Paddington	1963/64	140	Uni of NSW	1999/00
146	Cambelltown	2018/19	162	Petersham Marrickville	1964/65	177	Penrith	1999/00
118 *	Gordon	2018/19		R Bower		100	Northern District	1999/00
107	St George	2018/19	100 *	Petersham Marrickville	1982/83	113	Eastern Suburbs	2001/02
106	Northern Districts	2018/19	101 *	Cumberland	1982/83	128	Gordon	2001/02
122	Campbelltown	2019/20	101 *	Northern District	1982/83	108	Fairfield	2001/02
	P Maraziotis		109 *	Uni of NSW	1983/84	104	St George	2004/05
109 *	Hawkesbury	2000/01	122	Sutherland	1983/84		S Thompson	
138 *	Manly	2000/01	143	Mosman	1983/84	100	Waverley	1993/94
119 *	Sutherland	2000/01	115	St George	1984/85	129	St George	1993/94
115 *	Uni of NSW	2001/02	116	Uni of NSW	1984/85	103	Petersham Marrickville	1994/95
110 *	Northern District	2001/02	124	Gordon	1985/86	100	Randwick	1997/98
137	Campbelltown	2001/02	176	Balmain	1985/86	114	Randwick	1997/98
135 162 *	St George	2001/02		Dean Waugh		161 *	Gordon	1998/99
106 *	Blacktown Parramatta	2002/03	100	Fairfield	1988/89		D Bourne	
125 *	Campbelltown	2002/03 2002/03	125 *	Campbelltown	1991/92	111	Northern District	1963/64
186	Gordon	203/04	114	Mosman	1992/93	162	Randwick	1967/68
101	Campbelltown Camden		110	St George	1992/93	119	Gordon	1967/68
102 *	Mosman	2003/04	104	Balmain	1994/95	101	Gordon	1970/71
102	K Roberts	2300,04	167	Campbelltown	1995/96	100	North Sydney	1971/72
115 *	Campbelltown	1993/94	106 *	Waverley	1995/96	154	R Briggs	1051/50
134	Balmain	1993/94	131	Campbelltown	1996/97	151	University	1951/52
131	North Sydney	1993/94	100	J Giffen	1051/52	114	Gordon	1951/52
139	Parramatta	1993/94	109	Waverley	1951/52	103 124	Cumberland Northern District	1951/52 1953/54
160	Penrith	1994/95	114 *	Glebe St George	1953/54	140	Petersham Marrickville	
133 *	Petersham Marrickville		102 102	Gordon Gordon	1953/54 1953/54	140	r etersham iviarrickVIIIe	1901/08
134	Northern Districts	1995/96	102	GOIGOTI	1333/34			
119	Sydney University	1995/96						

PLAYERS WHO HAVE SCORED CENTURIES IN 1ST GRADE

score/s	opposition	season
	S Waugh	
127 *	University	1983/84
110	Waverley	1984/85
136 *	Gordon	1984/85
141	University	1992/93
182	Northern District	1995/96
	C Gane	
141	Balmain	2006/07
116	Blacktown	2006/07
129	Eastern Suburbs	2006/07
113	Randwick Petersham	2008/09
144	Blacktown	2008/09
	J Burke	
116 *	Sydney University	2013/14
114	Fairfield-Liverpool	2009/10
100	Manly Warringah	2009/10
147 *	Western Suburbs	2010/11
104	Blacktown	2011/12
100	Sydney University	2016/17
	A Divall	
113	University	1986/87
109	Western Suburbs	1990/91
102	Penrith	1991/92
116	Uni of NSW	1993/94
100	J Cassell	0000/00
133 132	Sydney University	2008/09
132 164 *	North Sydney	2008/09
114	St George	2008/09
114	Fairfield-Liverpool	2009/10
	S Smith	
162	St George	1981/82
181 *	Western Suburbs	1987/88
151	Mosman	1988/89
	R Amson	
127	Cumberland	1952/53
103 *	North Sydney	1952/53
116	Glebe	1952/53
	B Urry	
101 *	Manly	1953/54
103	Cumberland	1960/61
112	Waverley	1964/65
	S Deitz	
122	Petersham Marrickville	
109 *	Hawkesbury	1996/97
101 *	Sutherland	1996/97

score/s	opposition	season
	Daniel Waugh	
104 *	Uni of NSW	1996/97
105 *	Mosman	1997/98
101 *	Western Suburbs	2006/07
	K White	
156	Manly-Warringah	2014/15
106	Randwick Petersham	2014/15
105	Eastern Suburbs	2014/15
	M Brown	
103	Sutherland	2016/17
104	Eastern Suburbs	2016/17
161	Gordon	2016/17
126 *	North Sydney	2018/19
	N Carruthers	
150	Hawkesbury	2019/20
107	Parramatta	2019/20
120	Northern Districts	2018/19
112	Sutherland	2020/21
100	J Cormack	0045/40
126	Sydney	2015/16
111	St George	2017/18
101 102	Eastern Suburbs	2020/21
102	Parramatta M Stoneman	2020/21
142 *	Mosman	2015/16
117	Eastern Suburbs	2015/16
117	K Rogers	2013/10
103	Northern District	1956/57
101	University	1959/60
	R Madden	
130 *	Glebe	1958/59
135	Petersham Marrickville J Dunn	1959/60
100 *	University	1967/68
103 *	Manly	1970/71
	T McDonald	
100 *	University	1972/73
102	Penrith	1979/80
	I Davis	
113	Balmain	1979/80
115	Petersham Marrickville S Pope	1979/80
135	Fairfield	1994/95
110	Petersham Marrickville	1994/95
	D Magee	
133	Penrith	2004/05
126	Hawkesbury	2010/11
	C Small	
112	Northern District	2011/12
105 *	Fairfield-Liverpool	2012/13
	A Bird	
116	Northern District	2011/12
103 *	Manly-Warringah	2013/14

score/s	opposition	season
	Brendan Smith	
121	Parramatta	2017/18
125	Northern Districts	2017/18
	C Ridley	
100	Mosman	2018/19
112 *	Parramatta	2018/19
	S Grant	
104	North Sydney	1994/95
	S Duff	
122	Campbelltown	1998/99
	M Betsey	
115	Petersham Marrickville	1999/00
	G Trevena	
104 *	Petersham Marrickville	1999/00
100	A O'Brien	0000/00
106	Blacktown	2002/03
105	C Parkinson Penrith	0000/04
125		2003/04
168 *	B Van Deinsen Fairfield Liverpool	2006/07
100	S Keen	2006/07
143	Sutherland	2010/11
140	M Stretton	2010/11
108	Blacktown	2015/16
100	N McAndrew	2010/10
109	Northern District	2019/20
	M Waite	
106	Western Suburbs	2018/19
	W Gibson	
111 *	Balmain	1956/57
	A Ellis	
101 *	Balmain	1964/65
	L Johns	
106	Sydney	1966/67
	M Hinds	
106	Penrith	2019/20
	K Jones	
104	Western Suburbs J Convery	1968/69
101 *	North Sydney	1968/69
	M Fisher	
173 *	North Sydney	1974/75
	K Thorpe	
105	Randwick	1975/76
	R Vidler	
117 *	University	1977/78
	K (Emu) Hall	
102 *	Parramatta	1993/94
	Ben Smith	
101 *	Gordon	1994/95

PLAYERS WHO HAVE TAKEN 200 WICKETS IN 1ST GRADE

NAME	SEASONS	OVERS	MAIDENS	WICKETS	RUNS	AVG.
W Holdsworth	1986/87 – 2001/02	3495	717	511	10844	21.19
S Thompson	1990/91 – 2009/10	3338	640	496	10902	21.97
D Freedman	1984/85 – 2007/08	3275	701	474	10697	22.56
A Bird	2002/03 - 2020/21	2298	382	408	8597	21.07
L Pascoe	1968/69 – 1983/84	1821	277	393	6798	17.30
K Hall	1990/91 – 2006/07	3844	1338	380	8804	23.16
B Urry	1951/52 - 1963/64	2026	191	376	8641	22.98
J Burke	2009/10 - 2016/17	2223	621	318	5981	18.80
N McAndrew	2012/13 - 2020/21	1600	270	269	6062	22.53
T Radanovic	1968/69 – 1977/78	1716	271	266	6170	23.19
P Talbot	1979/80 - 1994/95	1992	687	261	5950	22.79
W Britton	1952/53 – 1963/64	1153	90	216	4565	21.13
B Thebridge	1970/71 – 1974/75	1182	166	214	4152	19.40
M Betsey	1999/00 – 2005/06	1556	269	207	5125	24.75
B McKirdy	1979/80 – 1983/84	1541	380	205	3542	17.27

PLAYERS WHO HAVE TAKEN 300 WICKETS IN ALL GRADES

NAME	SEASONS	OVERS	MAIDENS	WICKETS	RUNS	AVG.
A Taylor	1952/53 – 1978/79	4978	689	1188	17286	14.55
D Freedman	1980/81 – 2016/17	6124	1276	976	20178	20.67
P Talbot	1973/74 - 1999/00	4545	1400	696	12998	18.67
W Holdsworth	1983/84 – 2001/02	4442	926	642	13267	20.66
S Thompson	1987/88 – 2009/10	3829	763	563	12334	24.92
L Pascoe	1965/66 – 1983/84	2457	398	537	8613	16.03
P Kelly	1975/76 – 1997/98	3271	765	521	8487	16.28
D Bull	1988/89 – 2012/13	3642	1091	475	9083	19.12
K Tyson	1959/60 – 1977/78	2404	469	466	8188	17.57
J Bull	1965/66 – 1981/82	2321	642	445	6192	13.91
G Spotswood	1977/78 – 2014/15	4452	821	440	9748	22.15
A Bird	2002/03 - 2020/21	2412	391	439	8971	20.43
B Urry	1951/52 – 1974/75	2195	208	403	8903	22.09
G Trevena	1989/90 – 2001/02	2750	591	388	8539	22.00
K Hall	1990/01 – 2006/07	3814	1338	380	8804	23.16
N Morrissey	1957/58 – 1966/67	1781	343	354	5073	14.33
W Silas	1951/52 – 1970/71	1325	91	349	4970	14.24
S Cusick	1981/82 – 2001/02	2568	367	348	7690	22.09
T Crameri	1982/83 – 1997/98	2694	709	340	9234	27.15
B Van Blerk	1991/92 – 2007/08	2747	553	334	8424	25.22
N McAndrew	2012/13 - 2020/21	1865	308	324	7016	21.65
J Burke	2009/10 - 2016/17	2223	621	318	5981	18.80
N Seach	1955/56 – 1967/68	1602	283	313	5266	16.82
T Radanovic	1968/69 – 1977/78	2283	753	312	6784	21.74

PLAYERS WHO HAVE TAKEN 9 WICKETS IN 1ST GRADE

NAME	SCORE	OPPONENT	SEASON
K Gray	9/43	Petersham Marrickville	1959/60
L Pascoe	9/59	Sydney	1978/79
A Bird	9/33	Manly	2003/04

PLAYERS WHO HAVE TAKEN 8 WICKETS IN 1ST GRADE

NAME	SCORE	OPPONENT	SEASON
K Lang	8/100	North Sydney	1952/53
R Holland	8/55	University	1970/71
B Thebridge	8/53	Randwick	1973/74
L Pascoe	8/57	Sutherland	1978/79
S Thompson	8/29	Fairfield	1993/94
D Tuffey	8/36	Randwick-Petersham	2012/13

PLAYERS WHO HAVE TAKEN 7 WICKETS IN 1ST GRADE

NAME	SCORE	OPPONENT	SEASON
L Pascoe	7/24	Sutherland	1975/76
	7/45	University of NSW	1975/76
	7/76	University of NSW	1976/77
D Freedman	7/68	Fairfield Liverpool	2006/07
	7/102	University	1992/93
	7/143	Manly	1997/98
J Thomson	7/34	Gordon	1968/69
	7/44	Gordon	1972/73
W Holdsworth	7/40	Mosman	1995/96
	7/38	North Sydney	1997/98
	7/62	North Sydney	1999/200
B McKirdy	7/46	University of NSW	1982/83
	7/33	Mosman	1982/83
J Burke	7/58	Fairfield-Liverpool	2016/17
C Price	7/21	Manly	2009/10



PLAYERS WHO HAVE TAKEN 6 WICKETS IN 1ST GRADE

Preedman	NAME	SCORE	OPPONENT	SEASON
Preedman		6/122	Northern Districts	1990/91
Diffeedman 6718 Mosman 1994/95 6735 Parramatta 1995/96 6742 Perrith 1998/99 6744 Eastern Suburbis 2000/01 6751 Blacktown 2005/06 6761 Glebe 1951/52 6762 North Sydney 1955/66 6763 Randwick 1956/67 6765 North Sydney 1965/66 6766 North Sydney 1965/66 6768 Western Suburbis 1965/66 6754 Balmain 1966/67 6756 Mosman 1990/81 6756 Manly 1990/81 6752 Randwick 1980/81 6728 Manly 1990/81 6728 Manly 1990/81 6729 Grid Manly 1990/81 6731 Waverley 1956/67 6732 Waverley 1958/59 6733 Waverley 1958/59 6734 Waverley 1958/59 6735 Waverley 1958/59 6736 Waverley 1958/59 6737 Western Suburbis 1958/59 6738 Waverley 1958/59 6739 Waverley 1958/59 6730 Waverley 1958/59 6731 Mosman 1959/60 6744 Western Suburbis 1981/92 6745 Subterland 1989/89 6746 Penrith 1987/88 6747 Mosman 1971/72 6748 Western Suburbis 1981/92 6749 Waverley 1957/76 6740 Waverley 1958/69 6750 Datheriand 1973/74 6731 Mosman 1973/74 6740 Penrith 1973/74 6750 Petersham Marrickville 1983/84 6751 University of NSW 1975/76 6761 Called 1983/84 6762 St George 1971/72 6763 St George 1971/72 6764 Called 1983/84 6765 St George 1971/72 6765 St George 1971/72 6766 Penrith 1973/74 6767 Randwick 1989/79 6768 Petersham Marrickville 1981/82 B McKirdy 6769 Mosman 1983/84 6769 Mosman 1983/84		6/31	Western Suburbs	1993/94
Diffeedman 66/18 Mosman 1994/95 66/35		6/76	Campbelltown	1994/95
British		6/18	·	1994/95
British	D Freedman	6/35	Parramatta	1995/96
Box Box				
Butry		6/42	Parramatta	
Blacktown 2005/06				
Bury				
B Urry				
B Urry 6/56 North Sydney 1962/63 6/56 North Sydney 1962/63 6/58 Western Suburbs 1965/66 6/58 Western Suburbs 1966/67 6/58 Western Suburbs 1966/67 6/54 Balmain 1966/67 6/59 University of NSW 1980/81 6/59 Randwick 1980/81 6/52 Randwick 1980/81 6/53 Waverley 1982/83 6/44 North Sydney 1956/57 6/58 Waverley 1956/57 6/58 Waverley 1958/59 6/673 Western Suburbs 1958/59 6/673 Western Suburbs 1991/92 6/674 Penrith 1987/88 W Holdsworth 6/33 Western Suburbs 1991/92 6/55 Sutherland 1998/99 4/54 Western Suburbs 1991/92 6/55 Western Suburbs 1991/72 6/66 Penrith 1973/74 6/67 Masman 1971/72 6/51 Mosman 1971/72 6/52 University of NSW 1975/76 6/59 Cumberland 1989/70 6/61 Northern Districts 1983/84 6/59 Cumberland 1980/70 6/50 Petersham Marrickville 1981/82 6/59 Wosman 1981/82 6/59 Wosman 1983/84 6/59 Wostern Suburbs 1983/84 6/59 Wosman 1983/84 6/59 Mosman 1983/84				
B Urry 6/56 North Sydney 1962/63 6/35 Sydney 1965/66 6/58 Western Suburbs 1965/66 6/54 Balmain 1966/67 6/46 Mosman 1980/81 6/39 University of NSW 1980/81 6/52 Randwick 1980/81 6/28 Manily 1980/81 6/27 St George 1982/83 6/43 Waverley 1952/83 6/44 North Sydney 1956/57 6/28 Waverley 1956/59 6/28 Waverley 1958/59 6/28 Waverley 1958/59 6/28 Waverley 1958/59 6/28 Waverley 1958/59 6/33 Mosman 1958/59 6/33 Mosman 1958/60 6/34 North Sydney 1986/87 6/75 Sutherland 1998/99 J Thomson 6/31 Mosman 1971/72 6/31				
6/35 Sydney 1965/66 6/58 Western Suburbs 1965/66 6/54 Balmain 1966/67 6/39 University of NSW 1980/81 1982/83 6/43 Waverley 1982/83 6/44 North Sydney 1956/57 6/73 Waverley 1958/59 6/73 Waverley 1958/59 6/73 Western Suburbs 1958/59 6/73 Western Suburbs 1958/59 6/73 Western Suburbs 1988/87 6/74 Penrith 1987/88 Western Suburbs 1981/92 6/75 Sutherland 1998/99 6/75 Sutherland 1998/99 6/75 Sutherland 1973/74 6/31 Mosman 1971/72 6/31 Mosman 1973/74 6/35 University of NSW 1975/76 6/41 Northern Districts 1983/84 6/89 Cumberland 1969/70 6/65 St George 1971/72 6/31 University of NSW 1975/76 6/31 University of NSW 1975/76 6/31 University of NSW 1974/75 6/31 University of NSW 1983/84 6/22 Sutherland 1981/82 6/28 Sutherland 1981/82 6/29 Mosman 1983/84 6/39 Mo	R Hrn/			
February February	D OITY			
February February				
Intermediate (a) 6/46 (b) Mosman (b) 1980/81 (b) Intermediate (b) 6/39 (b) University of NSW (b) 1980/81 (b) Intermediate (b) 6/52 (b) Randwick (b) 1980/81 (b) Intermediate (b) 6/28 (b) Manly (b) 1982/83 (b) Intermediate (b) 6/43 (b) Waverley (b) 1982/83 (b) Intermediate (b) 6/44 (b) Waverley (b) 1956/59 (b) Intermediate (b) 6/49 (b) Waverley (b) 1958/59 (b) Intermediate (b) 6/49 (b) Waverley (b) 1958/59 (b) Intermediate (b) 6/48 (b) North Sydney (b) 1958/59 (b) Intermediate (b) 6/48 (b) North Sydney (b) 1958/68 (b) Intermediate (b) 6/33 (b) Western Suburbs (b) 1981/82 (b) Intermediate (b) 6/44 (b) Western Suburbs (b) 1971/72 (b) Intermediate (b) 6/75 (b) Mosman (b) 1971/72 (b) Intermediate (b) 6/31 (b) North Sydney (b) 1975/76 (b) Intermediate (b) 6/41 (b) Nor				
T McDonald 6/39 University of NSW 1980/81 6/52 Randwick 1980/81 6/28 Manly 1980/81 6/27 St George 1982/83 6/43 Waverley 1982/83 6/44 North Sydney 1956/57 6/28 Waverley 1957/58 W Britton 6/49 Waverley 1958/59 6/73 Western Suburbs 1958/59 6/33 Mosman 1958/59 6/33 Mosman 1958/59 6/48 North Sydney 1986/87 6/77 Penrith 1987/88 W Holdsworth 6/33 Western Suburbs 1991/92 6/75 Sutherland 1998/99 J Thomson 6/44 Western Suburbs 1968/69 J Thomson 6/75 Mosman 1971/72 L Pascoe 6/31 Mosman 1973/74 L Pascoe 6/31 North Sydney 1975/76 L Pascoe 6/31 Nor				
T McDonald 6/52 Randwick 1980/81 6/28 Manly 1980/81 6/27 St George 1982/83 6/43 Waverley 1982/83 6/44 North Sydney 1956/57 6/28 Waverley 1957/58 W Britton 6/49 Waverley 1958/59 6/73 Western Suburbs 1958/59 6/33 Mosman 1959/50 6/48 North Sydney 1986/87 6/77 Penrith 1987/88 W Holdsworth 6/33 Western Suburbs 1991/92 6/75 Sutherland 1991/92 4/75 Mosman 1971/72 6/75 Mosman 1971/72 1 Forman 1971/72 196/99 1 Forman 1971/72 1971/72 1 Forman 1971/72 1971/72 1 Pascoe 6/31 North Sydney 1975/76 1 Forman 1972/73 1983/84 1 Forman 1983/84				
Microal Micr				
66/27 St George 1982/83 66/43 Waverley 1982/83 66/44 North Sydney 1956/57 66/28 Waverley 1957/58 Warrely 1958/59 66/49 Waverley 1958/59 66/33 Western Suburbs 1958/69 66/33 Mosman 1959/60 66/33 Mosman 1959/60 66/34 Western Suburbs 1987/88 W Holdsworth 66/33 Western Suburbs 1991/92 66/34 Western Suburbs 1881/92 66/34 Western Suburbs 1988/99 66/75 Sutherland 1998/99 66/75 Mosman 1971/72 66/31 Mosman 1971/72 66/31 Mosman 1973/74 66/31 Mosman 1973/74 66/31 Mosman 1973/74 66/31 North Sydney 1975/76 66/31 North Sydney 1975/76 66/41 North Sydney 1975/76 66/41 Northern Districts 1983/84 66/89 Cumberland 1969/70 7 Radanovic 66/55 St George 1971/72 66/65 St George 1971/72 66/66 Petersham Marrickville 1981/82 66/22 Sutherland 1981/82 66/48 Sutherland 1982/83 66/48 Sutherland 1982/83 66/59 Mosman 1933/84 66/50 Mosman 1933/84 66/50	T McDonald			
First Firs				
Boundary				
W Britton 6/28 Waverley 1957/58 W Britton 6/49 Waverley 1958/59 6/73 Western Suburbs 1958/59 6/33 Mosman 1959/60 M Mosman 1959/60 6/48 North Sydney 1986/87 6/77 Penrith 1987/88 W Holdsworth 6/33 Western Suburbs 1991/92 6/34 Western Suburbs 1998/99 6/34 Western Suburbs 1968/69 6/75 Mosman 1971/72 6/31 Mosman 1971/72 6/31 Mosman 1973/74 6/66 Penrith 1973/74 6/67 Manly 1972/73 Amany 1972/73 1972/73 Many 1972/73 Many 1972/73 Mosman 1983/84 L Pascoe Cumberland 1969/70 R Radanovic 6/55 University of NSW 1974/75 G/65 St George			-	
W Britton 6/49 Waverley 1958/59 6/73 Western Suburbs 1958/59 6/33 Mosman 1959/60 W Holdsworth 6/48 North Sydney 1986/87 6/77 Penrith 1987/88 W Holdsworth 6/33 Western Suburbs 1991/92 6/34 Western Suburbs 1998/99 6/75 Sutherland 1998/99 6/75 Mosman 1971/72 6/31 Mosman 1971/72 6/31 Mosman 1973/74 L Pascoe 6/31 Morth Sydney 1975/76 L Pascoe 6/31 North Sydney 1975/76 L Pascoe 6/65 University of NSW 1975/76 L Pascoe 6/69 Cumberland 1969/70 T Radanovic 6/69 St George 1971/72 G/65 St George 1971/72 G/31 University of NSW 1974/75 B MCKirdy 6/50 Petersham Marrickville 1981/82 <td></td> <td>6/44</td> <td></td> <td>1956/57</td>		6/44		1956/57
6/73 Western Suburbs 1958/59 6/33 Mosman 1959/60 6/48 North Sydney 1986/87 6/77 Penrith 1987/88 W Holdsworth 6/33 Western Suburbs 1991/92 6/34 Western Suburbs 1881/92 6/75 Sutherland 1998/99 6/44 Western Suburbs 1968/69 6/75 Mosman 1971/72 6/31 Mosman 1973/74 6/66 Penrith 1973/74 6/31 Mosman 1972/73 6/37 Manly 1972/73 6/31 North Sydney 1975/76 6/31 North Sydney 1975/76 6/55 University of NSW 1975/76 6/41 Northern Districts 1983/84 6/89 Cumberland 1969/70 7 Randanovic 6/65 St George 1971/72 6/31 University of NSW 1974/75 6/31 University of NSW 1974/75 6/31 University of NSW 1974/75 6/65 St George 1971/72 6/31 University of NSW 1974/75 6/31 University of NSW 1974/75 8 McKirdy 6/48 Sutherland 1981/82 8 McKirdy 6/48 Sutherland 1982/83 6/59 Mosman 1983/84 6/50 Mosman 1983/84 6/51 Mostern Suburbs 1952/53 8 Miller 6/45 Western Suburbs 1952/53		6/28	Waverley	1957/58
Boldsworth 6/33 Mosman 1959/60 W Holdsworth 6/48 North Sydney 1986/87 BW Holdsworth 6/77 Penrith 1987/88 W Holdsworth 6/33 Western Suburbs 1991/92 6/34 Western Suburbs 1881/92 6/75 Sutherland 1998/99 6/75 Mosman 1971/72 6/31 Mosman 1971/72 6/31 Mosman 1973/74 6/37 Manly 1972/73 6/31 North Sydney 1975/76 6/31 North Sydney 1975/76 6/41 Northern Districts 1983/84 7 Radanovic 6/89 Cumberland 1969/70 8 McKirdy 6/65 St George 1971/72 6/65 St George 1971/72 6/31 University of NSW 1974/75 6/65 St George 1971/72 6/31 University of NSW 1974/75 6/65 St George 19	W Britton	6/49	Waverley	1958/59
By Holdsworth 6/48 (6/77) North Sydney 1986/87 (1987/88) W Holdsworth 6/33 Western Suburbs 1991/92 6/34 Western Suburbs 1881/92 6/75 Sutherland 1998/99 6/44 Western Suburbs 1968/69 6/75 Mosman 1971/72 6/31 Mosman 1973/74 6/66 Penrith 1973/74 6/66 Penrith 1973/74 6/37 Manly 1972/73 6/31 North Sydney 1975/76 6/55 University of NSW 1975/76 6/41 Northern Districts 1983/84 7 Randwick 1969/70 8 St George 1971/72 6/65 St George 1971/72 6/31 University of NSW 1974/75 8 Mosman 1981/82 9 St George 1971/72 6/31 University of NSW 1974/75 9 Petersham Marrickville <t< td=""><td></td><td>6/73</td><td>Western Suburbs</td><td>1958/59</td></t<>		6/73	Western Suburbs	1958/59
W Holdsworth 6/77 Penrith 1987/88 W Holdsworth 6/33 Western Suburbs 1991/92 6/34 Western Suburbs 1881/92 6/75 Sutherland 1998/99 6/44 Western Suburbs 1968/69 6/95 Mosman 1971/72 6/31 Mosman 1973/74 6/66 Penrith 1973/74 6/66 Penrith 1973/74 6/37 Manly 1972/73 6/31 North Sydney 1975/76 6/35 University of NSW 1975/76 6/41 Northern Districts 1983/84 7 Randwick 1969/70 8 G/89 Cumberland 1969/70 9 February 1974/75 10 Petersham Marrickville 1981/82 10 Petersham Marrickville 1981/82 10 Petersham Marrickville 1981/82 10 Petersham Marrickville 1981/82 10 Mosm		6/33	Mosman	1959/60
W Holdsworth 6/33 Western Suburbs 1991/92 6/34 Western Suburbs 1881/92 6/75 Sutherland 1998/99 6/44 Western Suburbs 1968/69 6/75 Mosman 1971/72 6/31 Mosman 1973/74 6/66 Penrith 1973/74 6/37 Manly 1972/73 6/31 North Sydney 1975/76 6/55 University of NSW 1975/76 6/41 Northern Districts 1983/84 6/89 Cumberland 1969/70 6/65 St George 1971/72 6/31 University of NSW 1974/75 6/31 University of NSW 1974/75 6/31 University of NSW 1974/75 6/32 Sutherland 1981/82 B McKirdy 6/50 Petersham Marrickville 1981/82 6/59 Mosman 1983/84 6/59 Mosman 1983/84 6/94 North Sydney		6/48	North Sydney	1986/87
Barrian		6/77	Penrith	1987/88
Both Residue (a) 60/75 Sutherland 1998/99 A Mosman 1968/69 1968/69 B Mosman 1971/72 1973/74 B Mosman 1973/74 1972/73 B Mosman 1972/73 1975/76 B Mosman 1975/76 1975/76 B Mosman 196/55 University of NSW 1975/76 B Mosman 1969/70 1969/70 B Mosman 1971/72 1969/70 B Mosman 1971/72 1971/72 B Mosman 1981/82 1971/75 B Mosman 1981/82 1981/82 B Mosman 1981/82 1981/82 B Mosman 1983/84 1983/84 B Mosman 1983/84 1983/84 B Mosman 1983/84 1983/84 B Mosman 1983/84 1983	W Holdsworth	6/33	Western Suburbs	1991/92
J Thomson 6/44 Western Suburbs 1968/69 6/75 Mosman 1971/72 6/31 Mosman 1973/74 6/66 Penrith 1973/74 A Manly 1972/73 6/31 North Sydney 1975/76 6/55 University of NSW 1975/76 6/41 Northern Districts 1983/84 6/89 Cumberland 1969/70 6/107 Randwick 1969/70 6/31 University of NSW 1974/75 6/65 St George 1971/72 6/31 University of NSW 1974/75 B McKirdy 6/50 Petersham Marrickville 1981/82 B McKirdy 6/48 Sutherland 1982/83 B McKirdy 6/59 Mosman 1983/84 B McKirdy 6/94 North Sydney 1951/52		6/34	Western Suburbs	1881/92
J Thomson 6/75 Mosman 1971/72 6/31 Mosman 1973/74 6/66 Penrith 1973/74 A Penrith 1972/73 A Manly 1972/73 A Manly 1975/76 A Manly 1975/76 A Manly 1975/76 A Manly 1975/76 B Moliter 6/41 Northern Districts 1983/84 A Penrith 1969/70 1969/70 A Randwick 1969/70 1971/72 A Penrith 1981/82 1971/72 A Mosman 1981/82 1981/82 B McKirdy 6/50 Petersham Marrickville 1981/82 B Mosman 1982/83 1982/83 B Mosman 1983/84 1983/84 B Mosman 1983/84 B Mosman 1983/84 B Mosman 1983/84		6/75	Sutherland	1998/99
B McKirdy B McSman 1973/74 1973/74 1973/74 1973/74 1973/74 1973/74 1973/74 1973/74 1973/74 1973/74 1973/74 1973/74 1973/74 1973/74 1973/74 1973/74 1973/75 1975/76 1		6/44	Western Suburbs	1968/69
B McKirdy 6/31 Mosman 19/3/74 6/66 Penrith 1973/74 6/66 Penrith 1973/74 6/37 Manly 1972/73 6/31 North Sydney 1975/76 6/55 University of NSW 1975/76 6/41 Northern Districts 1983/84 6/89 Cumberland 1969/70 6/107 Randwick 1969/70 6/65 St George 1971/72 6/31 University of NSW 1974/75 6/31 University of NSW 1974/75 6/50 Petersham Marrickville 1981/82 8 McKirdy 6/48 Sutherland 1982/83 6/59 Mosman 1983/84 E Miller 6/94 North Sydney 1951/52 E Miller 6/45 Western Suburbs 1952/53		6/75	Mosman	1971/72
L Pascoe 6/37 Manly 1972/73 6/31 North Sydney 1975/76 6/55 University of NSW 1975/76 6/41 Northern Districts 1983/84 A Manly 1975/76 6/41 Northern Districts 1983/84 Cumberland 1969/70 Randwick 1969/70 Randwick 1969/70 Randwick 1971/72 6/31 University of NSW 1974/75 Mestern Subherland 1981/82 B McKirdy 6/50 Petersham Marrickville 1981/82 B McKirdy 6/22 Sutherland 1982/83 B McKirdy 6/48 Sutherland 1983/84 B McKirdy 6/59 Mosman 1983/84 B Miller 6/94 North Sydney 1951/52 B Miller 6/45 Western Suburbs 1952/53	J Thomson	6/31	Mosman	1973/74
L Pascoe 6/37 Manly 1972/73 6/31 North Sydney 1975/76 6/55 University of NSW 1975/76 6/41 Northern Districts 1983/84 A Manly 1975/76 6/41 Northern Districts 1983/84 Cumberland 1969/70 Randwick 1969/70 Randwick 1969/70 Randwick 1971/72 6/31 University of NSW 1974/75 Mestern Subherland 1981/82 B McKirdy 6/50 Petersham Marrickville 1981/82 B McKirdy 6/22 Sutherland 1982/83 B McKirdy 6/48 Sutherland 1983/84 B McKirdy 6/59 Mosman 1983/84 B Miller 6/94 North Sydney 1951/52 B Miller 6/45 Western Suburbs 1952/53		6/66	Penrith	1973/74
L Pascoe 6/31 North Sydney 1975/76 6/55 University of NSW 1975/76 6/41 Northern Districts 1983/84 T Radanovic 6/89 Cumberland 1969/70 6/107 Randwick 1969/70 6/65 St George 1971/72 6/31 University of NSW 1974/75 6/50 Petersham Marrickville 1981/82 6/22 Sutherland 1981/82 6/48 Sutherland 1982/83 6/59 Mosman 1983/84 E Miller 6/94 North Sydney 1951/52 E Miller 6/45 Western Suburbs 1952/53				
Pascoe				
B McKirdy 6/41 Northern Districts 1983/84 B McKirdy 6/89 Cumberland 1969/70 B McKirdy 6/107 Randwick 1969/70 B McKirdy 6/65 St George 1971/72 B McKirdy 6/50 Petersham Marrickville 1981/82 B McKirdy 6/22 Sutherland 1981/82 B McKirdy 6/48 Sutherland 1982/83 B McKirdy 6/59 Mosman 1983/84 B McKirdy 6/94 North Sydney 1951/52 B Miller 6/45 Western Suburbs 1952/53	L Pascoe			1975/76
T Radanovic 6/89 Cumberland 1969/70 6/107 Randwick 1969/70 6/65 St George 1971/72 6/31 University of NSW 1974/75 6/50 Petersham Marrickville 1981/82 6/22 Sutherland 1981/82 6/48 Sutherland 1982/83 6/59 Mosman 1983/84 6/94 North Sydney 1951/52 E Miller 6/45 Western Suburbs 1952/53			-	
T Radanovic 6/107 Randwick 1969/70 6/65 St George 1971/72 6/31 University of NSW 1974/75 6/50 Petersham Marrickville 1981/82 6/22 Sutherland 1981/82 6/48 Sutherland 1982/83 6/59 Mosman 1983/84 6/94 North Sydney 1951/52 E Miller 6/45 Western Suburbs 1952/53				
B McKirdy 6/65 St George 1971/72 6/31 University of NSW 1974/75 6/50 Petersham Marrickville 1981/82 6/22 Sutherland 1981/82 6/48 Sutherland 1982/83 6/59 Mosman 1983/84 6/94 North Sydney 1951/52 E Miller 6/45 Western Suburbs 1952/53				
6/31 University of NSW 1974/75 6/50 Petersham Marrickville 1981/82 6/22 Sutherland 1981/82 6/48 Sutherland 1982/83 6/59 Mosman 1983/84 6/94 North Sydney 1951/52 E Miller 6/45 Western Suburbs 1952/53	T Radanovic			
B McKirdy 6/50 Petersham Marrickville 1981/82 6/22 Sutherland 1981/82 6/48 Sutherland 1982/83 6/59 Mosman 1983/84 6/94 North Sydney 1951/52 E Miller 6/45 Western Suburbs 1952/53				
B McKirdy 6/22 Sutherland 1981/82 6/48 Sutherland 1982/83 6/59 Mosman 1983/84 6/94 North Sydney 1951/52 E Miller 6/45 Western Suburbs 1952/53			-	
B McKirdy 6/48 Sutherland 1982/83 6/59 Mosman 1983/84 6/94 North Sydney 1951/52 E Miller 6/45 Western Suburbs 1952/53				
6/48 Sutherland 1982/83 6/59 Mosman 1983/84 6/94 North Sydney 1951/52 E Miller 6/45 Western Suburbs 1952/53	B McKirdv			
6/94 North Sydney 1951/52 E Miller 6/45 Western Suburbs 1952/53	,	6/48	Sutherland	1982/83
E Miller 6/45 Western Suburbs 1952/53		6/59	Mosman	1983/84
E Miller 6/45 Western Suburbs 1952/53		6/94	North Sydney	1951/52
	E Miller	6/45		1952/53
6/84 Gordon 1953/54		6/84	Gordon	1953/54

PLAYERS WHO HAVE TAKEN 6 WICKETS IN 1ST GRADE

NAME	SCORE	OPPONENT	SEASON
	6/56	Northern Districts	1988/89
P Talbot	6/58	Penrith	1988/89
	6/45	Fairfield	1990/91
	6/21	St George	2007/08
A Bird	6/75	University of Sydney	2002/03
	6/65	Northern District	2009/10
	6/35	Balmain	1997/98
S Thompson	6/104	Mosman	1998/99
	6/26	Hawkesbury	2003/04
V II II (O)	6/27	Randwick	1962/63
K Hall (Snr)	6/32	Paddington	1963/64
	6/36	North Sydney	1963/64
N Morrissey	6/37	Paddington	1963/64
	6/47	Northern Districts	1967/68
l King	6/72	Cumberland	1967/68
0.8111	6/79	Penrith	1978/79
G Pitty	6/92	Petersham	1984/85
	6/75	North Sydney	1990/91
K Hall (Emu)	6/31	Parramatta	1992/93
	6/49	Balmain	1995/96
N Bracken	6/14	Western Suburbs	1998/99
	6/34	North Sydney	2001/02
M Betsey	6/31	North Sydney	2001/02
	6/48	Campbelltown	2002/03
H Dannaoui	6/33	Hawkesbury	2002/03
	6/29	Campbelltown	2011/12
J Burke	6/74	Northern District	2011/12
MADI	6/9	Sydney University	2013/14
M Phelps	6/41	Mosman	2011/12
	6/65	University of NSW	2014/15
N McAndrew	6/17	Eastern Suburbs	2015/16
D Bull	6/21	Western Suburbs	1992/93
D Cathro	6/25	Glebe	1963/64
K Ferguson	6/37	Balmain	1965/66
B Thebridge	6/39	Mosman	1971/72
K McDonald	6/41	Cumberland	1974/75
J Bird	6/44	St George	2009/10
R Lamaro	6/46	Sutherland	1976/77
G Smith	6/53	University of NSW	2002/03
S Waugh	6/53	Sydney	1984/85
B Lewis	6/57	Balmain	1964/65
W Pickles	6/58	Cumberland	1960/61
C Sinclair	6/61	Waverley	1984/85
T Sullivan	6/61	Hawkesbury	1985/86
M Waugh	6/63	Balmain	1985/86
J Hayward	6/65	St George	2014/15
C Hogan	6/71	Sydney	1981/82
R Le Fevre	6/89	North Sydney	1965/66
B Taylor	6/73	Parramatta	2018/19

LEADING ALL-ROUNDERS IN 1ST GRADE

	RUNS	WICKETS
S Thompson	6811	492
B Urry	6089	372
T McDonald	4739	194
A Bird	4144	408
J Burke	4127	318

MOST DISMISSALS BY A WICKETKEEPER IN 1ST GRADE

PLAYER	CATCHES	STUMPINGS	TOTAL DISMISSALS
J Allsopp	395	38	433
L Andrews	263	33	295
I Gorman	152	46	198
S Deitz	115	35	150
T Davies	113	30	143
S Pope	81	41	122
S Duff	98	18	116

WICKETKEEPER DISMISSALS IN ALL GRADES 2020/21

PLAYER	CATCHES	STUMPINGS	TOTAL DISMISSALS
M Simpson	40	4	44
C Middleton	23	1	24
R Patel	14	5	19
T Low	16	0	16

WINNERS OF FINALS MATCH MEDALS

2015/16 Jarrad Burke

Benaud Medal 1st Grade		Shane Lee Medal Poidevin-Gray Shield		Kevin Cunningham Medal A.W. Green Shield		
			sa, ss.a			
1993/94	Steve Small	2003/04	Aaron Bird	1998/99	Brad Roworth	
1994/95	Scott Grant	2008/09	Anthony Sams	1999/00	Peter Dugmore	
1999/00	Matthew Betsey	2013/14	Ethan Leten	2002/03	Simon Keen	
2006/07	Brett Van Deinsen			2003/04	Ryan Beaven	
2013/14	Mitchell Phelps	Kingsgro	ve Sports	2009/10	Evan Goodrick	
		T20 Cup	Medal	2010/11	Damien Mortimer	
Michael E	Bevan Medal	2020/21	Daniel Solway	2013/14	Alexander Schipp	
1st Grade	e Limited Overs			2014/15	Creedence King	
2006/07 Corey Richards						
2014/15	Philip Wells					

CLUB RECORDS

Qualifications: Batting - 7 Innings and 250 Runs, Bowling - 15 Wickets

HIGHEST BATTING AVERAGE BY GRADE

First Grade	P Wells	101.80	2014/15
Second Grade	M Grant	95.00	2001/02
Third Grade	J Bourne	67.50	2003/04
Fourth Grade	H Kelly	94.00	1954/55
Fifth Grade	P Amson	91.50	1977/78
A W Green Shield	M Hopkins	111.00	2005/06
Poidevin Gray Shield	R Bower	183.50	1980/81
C. Shires	I Madden	31.60	1965/66

HIGHEST BATTING AGGREGATE BY GRADE

First Grade	P Wells	1527	2014/15
Second Grade	G Spotswood	876	1986/87
Third Grade	G Spotswood	717	1997/98
Fourth Grade	C Gane	802	2003/04
Fifth Grade	A Kouventaris	632	2017/18
A W Green Shield	C Ridley	668	2003/04
Poidevin Gray Shield	R Bower	367	1980/81
C. Shires	R Clarke	350	1965/66

HIGHEST INDIVIDUAL SCORE BY GRADE

First Grade	S Pope	275	1993/94
Second Grade	G Baldwin	205no	1997/98
Third Grade	M Morley	203no	2012/13
Fourth Grade	Ben Thorpe	170	1995/96
Fifth Grade	J Hilder	209	2010/11
A W Green Shield	V Williams	211no	1993/94
Poidevin Gray Shield	S Smith	201no	1981/82
C. Shires	J Chippendale	148	1968/69

BEST BOWLING AVERAGE BY GRADE

First Grade	P Talbot	8.38	1987/88
Second Grade	R Ingham	7.10	1961/62
Third Grade	W Britton	4.60	1955/56
Fourth Grade	J Bull	6.25	1968/69
Fifth Grade	K Everson	7.10	1977/78
A W Green Shield	P Graham	5.00	1971/72
Poidevin Gray Shield	D Stanley	5.00	1953/54
C. Shires	R Waddington	6.67	1966/67

MOST WICKETS BY GRADE

First Grade	A Bird	68	2003/04
Second Grade	P Talbot	55	1984/85
Third Grade	A Taylor	73	1957/58
Fourth Grade	H Bunton	77	1961/62
Fifth Grade	P Moy	50	2002/03
A W Green Shield	G Sargent	35	1982/83
Poidevin Gray Shield	G Pitty	30	1975/76
C. Shires	R Waddington	59	1966/67

CLUB STATISTICS 2010/11-2020/21

Team Batting / Bowling Averages prior to 2010-11 can be found at www.bankstowncricket.com

MOST DISMISSALS BY WICKETKEEPER BY GRADE

			Catches	Stumpings	
F	First Grade	S Pope	29	18	1994/95
9	Second Grade	S Jamieson	36	10	2003/04
1	Third Grade	I Gorman	28	13	1966/67
F	Fourth Grade	L Andrews	27	11	1969/70
F	Fifth Grade	A Cooper	23	10	1986/87
A	A W Green Shield	J Morrice	16	11	1965/66
F	Poidevin Gray Shield	S Pope	12	8	1990/91

BEST WICKETKEEPING PERFORMANCE 2010/11-2020/21

			Catches	Stumpings
2010/11	M Morley	Fifth Grade	21	9
2011/12	J Allsopp	First Grade	13	2
2012/13	J Allsopp	First Grade	25	1
2013/14	J Allsopp	First Grade	44	1
2014/15	M Stretton	First Grade	39	2
2015/16	M Stretton	First Grade	22	6
0010/17	M Stretton	First Grade	28	5
2016/17	M Simpson	Second Grade	30	3
2017/18	M Stretton	First Grade	32	5
2018/19	C Middleton	Second Grade	38	2
2019/20	M Simpson	First and Second Grade	35	5
2020/21	M Simpson	First Grade and Poidevin Gray	40	4



BankstownSports 8 Greenfield Parade, Bankstown | ■ ② | 9722 9888

CLUB STATISTICS 2010/11-2020/21

Team Batting / Bowling Averages prior to 2010/11 can be found at www.bankstowncricket.com

1ST GRADE

	BEST BATTING AV	VERAGE	MOST RUNS IN SEA	ASON	BEST BOWLING AVE	RAGE	MOST WICKETS IN S	EASON
2010/11	S Keen	38.88	S Keen	622	J Burke	18.41	J Burke	37
2011/12	C Small	29.50	N Carruthers	488	J Burke	13.39	J Burke	44
2012/13	P Wells	56.50	P Wells	791	D Tuffey	8.58	J Burke	30
2013/14	J Burke	39.88	J Burke	638	M Phelps	18.97	M Phelps	37
2014/15	P Wells	101.80	P Wells	1527	J Burke	17.98	J Burke	58
2015/16	P Wells	66.10	P Wells	1388	N McAndrew	17.79	J Burke	50
2016/17	M Brown	46.52	M Brown	977	J Burke	17.08	J Burke	52
2017/18	D Solway	79.25	D Solway	1268	N McAndrew	24.75	N McAndrew	28
2018/19	M Brown	51.80	D Solway	841	B Taylor	19.93	B Taylor	56
2019/20	M Brown	50.33	N Carruthers	969	L Marshall	13.10	B Taylor	38
2020/21	J Cormack	43.35	N Carruthers	820	N McAndrew	17.05	B Taylor	49

1ST GRADE HIGHEST PARTNERSHIPS

WKT	SCORE	OPPOSITION	BATSMAN 1	SCORE	BATSMAN 2	SCORE	YEAR
1	246	Paddington	G Thomas	151	A Kelly	85	1962/63
2	336	St George	D Solway	177	P Wells	150	2014/15
3	314 u/f	Western Districts	S Smith	181	S Small	123	1987/88
4	205	Sydney	P Wells	103	J Cormack	126	2015/16
5	189	Northern District	N McAndrew	109	B Taylor	90	2019/20
6	164	North Sydney	S Small	80	S Grant	80	1994/95
7	213	Northern District	A Bird	116	C Small	112	2011/12
8	147	Penrith	M Betsey	83	G Smith	83	2003/04
9	118	Parramatta	W Holdsworth	71	K Hall	44	1993/94
10	155 u/f	North Sydney	P Wells	121no	M Phelps	80no	2013/14

2ND GRADE

	BEST BATTING AVERAGE		MOST RUNS IN SEASON		BEST BOWLING AVER	AGE	MOST WICKETS IN SEASO	N
2010/11	L Reece	33.92	L Reece	407	M Phelps	23.00	M Phelps	33
2011/12	J Cormack	41.86	A O'Brien	356	A Jamieson	16.92	A Jamieson	38
2012/13	A Paddison	50.60	D Magee	438	D Harding	10.53	A Jamieson	37
2013/14	M Challita	37.80	M Challita	378	A Jamieson	17.95	A Jamieson	40
2014/15	M Farag	53.71	L Reece	646	A Paddison	13.00	A Jamieson	36
2015/16	D Hayes	34.87	D Hayes	523	A Jamieson	20.19	A Jamieson	31
2016/17	M Simpson	37.13	M Simpson	557	T Garg	23.11	T Garg / M Smith	18
2017/18	C Ridley	51.75	J Brockley	541	T Garg	21.73	T Garg	22
2018/19	B Le Bas	42.22	M Hinds	445	B Simpson	15.13	B Simpson	30
2019/20	D Nicotra	35.00	M Hinds	413	T Clark	8.85	T Clark	33
2020/21	N Wijewardne	65.80	M Singh	507	M Bursa	22.27	T Clark	21

2ND GRADE HIGHEST PARTNERSHIPS

WKT	SCORE	OPPOSITION	BATSMAN 1	SCORE	BATSMAN 2	SCORE	YEAR
1	338	North Sydney	G Baldwin	168no	A Smith	147	1997/98
2	274	Western Suburbs	J Bourne	179	G Scuglia	87no	2002/03
3	202	Randwick-Petersham	C Parkinson	103	A O'Brien	80no	2001/02
4	186	Manly	B Smith	95	DJ Waugh	91	1993/94
5	188	Parramatta	M Parkins	116	DJ Waugh	68	1992/93
6	236	North Sydney	S Cusick	129	V Williams	96	1994/95
7	202	Manly	G Spotswood	138	D Freedman	63	1986/87
8	229	Sydney Uni	D Magee	162no	G Trevena	59no	1996/97
9	99	Manly	S Wise	24	A Smith	72no	2002/03
10	110	Mosman	M Grant	64no	S Burt	65	2006/07

3RD GRADE

	BEST BATTING AVE	RAGE	MOST RUNS IN SEASO	N	BEST BOWLING AV	/ERAGE	MOST WICKETS IN SEASON	
2010/11	A O'Brien	39.00	A O'Brien	468	D Bull	11.96	D Bull	27
2011/12	M Baker	35.92	M Baker	431	S Powell	14.59	D Bull	21
2012/13	M Morley	64.00	M Morley	640	M Kelly	16.94	M Kelly	32
2013/14	M Baker	36.80	M Baker	368	D Lozinski	14.89	M Kelly	21
2014/15	D Hayes	60.00	D Harding	323	M Smith	19.57	C Stefanish	22
2015/16	A O'Brien	37.46	A O'Brien	487	C Stefanish	14.69	T Garg	20
2016/17	J Bilimoria	66.80	J Bilimoria	334	A Schipp	20.26	A Schipp	23
2017/18	I Ridley	44.31	I Ridley	576	D Slane	12.71	A Schipp / D Heward	24
2018/19	D Hayes	44.60	D Hayes	446	C Stefanish	12.21	A Schipp	23
2019/20	J Feslch	45.38	J Felsch	363	K Layton	14.44	K Layton	18
2020/21	A Melnyk	63.00	A Meknyk	252	B Ali	10.88	B Ali	25

3RD GRADE HIGHEST PARTNERSHIPS

WKT	SCORE	OPPOSITION	BATSMAN 1	SCORE	BATSMAN 2	SCORE	YEAR
1	187	Sutherland	G Crowfoot	101	MJ Stephenson	65	1977/78
2	241	Campbelltown	M Baker	181	M Morley	92	2011/12
3	218	Campbelltown	M Clifton	98no	M Morley	154	2012/13
4	235	Blacktown	A O'Brien	138no	D Moy	115	2004/05
5	201	Penrith	M Waugh	103	MC Stephenson	98	1980/81
6	176	St George	G Roden	116	K Roberts	86no	2000/01
7	104	Sutherland	J Bilimoria	118no	S Melham	37	2016/17
8	149	Hawkesbury	M Grant	67	S Wise	71no	2002/03
9	100	Randwick Petersham	A Matsoukis	na	L James	na	2003/04
10	68	Western Suburbs	R Monaghan	37	D Stocks	28	1982/83

AW GREEN SHIELD

	BEST BATTING AVERAGE		MOST RUNS IN SEASON		BEST BOWLING AVERAGE		MOST WICKETS IN SEAS	ON
2010/11	D Mortimer	43.86	D Solway	337	D Mortimer	9.41	D Mortimer	17
2011/12	D Loy	43.20	D Loy	216	D Loy	15.56	D Loy	9
2012/13	Brendan Smith	46.17	Brendan Smith	277	M Lozinski	8.00	M Lozinski	17
2013/14	Brendan Smith	47.43	B Le Bas	343	D Lozinski	6.53	D Lozinski	19
2014/15	L Hawksworth	36.86	L Hawksworth	258	D Heward	7.67	D Heward	21
2015/16	T Sowden	42.40	T Sowden	212	T Sowden	10.20	T Sowden	15
2016/17	Z Ahmed	33.00	Z Ahmed	198	J Eljed	13.44	N Setter	11
2017/18	Z Ahmed	57.50	Z Ahmed	345	M Brockwell	17.45	M Brockwell	11
2018/19	M Weerasingham	50.50	B Handunneththi	117	B Pearson	22.15	B Pearson	11
2019/20	A Raina	43.38	A Raina	347	l Raza	16.67	l Raza	15
2020/21	L Malcolm	40.33	A Raina	189	M Weerasingham	13.40	M Weerasingham	10

POIDEVIN-GRAY SHIELD

	BEST BATTING AVE	RAGE	MOST RUNS IN SEAS	ON	BEST BOWLING AVE	RAGE	MOST WICKETS IN SEASON	
2010/11	J Cormack	25.00	T Burns	129	D Bush	14.46	D Bush	13
2011/12	D Solway	58.67	T Burns	287	L Condron	15.40	D Bush	9
2012/13	Ben Smith	41.57	Ben Smith	291	N McAndrew	17.57	M Phelps	11
2013/14	D Solway	53.14	D Solway	372	R Williams	15.24	R Williams	17
							N McAndrew	17
2014/15	A Paddison	52.50	A Paddison	209	A Schipp	9.27	A Schipp	11
2015/16	D Solway	75.75	D Solway	303	R Williams	14.50	T Garg	15
2016/17	T Sowden	56.00	T Sowden	280	L Docherty	21.00	L Docherty	8
2017/18	B Smith	26.67	B Smith	240	D Heward	15.44	D Heward	9
2018/19	B Smith	45.33	P Dignam	302	B Taylor	12.00	N Wijewardene	15
2019/20	Z Ahmed	52.00	Z Ahmed	312	D Heward	13.50	D Heward	16
2020/21	E Debono	65.00	M Simpson	228	L Marshall	14.92	L Marshall / B Simpson	12

CLUB STATISTICS 2010/11-2020/21

Team Batting / Bowling Averages prior to 2010-11 can be found at www.bankstowncricket.com

4TH GRADE

	BEST BATTING AV	ERAGE	MOST RUNS IN SEASON		BEST BOWLING AVERA	\GE	MOST WICKETS IN SEA	SON
2009/10	M Grant	81.75	M Grant	327	D Nichols	15.35	D Nichols	20
2010/11	S Wise	29.45	S Wise	324	M Kelly	19.91	M Kelly	23
2011/12	M Grant	54.20	M Grant	270	G Robson	14.19	G Robson	26
2012/13	J Bourne	39.86	I Ridley	714	D Bull	15.50	L Condron	27
2013/14	D Hayes	51.67	J Hawkesworth	415	M Lozinski	26.63	M Lozinski	14
2014/15	A O'Brien	35.45	A O'Brien	390	T Garg	13.00	T Sowden	22
2015/16	K Grove	38.50	D Loy	370	D Heward	18.88	D Heward	25
2016/17	J Grove	39.33	J Grove	354	M Singh	20.80	R Ward	19
2017/18	C Cotter	44.13	C Cotter	353	C Stefanish	12.95	C Stefanish	39
2018/19	C Wilkinson	30.10	C Wilkinson	301	N Wijewardene	17.25	M Hossain	17
2019/20	D Khan	29.00	D Khan	290	B Pearson	7.93	A Melnyk	18
2020/21	A Raina	17.70	J Perera	187	B Polkinghorne	8.81	B Polkinghorne	21

4TH GRADE HIGHEST PARTNERSHIPS

WKT	SCORE	OPPOSITION	BATSMAN 1	SCORE	BATSMAN 2	SCORE	YEAR
1	211	Mosman	M Davis	118	MJ Stephenson	81	1981/82
2	169	Blacktown	K Butcher	67no	T Muir	104	2007/08
3	232	Gordon	C Dunn	115no	B Christensen	141	2006/07
4	156	Penrith	M Coton	569	P Dugmore	101	1999/2000
5	182	Balmain	V Williams	109	M Smith	50	1993/94
6	181	Manly	R Schultz	100	K Ferris	79	1993/94
7	126	Balmain	D Ward	59no	J Way	150no	1999/2000
8	165	North Sydney	B Christensen	110no	J Cormack	74no	2008/09
9	85	Manly s/f	L Tucker	50	A Sidie	33	1999/2000
10	154	Gordon	J Bilimoria	100no	R Williams	66no	2012/13

5TH GRADE

	BEST BATTING AVERAG	E	MOST RUNS IN SEASON		BEST BOWLING AVERAGE		MOST WICKETS IN SEAS	ON
2010/11	1 E Leten	44.78	E Leten	430	L Condron	13.94	T Sims	21
2011/12	2 P Yannopoulos	36.13	P Yannopoulos	289	J Bilimoria	14.71	S Khan	22
2012/13	3 D Hayes	50.88	D Hayes	407	D Lozinski	14.50	D Lozinski	24
2013/14	4 B Dickinson	35.71	G Spotswood	392	L Maloney	14.78	L Maloney	18
2014/15	5 H Probert	39.36	H Probert	315	L Maloney	19.20	L Maloney	25
2015/16	6 M Kelly	32.91	M Kelly	373	M Kelly	15.60	M Kelly	30
2016/17	7 M Kelly	41.33	M Kelly	496	M Kelly	14.92	M Kelly	26
2017/18	B H Brett	66.43	A Kouventaris	632	D Carr	14.65	A Kouventaris	36
2018/19	9 A Kouventaris	28.78	J Perera	267	N Hebeston	9.10	B Handunneththi	25
2019/20) J Perera	37.50	J Perera	300	L Hewitt	9.78	M Clissold	13
2020/21	1 S Shahid	48.66	S Shahid	328	H Singh	17.00	C Fitzjohn	18

5TH GRADE HIGHEST PARTNERSHIPS

WKT	SCORE	OPPOSITION	BATSMAN 1	SCORE	BATSMAN 2	SCORE	YEAR
1	223	Western Suburbs	E Leten	135	D Solway	101no	2010/11
2	188	Penrith	M Baker	69	B Christensen	153	2005/06
3	175	Parramatta	J Hilder	209	l Ridley	63	2010/11
4	248u/f	Fairfield	P Crossan	148	L Stevenson	100	1994/95
5	210	Randwick	A Dunn	107	D Angel	102	1984/85
6	149	Western Suburbs	H Probert	99no	M Simpson	52no	2014/15
7	152*	Fairfield-Liverpool	G Spotswood	120no	M Clifton	62no	2009/10
8	86	Petersham-Marrickville	F Theodore	54	P Raymond	30	1985/86
9	73	Western Suburbs	D Allsopp	53no	P Henry	16no	2012/13
10	78	Randwick	P Taylor	34no	A Klumpp	37	1996/97

BankstownSports



PREMIERSHIP POSITIONS

Year	Club	1st	2nd	3rd	4th	5th	PG	AWG	1st L/0	T20
1951/52	10	9	12	5	4					
1952/53	5	9	4	1	2					
1953/54	9	9	14	5	7		1			
1954/55	13	14	10	15	11					
1955/56	9	3	14	3	4					
1956/57	13	11	14	14	9					
1957/58	3	4	1	2	9					
1958/59	1	1	5	6	2					
1959/60	3	5	4	8	7					
1960/61	2	3	1	8	5		1			
1961/62	4	14	1	2	1					
1962/63	8	12	4	6	5			1		
1963/64	4	6	4	9	12					
1964/65	8	7	7	10	5			1		
1965/66	11	15	9	5	3			1		
1966/67	1	10	3	1	4					
1967/68	6	7	10	7	2					
1968/69	9	11	7	11	5					
1969/70	15	15	10	14	7	11		1		
1970/71	7	7	8	9	7	3				
1971/72	8	9	14	15	1	5				
1972/73	10	10	13	11	2	3				
1973/74	14	12	17	6	13	3				
1974/75	10	9	1	10	15	5				
1975/76	7	2	5	13	12	3				
1976/77	8	4	13	7	3	1				
1977/78	3	8	5	3	5	3				
1978/79	3	9	8	1	6	2				
1979/80	17	16	8	16	11	9				
1980/81	4	9	3	5	2	11				
1981/82	11	10	10	5	17	3				
1982/83	4	2	4	5	13	3		1		
1983/84	3	7	8	2	3	2				
1984/85	4	6	3	15	3	7				
. 00 ., 00		Ü	Ü	. 0	Ü					




Year	Club	1st	2nd	3rd	4th	5th	PG	AWG	1st L/0	T20
1985/86	6	13	6	5	12	2				
1986/87	9	13	4	7	15	9				
1987/88	1	1	3	3	7	4				
1988/89	4	4	9	6	3	11		1		
1989/90	9	13	8	1	17	8	1			
1990/91	17	8	15	19	9	16				
1991/92	12	10	14	7	10	6				
1992/93	16	11	11	19	15	7				
1993/94	2	1	9	7	5	13			5	
1994/95	2	1	6	2	3	6			3	
1995/96	2	2	2	9	7	14			1	
1996/97	3	2	6	14	13	12			2	
1997/98	3	1	4	10	9	17			1	
1998/99	5	2	9	9	14	12		1	5	
1999/00	4	1	8	17	5	10		1	5	
2000/01	7	12	11	5	16	9			11	
2001/02	3	7	3	8	17	12			3	
2002/03	11	13	10	6	19	3	10	1	9	
2003/04	1	3 MP	2	4	3	12	2 MP	1 MP	3 MP	
2004/05	5	8	7	12	12	12	8	2	6	
2005/06	15	9	13	12	13	15	8	20	7	
2006/07	13	1	8	14	19	19	16	6	1	
2007/08	2	8	2	8	9	2	6	9	7	
2008/09	5	3 MP	11	14	7	15	1	9	3 MP	
2009/10	6	8	4	7	11	9	6	1	12	3 MP
2010/11	6	4	16	2	8	5	14	1 MP	12	9
2011/12	13	14	14	14	11	11	9	13	17	15
2012/13	2	7	2	3 MP	4	9	13	11	14	12
2013/14	11	2	7	8	18	19	1	1 MP	8	9
2014/15	7	2	3	13	10	14	15	1	1 MP	3
2015/16	12	1 MP	19	12	14	18	5	3	1 MP	4
2016/17	14	2	17	16	13	20	11	17	4	2 (Thunder conf.)
2017/18	11	7	15	12	12	7	18	6	4	5 (Thunder conf.)
2018/19	7	8	4	14	16	11	3	19	4	4 (Thunder conf.)
2019/20	1	3	1 MP	3	8	12	1 (Thunder conf.)	4	7	1 (Thunder conf.)
2020/21	9	11	5	4	13	16	3 (Thunder conf.)	20	3	1



MEDIA COVERAGE

Bankstown District Cricket Club enjoys a great relationship with our local media - with content provided by Michael Stephenson (words) with David Clifton, Mike Simpson and Marty Klumpp (images). This page is just a sample of this season's coverage afforded our great sport and Bulldogs cricket by the Bankstown Torch.






































































































































































































































































































































BankstownSports

Members Get Benefits!

Enjoy express sign-in with your digital card

Exclusive App only offers

Member / Non Member pricing

Birthday Rewards

New Years Rewards



